UNITED STATES SECURITIES AND EXCHANGE COMMISSION Washington D. C. 20549

FORM 10-K

	T TO SECTION 13 OR	15(d) OF THE SECURITIES E	XCHANGE ACT OF 1	934
	For the year ended	June 30, 2016		
☐ TRANSITION REPORT PURSUA	ANT TO SECTION 13 O	R 15(d) OF THE SECURITIES	EXCHANGE ACT OF	1934
	For the transition	period from		
	Commission file nu	mber 000-54801		
(E	DelMar Pharma exact name of registrant as			
Nevada		99	0-0360497	
(State or other jurisdiction incorporation or organizati			S. Employer fication No.)	
V	Suite 720-999 W Vancouver, British Colum (Address of principal	bia, Canada V5Z 1K5		
	(604) 629 (Issuer's telepho			
-	Γitle of Class: Common S	to Section 12(b) of the Act: tock, par value \$0.001 red: The Nasdaq Capital Marke	t	
Securities	registered pursuant to	Section 12(g) of the Act: None		
Indicate by check mark whether the registrant	is a well-known seasoned	issuer as defined in Rule 405 o	f the Securities Act. \square	Yes ☑ No
Indicate by check mark if the registrant is not i	required to file reports pur	rsuant to Section 13 or Section 1	15(d) of the Act. ☐ Yes	☑ No
Indicate by check mark whether the registrant Act of 1934 during the preceding 12 months been subject to such filing requirements for the	(or for such shorter period	od that the registrant was require		
Indicate by check mark whether the registrant Data File required to be submitted and posted months (or for such shorter period that the regis	pursuant to Rule 405 of	Regulation S-T (§ 232.405 of t	his chapter) during the	
Indicate by check mark if disclosure of deline contained, to the best of registrant's knowledg Form 10-K or any amendment to this Form 10	ge, in definitive proxy or			
Indicate by check mark whether the registrant company. See the definitions of "large acce Exchange Act.				
Large accelerated filer Non-accelerated filer		Accelerated filer Smaller reporting company		
Indicate by check mark whether the registrant	is a shell company (as de	fined by Rule 12b-2 of the Exch	ange Act) □ Yes ☑	No
As of December 31, 2015, the aggregate mark based upon the closing price of our common s directors, executive officers and 10% shareho	tock of \$3.76 was approx	imately \$15.9 million. For purp	oses of the above staten	ment only, all

Number of shares of common stock outstanding as of September 12, 2016 was 10,317,193.

conclusive determination for any other purpose.

DOCUMENTS INCORPORATED BY REFERENCE – None

FORM 10-K

FOR THE FISCAL YEAR ENDED JUNE 30, 2016 TABLE OF CONTENTS

		Page
	<u>PART I</u>	
Item 1	<u>Business</u>	3
Item 1A	Risk Factors	30
Item 1B	<u>Unresolved Staff Comments</u>	51
Item 2	<u>Properties</u>	52
Item 3	<u>Legal Proceedings</u>	52
Item 4	Mine Safety Disclosures	52
	<u>PART II</u>	
Item 5	Market for Registrant's Common Equity, Related Stockholder Matters and Issuer Purchases of Equity Securities	52
Item 6	Selected Financial Data	53
Item 7	Management's Discussion and Analysis of Financial Condition and Results of Operations	54
Item 7A	Quantitative and Qualitative Disclosures About Market Risk	65
Item 8	<u>Financial Statements and Supplementary Data</u>	F-1
Item 9	Changes in and Disagreements with Accountants on Accounting and Financial Disclosure	30
Item 9A	Controls and Procedures	30
Item 9B	Other Information	31
	<u>PART III</u>	
<u>Item 10</u>	<u>Directors, Executive Officers, and Corporate Governance</u>	32
<u>Item 11</u>	Executive Compensation	36
Item 12	Security Ownership of Certain Beneficial Owners and Management and Related Stockholder Matters	38
Item 13	Certain Relationships and Related Transactions, and Director Independence	40
<u>Item 14</u>	Principal Accountant Fees and Services	40
	<u>PART IV</u>	
<u>Item 15</u>	<u>Exhibits</u>	41
	<u>Signatures</u>	43
	2	

PART I

Item 1. Business.

Background

DelMar Pharmaceuticals, Inc. (the "Company") is a clinical stage drug development company with a focus on the treatment of cancer. We are conducting clinical trials in the United States with our product candidate, VAL-083, as a potential new treatment for glioblastoma multiforme ("GBM"), the most common and aggressive form of brain cancer. Our mission is to benefit patients and create shareholder value by rapidly developing and commercializing anti-cancer therapies in orphan cancer indications where patients have failed, or are unlikely to respond to, modern therapy. We have presented interim data from our clinical trial at peer reviewed scientific meetings demonstrating that VAL-083 can shrink or halt the growth of tumors in some brain cancer patients who have failed other approved treatments. Currently, there is no approved therapy for these patients.

In addition to our clinical development activities in the United States, we have obtained certain exclusive commercial rights to VAL-083 in China where it is approved as a chemotherapy for the treatment of chronic myelogenous leukemia ("CML") and lung cancer. We have entered into a collaboration agreement with the only manufacturer presently licensed by the China Food and Drug Administration ("CFDA") to produce the product for the China market. This agreement potentially positions us to generate future royalty revenue through product sales or royalties for its approved indications in China while we seek global approval in new indications.

We have filed a broad portfolio of patent applications to protect our intellectual property. Our patent applications claim compositions and methods of use of VAL-083 and related compounds, synthetic methods and quality controls for the manufacturing process of VAL-083. We believe that our portfolio of intellectual property rights provides a defensible market position for the commercialization of VAL-083. In addition, VAL-083 has been granted protection under the Orphan Drug Act by the U.S. Food and Drug Administration ("FDA") and the European Medicines Agency ("EMA") for the treatment of glioma, including GBM. In 2016, the FDA also granted Orphan Drug protection to VAL-083 for the treatment of medulloblastoma and ovarian cancer.

Our drug discovery research focuses on identifying well-validated clinical and commercial-stage compounds and establishing a scientific rationale for development in modern orphan drug indications. Through our relationship with Valent Technologies, LLC ("Valent"), a company owned by Dr. Dennis Brown, our Chief Scientific Officer, we are able to utilize Valent's proprietary ChemEstate bioinformatics tools which are used to screen and identify potential candidates. Promising candidates are further researched through our network of consultants and contract research organizations. This approach allows us to rapidly identify and advance potential drug candidates without significant investment in "wet lab" infrastructure. Based on this strategy, we acquired the initial VAL-083 intellectual property and prototype drug product from Valent and have identified additional drug candidates that we may have the opportunity to license or acquire in the future.

We also believe the experience of our clinical development team will position us to be able to acquire, or license, additional product candidates in order to establish a pipeline of product opportunities. We plan to seek marketing partnerships to supplement our own commercialization efforts and potentially generate future royalty revenue.

Recent Highlights

• In the quarter ended June 30, 2016, we raised gross proceeds of approximately \$7.2 million in a private placement from the sale of convertible preferred stock.

- On July 12, 2016 our common stock began trading on the Nasdaq Capital Markets under the symbol "DMPI".
- We entered into a collaboration research agreement with Accurexa, Inc. to explore local delivery of VAL-083 as a potential combination therapy for the treatment of brain tumors.
- In the spring of 2016, the FDA Office of Orphan Products Development ("OOPD") granted orphan drug designations to VAL-083 for the treatment of ovarian cancer and medulloblastoma. We have previously been granted an orphan drug designation for VAL-083 in glioma in the USA and Europe.
- At the American Association for Cancer Research ("AACR") and the American Association of Clinical Oncology ("ASCO")
 respective annual meetings, we announced the completion of our Phase I/II clinical trial of VAL-083 in refractory GBM.
 Specifically, we reported:
 - O A well-tolerated VAL-083 dosing regimen of 40 mg/m ²/daily every 3 days in a 21-day cycle has been selected for advancement into a Phase III refractory GBM study;
 - Median survival of patients receiving an assumed therapeutic dose of VAL-083 (≥20mg/m²) was 8.35 months following bevacizumab (Avastin®) failure suggesting that VAL-083 may offer improved survival for GBM patients in comparison to currently available salvage therapy; and.
 - o A successful completion of an 'End of Phase II' meeting with the USFDA and plans to advance VAL-083 into a pivotal Phase III clinical trial for refractory GBM as soon as practicable.
- At AACR, we presented additional data demonstrating that VAL-083 exhibits a distinct mode of action from other chemotherapies widely used in the treatment of cancer.
- We announced a collaboration with the University of Texas MD Anderson Cancer Center ("MD Anderson") to accelerate the clinical development of VAL-083 for the treatment of GBM. As part of the collaboration, MD Anderson will initiate a new Phase II clinical study with VAL-083 in patients with GBM at first recurrence/progression, prior to Avastin® exposure.
- At the AACR Advances in Pediatric Research: From Mechanisms and Models to Treatment and Survivorship Conference, we presented data indicating that VAL-083 offers potential therapeutic alternatives in difficult-to-treat pediatric brain tumors.
- At the AACR Advances in Ovarian Cancer Research: Exploiting Vulnerabilities Conference, we presented data supporting the effectiveness of VAL-083 against cisplatin-resistant ovarian cancers and raised the potential for VAL-083 as a treatment for ovarian cancers as a single-agent against platinum-resistant tumors or in combination with platinum-based chemotherapeutic regimens.
- We presented new non-clinical data supporting the differentiation of VAL-083 in the treatment of lung cancer at the AACR annual meeting and at the 16th World Congress on Lung Cancer.
- We continued to strengthen our intellectual property portfolio. DelMar now holds six issued US patents and seven issued patents outside of the US. We have thirteen patent families in various stages of prosecution, and over 100 patent filings in total.

VAL-083

Our product candidate, VAL-083, represents a "first-in-class" small molecule chemotherapeutic which means that the molecular structure of VAL-083 is not an analogue or derivative of other small molecule chemotherapeutics approved for the treatment of cancer. VAL-083 was originally discovered in the 1960's and has been assessed in 42 Phase I and Phase II clinical trials sponsored by the National Cancer Institute ("NCI") in the United States as a treatment against various cancers including lung, brain, cervical, ovarian tumors and leukemia. Published pre-clinical and clinical data suggest that VAL-083 may be active against a range of tumor types. VAL-083 is approved as a cancer chemotherapeutic in China for the treatment of CML and lung cancer. VAL-083 has not been approved for any indications outside of China.

Upon obtaining regulatory approval, we intend to commercialize VAL-083 for the treatment of orphan and other cancer indications where patients have failed other therapies or have limited medical options. Orphan diseases are defined in the United States under the Rare Disease Act of 2002 as "any disease or condition that affects fewer than 200,000 persons in the United States". The Orphan Drug Act of 1983 is a federal law that provides financial and other incentives including a seven-year period of market exclusivity in the United States to encourage the development of new treatments for orphan diseases.

We research the mechanism of action of potential product candidates to determine the clinical indications best suited for therapy and seek to rapidly advance into human clinical trials and toward commercialization. The mechanism of action of VAL-083 is understood to be a bifunctional alkylating agent. Alkylating agents are a commonly used class of chemotherapy drugs. They exhibit anti-cancer effects by binding to DNA and interfering with normal processes within the cancer cell, which prevents the cell from making the proteins needed to grow and survive. After exposure to alkylating agents, the cancer cell becomes dysfunctional and dies. There are a number of alkylating agents on the market that are used by physicians to treat different types of cancer.

VAL-083 attacks cancer cells via a unique mechanism of action which is distinct from other chemotherapies used in the treatment of cancer. Based on published research and our own data, the cytotoxic functional groups and the mechanism of action of VAL-083 are understood to be functionally different from alkylating agents commonly used in the treatment of cancer. VAL-083 has previously demonstrated activity in cell-lines that are resistant to other types of chemotherapy. No evidence of cross-resistance has been reported in published clinical studies. Therefore, we believe that VAL-083 may be effective in treating tumors that have failed or become resistant to other chemotherapies.

VAL-083 readily crosses the blood brain barrier where it maintains a long half-life in comparison to the plasma. Published pre-clinical and clinical research demonstrate that VAL-083 is selective for brain tumor tissue.

The main dose-limiting toxicity ("DLT") related to the administration of VAL-083 in previous NCI-sponsored clinical studies was myelosuppression. Myelosuppression is the decrease in cells responsible for providing immunity, carrying oxygen, and those responsible for normal blood clotting. Myelosuppression is a common side effect of chemotherapy. There is no evidence of lung, liver or kidney toxicity even with prolonged treatment by VAL-083. Commercial data from the Chinese market where the drug has been approved for more than 15 years supports the safety findings of the NCI studies.

Modern medicine allows for better management of myelosuppressive side effects. We believe this offers the potential opportunity to improve upon the drug's already established efficacy profile by substantially increasing the dose of VAL-083 that can be safely administered to GBM patients.

Background on GBM

Worldwide, there are an estimated 240,000 new cases of brain and central nervous system ("CNS") tumors each year. Gliomas are a type of CNS tumor that arises from glial cells in the brain or spine. Glial cells are the cells surrounding nerves. Their primary function is to provide support and protection for neurons in the CNS.

Glioblastoma Multiforme ("GBM"), also known as Grade IV astrocytoma, is the most common and the most lethal form of glioma. According to the World Health Organization, GBM occurs with an incidence of 3.17 per 100,000 person-years. Approximately 15,000 new cases of GBM are expected to be diagnosed in the United States during 2016.

GBM progresses quickly and patients deteriorate rapidly. Common symptoms include headaches, seizures, nausea, weakness, paralysis and personality or cognitive changes such as loss of speech or difficulty in thinking clearly. The majority of GBM patients do not survive for more than two years following diagnosis, and the median survival in newly diagnosed patients with best available treatments is less than 15 months.

Standard treatment following diagnosis includes surgical resection to remove as much of the tumor as possible ("debulking") followed by radiotherapy with concomitant and adjuvant chemotherapy with Temodar® (temozolomide "TMZ"). Nearly all patients diagnosed with GBM will relapse following first-line treatment, with a 1-year survival rate of approximately 25% following failure of front-line therapy, with an average 5-year survival rate less than 3%.

Avastin® (bevacizumab, an anti-VEGF antibody) is approved as a single agent for patients with recurrent GBM following prior therapy as an alternative to corticosteroids to relieve disease symptoms in the US, Canada, Australia and Japan. Avastin® carries a "black-box warning" related to severe, sometimes fatal, side effects such as gastrointestinal perforations, wound healing complications and hemorrhage. There are no data demonstrating an improvement in disease-related symptoms or increased survival in refractory GBM with Avastin®

TMZ and the nitrosoureas, including carmustine, lomustine, and nimustine, are alkylating agents that readily cross the blood-brain-barrier ("BBB") and are used in the treatment of CNS cancers, including GBM. Alkylating agents are among the oldest type of cancer chemotherapies in use today. Alkylating agents bind to DNA to cause damage to cancer cells. Their anti-tumor mechanism is via alkylation of DNA resulting in base-pair mismatch or strand-mediated cross links between base pairs. The DNA damage caused by alkylating agents mimics naturally occurring errors, resulting in apoptosis and tumor cell death.

The primary anti-cancer mechanism of TMZ and the nitrosoureas is to attack the tumor's DNA via alkylation of the O ⁶-position of the DNA base residue, guanine. TMZ treatment causes DNA damage mainly by methylation at the O⁶-position of guanine resulting in guanine-thymine base pair mismatches during replication. Nitrosoureas mediate their cytotoxic effect by ethylation at the O⁶-position of guanine which produces a cross-link to cytosine residues resulting in double-strand DNA breaks during mitosis.

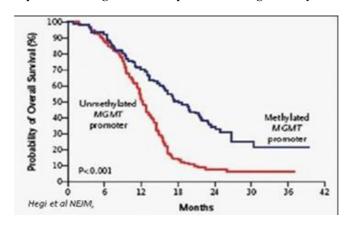
A majority of GBM patients' tumors are resistant to TMZ or nitrosourea therapy due to high expression of a naturally occurring enzyme called O^6 -DNA methylguanine methyl-transferase ("MGMT") enzyme which repairs O^6 -guanine lesions. MGMT repair in turn inhibits the activity of TMZ and nitrosoureas and allows a patients' GBM tumor to continue to grow in spite of treatment.

Consistent with the importance of its repair activity, high expression of MGMT is strongly correlated with poor patient outcomes. Several clinical studies have established that MGMT is an important prognostic indicator of response to TMZ and patient survival.

We have demonstrated that VAL-083 forms inter-strand DNA cross-links at the N ⁷ position of guanine – a building block of DNA. VAL-083 is active independent of O⁶-methylguanin-DNA-methyltransferase ("MGMT"), a DNA repair enzyme which is highly expressed in approximately 2/3 of GBM patients and correlated with resistance to temozolomide, the current front-line chemotherapy in the treatment of GBM. Of patients tested in the DelMar trial, 84% exhibited high MGMT.

Probability of GBM Patient Survival Correlated to Expression of MGMT Enzyme

(Unmethylated promoter = High MGMT Expression and Significantly Shorter Survival)

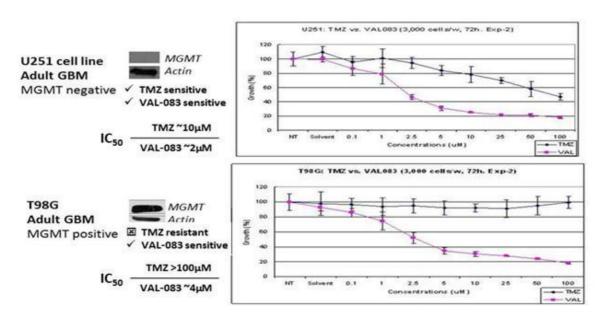


VAL-083 in GBM

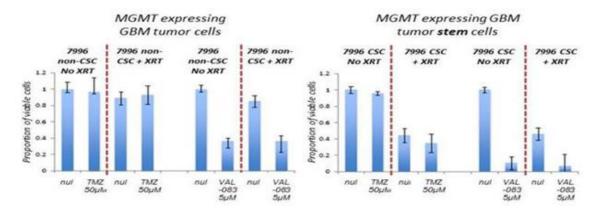
VAL-083 is an alkylating agent which readily crosses the BBB. Its primary cytotoxic mechanism, epoxide derived DNA cross-links at the N^7 position of guanine, is distinct from TMZ or the nitrosoureas.

Our research demonstrates that VAL-083's unique cytotoxic mechanism forms DNA cross-links at the N ⁷ position of guanine and retains cytotoxic activity independent of MGMT expression in vitro. We have presented research at peer-reviewed scientific meetings demonstrating that VAL-083 is active in patient-derived tumor cell lines and cancer stem cells that are resistant to other chemotherapies. Of particular importance is resistance to Temodar® due to activity of the repair enzyme known as MGMT, which results in chemoresistance in many GBM patients. We have presented data demonstrating that VAL-083 is active independent of MGMT resistance in laboratory studies. VAL-083 has more potent activity against brain tumor cells in comparison to TMZ and overcome resistance associated with MGMT suggesting the potential to surpass the current standard-of-care in the treatment of GBM.

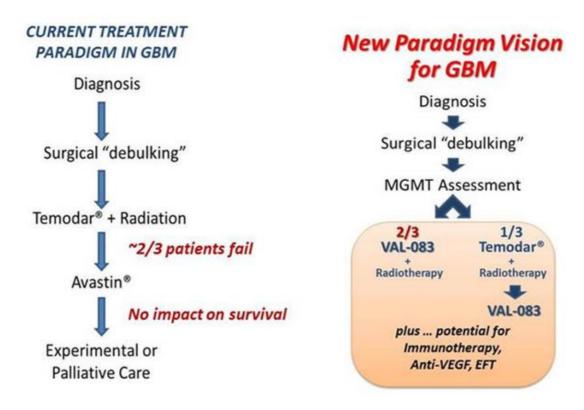
A Summary of Our Data Demonstrating that VAL-083's Anti-Tumor Mechanism is Distinct from, and can Overcome, MGMT-Related Chemoresistance in the Treatment of GBM



In addition, historical NCI clinical trial data and our own research support the activity of VAL-083 as a potentiator of radiotherapy. Radiotherapy in combination with temozolomide is the current standard of care in the treatment of glioblastoma. Our research demonstrates that temozolomide and radiotherapy are ineffective against GBM cells exhibiting a high expression of MGMT, whereas VAL-083 potentiates the tumor-killing effect of radiation in these cells. Furthermore, the combination of VAL-083 and radiation has been demonstrated active against GBM tumor stem cells in vitro. Tumor stem cells are often resistant to chemotherapy and form the basis for tumor recurrence and metastasis.



VAL-083's more potent activity against brain tumor cells in comparison to TMZ, the ability to overcome MGMT-mediated resistance and activity against GBM cancer stem cells suggests the potential of VAL-083 to surpass the current standard-of-care in the treatment of GBM. We believe these data support a potential paradigm shift in the treatment of GBM where VAL-083 would be the chemotherapy of choice in the treatment of the majority of GBM patients whose tumors are known to express MGMT and other factors correlated with resistance to temozolomide or whose tumors become resistant to temozolomide over time.



VAL-083's activity in GBM has been established in historical NCI-sponsored clinical studies as chemotherapy in the treatment of newly diagnosed and recurrent brain tumors and other cancers. In general, tumor regression in brain cancer was achieved following therapy in greater than 40% of patients treated and stabilization was achieved in an additional 20% to 30%. In published clinical studies VAL-083 has previously been shown to have a statistically significant impact on median survival in high grade glioma brain tumors when combined with radiation versus radiation alone with results similar or superior to other chemotherapies approved for use in GBM.

A Summary of Published Data adapted from Separate Sources Comparing the Efficacy of VAL-083 and Other Therapies in the Treatment of GBM

	Compar	Median Survival Benefit	
Chemotherapy	Radiation (XRT)	Radiation + Chemotherapy	vs. XRT alone
		58 weeks	
Temodar	12.1 months	(14.6 months)	2.5 months
		67 weeks	
VAL-083	8.8 months	(16.8 months)	8.0 months
Lomustine		52 weeks	
Carmustine		40-50 weeks	
Semustine		35 weeks	
Avastin	n.a.		

Additional support for the differentiated profile of VAL-083 and TMZ comes from the results of studies with GBM cancer stem cells ("CSCs"). GBM CSCs display strong resistance to TMZ, even where MGMT expression is low. However, our data demonstrates that GBM CSCs are susceptible to VAL-083 independent of MGMT expression.

Based on historical data and our own research, we believe that VAL-083 has the potential to offer physicians and patients a new paradigm in the treatment of GBM that will address significant unmet medical needs. In addition, the profile of VAL-083 offers the potential of additive or synergistic benefit as a future combination therapy with existing chemotherapeutic agents or novel vaccines or immunotherapy approaches currently under investigation.

Interim Phase I/II Results in Refractory GBM

We filed an investigational new drug ("IND") application with the FDA and initiated human clinical trials with VAL-083 as a potential treatment for refractory GBM in 2011. Details of the study are available at http://www.clinicaltrials.gov/ct2/show/NCT01478178? term=VAL-083&rank=1)

Our clinical trial was a Phase I/II, open-label, single arm dose-escalation study designed to evaluate the safety, tolerability, pharmacokinetics and anti-cancer activity of VAL-083 in patients with refractory GBM. To be eligible for our clinical trial, patients must have been previously treated for GBM with surgery and/or radiation, if appropriate, and must have failed both bevacizumab (Avastin®) and temozolomide (Temodar®), unless either or both are contra-indicated. Response to treatment with VAL-083 was measured prior to each treatment cycle.

The overall goal of our Phase I/II clinical trial is to determine a modernized dosing regimen for advancement into a registration directed clinical trial. The Phase I portion of the study involved dose escalation cohorts until a maximum tolerated dose ("MTD") was established in the context of modern care. A further 14-patient Phase II expansion was then enrolled at the MTD to gather further safety data at our chosen therapeutic dose and to further explore the outcomes in this patient population.

To date, 48 GBM patients have been enrolled in our Phase I/II clinical trial at five centers: the Mayo Clinic in Rochester, Minnesota, the Brain Tumor Center at University of California, San Francisco, the Sarah Cannon Cancer Research Center in Nashville, Tennessee, Denver, Colorado, and the SCRI affiliate site at the Florida Cancer Specialist Research Institute in Sarasota, Florida.

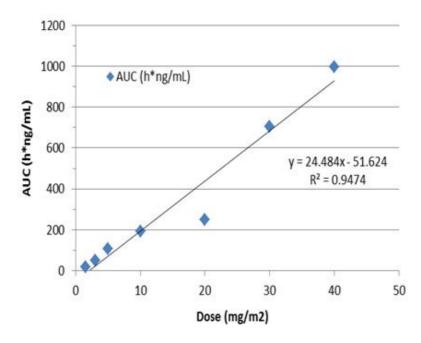
In summary, at doses tested to date, our interim clinical data is as follows.

Pharmacokinetics

Pharmacokinetic ("PK") analyses showed dose-dependent linear systemic exposure with a short (1-2h) plasma terminal half-life; average Cmax at 40 mg/m 2 /day was 781 ng/mL (5.3 μ M). The observed PK profile is comparable to published literature. Prior NCI-sponsored studies demonstrated that VAL-083 readily crosses the blood brain barrier and has a long (>20 hour) half-life in the central nervous system ("CNS").

We believe that this PK profile is optimal for the treatment of brain tumors: A long CNS half-life is expected to maximize exposure of the drug in the brain increasing the likelihood of successful treatment outcomes, while a short plasma half-life is desirable to minimize systemic side effects.

Observed pharmacokinetics from VAL-083 Phase 1 clinical trial dose vs. AUC



Based on observed and previously published pharmacokinetics, DelMar believes that therapeutic doses equal to, or above, 20 mg/m² daily on days 1, 2 and 3 of a 21-day cycle should deliver sufficient levels of VAL-083 to brain tumors to achieve a therapeutic benefit.

Safety and Tolerability

In the Phase I dose escalation regimen, no serious adverse events ("SAE") related to VAL-083 were encountered at doses up to $40 \text{ mg/m}^2/\text{day}$.

Increasing frequency of, and higher grade, hematologic toxicities were observed at doses above 40 mg/m²/day. Consistent with the published literature, the observed dose limiting toxicity for VAL-083 is primarily thrombocytopenia (low platelets). Observed platelet nadir occurred at approximately day 18, and recovery was rapid and spontaneous following treatment.

Based on Phase I observations, fourteen additional patients were enrolled in a Phase II expansion cohort at 40mg/m^2 , which was established at the MTD. The purpose of the Phase II expansion cohort was to gather further safety data at our chosen therapeutic dose and to further explore the outcomes in this patient population.

Consistent with Phase I, the dose of VAL-083 of 40 mg/m 2 on days 1, 2 and 3 of a 21-day cycle was generally well tolerated in Phase II. At this dose, one subject previously treated with CCNU, a nitrosourea agent, reported severe (Grade 4) thrombocytopenia. As a result of this observation, the protocol inclusion criterion for platelet count was increased from $100,000/\mu$ L to $150,000/\mu$ L for patients receiving prior nitrosoureas within 12 weeks preceding enrollment. No other dose limiting toxicities were observed in Phase II.

VAL-083 Safety Observations From Phase I/II Clinical Trial

]							
Hematologic parameter and CTCAE grade	dose		\leq 30 mg/m ²		40 mg/m^2		45 mg/m^2	5	0 mg/m^2
	n =	20		17		4		7	
Anemia	≤G2	11	55%	2	12%	2	50%	6	86%
	G3	2	10%	-	0%	-	0%	-	0%
	G4	-	0%	-	0%	-	0%	-	0%
Leukopenia	≤G2	5	25%	2	12%	-	0%	5	71%
	G3	1	5%	-	0%	-	0%	3	43%
	G4	_	0%	-	0%	2	50%	-	0%
Neutropenia	≤G2	4	20%	-	0%	-	0%	-	0%
	G3	-	0%	-	0%	-	0%	3	43%
	G4	-	0%	-	0%	2	50%	1	14%
Thrombocytopenia	≤G2	9	45%	3	18%	-	0%	3	43%
	G3	-	0%	-	0%	1	25%	3	43%
	G4		0%	1	6%	2	50%	1	14%
DLT Observed	•		nil		1		2		2

Based on these data, we believe that the 40mg dose is the optimal dose to advance into registration-directed Phase III clinical trials as it maximizes the amount of drug that can be delivered to the tumor while minimizing untoward toxicity.

Doses Achieved

We confirmed that we achieved doses of VAL-083 that are substantially higher than were utilized in the original published NCI-sponsored clinical trials. A summary in comparison to the NCI's historical regimen is as follows:

Dosing Regimen & Study	Single Dose		degimen cycle)	Comparative Cumulative Dose (@ 35 days)	Dose Intensity (dose per week)
NCI GBM historical regimen (Eagan etal) daily x 5 q 5wks (cycle = 35 days)	25 mg/m ²	x5 days =	125 mg/m ²	125 mg/m ²	25mg/m ² /wk
DelMar VAL-083 optimized regimen daily x 3 q 3wks (cycle = 21 days)	40 mg/m ²	x3 days =	120 mg/m ²	240 mg/m^2	40mg/m ² /wk

Daily x 5 q 5wks refers to a dosing regimen of once per day for five consecutive days every five weeks (35-day cycle); while daily x 3 q 3wks refers to a dosing regimen of once per day for three consecutive days every three weeks (21-day cycle).

Our optimized dosing regimen increases the amount of VAL-083 delivered to the CNS by 60% over historical regimens without increased toxicity. Thus, the DelMar regimen achieves both a higher maximum concentration and higher overall exposure, which we believe may increase the likelihood of successful treatment outcomes in glioblastoma and other brain tumors.

Tumor Response and Outcomes

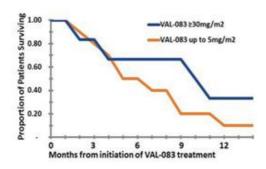
GBM patients in our Phase I/II clinical trial were not re-resected prior to treatment with VAL-083 and therefore had a growing recurrent GBM tumor at the time of enrollment. Patients were monitored for tumor response by MRI.

Consistent with un-resected refractory GBM, median progression free survival ("PFS") was short at 1.2 months (range: 0.2 – 20.1 months). Five GBM patients treated with VAL-083 were reported to have stable disease as their best response following treatment; the remainder reported progressive disease.

Disease progression is typical in a refractory GBM population with non-resected tumors. However, we believe that that slowed progression may provide meaningful clinical benefit in this patient population through prolonged overall survival and improved quality of life.

Ad-hoc subgroup analysis of the Phase I dose-escalation data indicated a dose response trend. Increased survival was observed following initiation of treatment in a high dose (30 and 40mg/m^2) sub-group vs. a low dose ($\leq 5 \text{mg/m}^2$) sub-group.

Observed Survival Based on Sub-Group Analysis



According to published literature, GBM patients failing bevacizumab have a poor prognosis with expected survival under five months. To date, more than half of patients receiving an assumed therapeutic dose of VAL-083 (≥20mg/m²) have survived more than six months following bevacizumab failure; more than 40% have survived for nine months or are currently alive, and more than 20% have survived for twelve months or are currently alive with median survival of 8.35 months following bevacizumab failure.

ASCO 2016: VAL-083 compared to published literature

		Median Survival from
Reference	Post Avastin Salvage Therapy	Bevacizumab Failure
Rahman (2014)	nitrosourea	4.3 months
Mikkelson (2011)	TMZ + irinotecan	4.5 months
Lu (2011)	dasatinib	2.6 months
Reardon (2011)	etoposide	4.7 months
Reardon (2011)	TMZ	2.9 months
Iwomoto (2009)	various	5.1 months
DLM-10-001	VAL-083 (n=22)	8.35 months

While recognizing that our data are representative of a relatively small, non-controlled Phase I/II clinical trial, we believe these outcomes support the potential of VAL-083 to offer meaningful clinical benefit to GBM patients who have failed bevacizumab, compared to currently available therapy.

MGMT & IDH1

High expression of DNA repair protein O6-methylguanin-DNA-methyltransferase ("MGMT") and wild-type form of the enzyme isocitrate dehydrogenase ("IDH1") have been correlated with poor outcomes in GBM.

The methylation status of the MGMT promoter was characterized by PCR and/or ELISA for nineteen GBM patients enrolled in DelMar's trial: IDH1 status was reported in eleven patients; both MGMT and IDH1 status were reported in four patients. Of patients tested, 84% exhibited high MGMT and 90% were wild-type IDH1. All patients whose samples were tested for both markers were MGMT unmethylated by PCR and wild-type IDH1, a genotype that is correlated with particularly poor prognosis.

MGMT and IDH-1 have been previously shown to be diagnostic markers that correlate with resistance to currently available therapies (e.g. temozolomide) and GBM patient outcomes. Measurement of these biomarkers has become routine in clinical practice. While the science behind their importance in the disease pathway and their ultimate predictive value are still being explored, we believe we will ultimately be able to use these markers in a prognostic fashion to select the patients most likely to respond to treatment as we expand the clinical development of VAL-083.

For example, we have previously demonstrated that VAL-083's anti-tumor mechanism is active independent from the MGMT status in vitro. We can therefore utilize the measurement of MGMT to identify newly diagnosed GBM patients who are least likely to respond to temozolomide. We believe that employing this strategy will allow us to focus our development and commercialization efforts on GBM patients with the greatest unmet medical need.

Additional Planned Clinical Trials in GBM

Registration-directed Phase III Trial in Refractory GBM

In May 2016 we held an end of Phase II meeting with the FDA where design of a registration-directed clinical program for VAL-083 in refractory GBM was discussed. Based on input from the FDA, the FDA confirmed that it would consider the totality of data available, including data obtained from DelMar's other planned clinical trials in related GBM populations, when assessing the New Drug Application ("NDA"). The FDA also noted that DelMar can rely on prior NCI studies and historical literature to support non-clinical data required for an NDA filing and that DelMar will have the option to file under a 505(b)(2) strategy which allows a sponsor to rely on already established safety and efficacy data in support of an NDA.

DelMar's advanced development program will feature a single, randomized Phase III study measuring survival outcomes compared to a "physicians' choice" control, which, if successful, would serve as the basis for an NDA submission for VAL-083. The control arm will consist of a limited number of salvage chemotherapies currently utilized in the treatment of Avastin®-failed GBM. The final pivotal trial design will be confirmed with the FDA following further discussions with the Company's clinical advisors.

Based on historical development of other products in GBM, we believe that the FDA may grant Breakthrough Therapy, Fast Track, Accelerated Approval and/or Priority Review status to VAL-083 for the treatment of refractory GBM. Breakthrough Therapy, Fast Track, Accelerated Approval and Priority Review are expedited drug development designations established by the FDA that are intended to make therapeutically important drugs available at an earlier time. Receiving such a designation would not only highlight the importance of VAL-083 to GBM patients but could also optimize its regulatory timeline and commercial availability.

Data from our planned registration-directed Phase III trial will form the basis of our application for FDA approval. Based on our current financial resources, initiation of the registration-directed trial will require additional funding to support the expanded clinical operations necessary to conduct and manage the study. We plan to initiate, subject to guidance from the FDA, and availability of funding, registration-directed Phase III studies as soon as practicable.

Phase II Trial in Newly Diagnosed GBM

Based on our data supporting a unique cytotoxic mechanism for VAL-083, we believe that VAL-083 may be a potentially superior alternative to currently approved chemotherapies used in the treatment of newly diagnosed GBM patients whose tumors express features, such as high expression of MGMT, that make them unlikely to respond to currently available chemotherapy such as temozolomide.

We plan to conduct a single arm open-label Phase II study in newly diagnosed GBM patients whose tumors exhibit high-expression of MGMT. In this study, VAL-083 will be combined with radiotherapy as a potential replacement for temozolomide in patients with high expression of MGMT. The main goal of the trial will be to confirm the safety of DelMar's optimized dosing regimen in combination of radiotherapy and to investigate outcomes of the combination therapy in GBM patients with high expression of MGMT. The trial will be conducted at Sun Yat Sen University in Guangzhou China in collaboration with our partner in China, Guangxi Wuzhou Pharmaceutical Group Co. Ltd. (Guangxi Wuzhou Pharma), who will provide funding for the trial. Sun Yat Sen University has completed scientific review and our protocol has been approved by its independent ethics committee. Subject to finalization of contractual obligations between DelMar, Guangxi Wuzhou Pharma and Sun Yat Sen University we expect to begin this study in the second half of calendar 2016.

Phase II Study in First Recurrence of GBM in Collaboration with University of Texas MD Anderson Cancer Center

In January 2016, we entered into a collaboration with MD Anderson to accelerate the clinical development of VAL-083 for the treatment of GBM. As part of the collaboration, MD Anderson will initiate a Phase II clinical study with VAL-083 in patients with GBM at first recurrence/progression, prior to Avastin® (bevacizumab) exposure. MGMT promoter methylation status will be used as a validated biomarker for enrollment and tumors must exhibit an un-methylated MGMT promoter for patients to be eligible for the trial and patients eligible for the study will have recurrent GBM characterized by a high expression of MGMT.

The primary endpoint of this trial with be overall survival in comparison to historical data. The protocol has received Institutional Review Board ("IRB") approval, and the study is expected to begin in the second half of 2016.

Accurexa Collaboration

The Company has entered into a collaboration agreement with Accurexa, Inc. ("Accurexa"). Accurexa is a biotechnology company focused on developing novel neurological therapies to be directly delivered into specific regions of the brain. Under the terms of the agreement, the Company and Accurexa will undertake collaborative research activities for the purpose of evaluating formulations of VAL-083 and one or more of temozolomide and BCNU for local delivery. Under the terms of the agreement, DelMar will supply VAL-083 and Accurexa will conduct experiments related to the development and validation of a novel formulation for the combined local delivery of VAL-083 and temozolomide. DelMar has been granted an exclusive right to license or acquire any product candidates and related intellectual property that results from research conducted under the agreement for further development and commercialization on an exclusive world-wide basis, or other terms that may be agreed upon between DelMar and Accurexa. The initial financial commitment by DelMar will not be significant.

Other Indications for VAL-083

Central Nervous System Metastases of Solid Tumors

In June 2013, we announced a plan to split our ongoing Phase I/II clinical trial protocol into two separate studies: one focusing solely on refractory GBM and the other focusing on secondary brain cancers caused by other tumors that have spread to the brain. The successful management of systemic tumors by modern targeted therapies has led to increased incidence of mortality due to CNS metastases of lung cancer and other solid tumors.

Based on historical clinical activity and our own research, we believe that VAL-083 may be suitable for the treatment of patients with CNS metastases who currently have limited treatment options. Subject to the availability of financial and operating resources, we plan to develop a separate protocol for the continued exploration of VAL-083 in patients with secondary brain cancer caused by a solid tumor spreading to the brain.

VAL-083 in Lung Cancer

Lung cancer is a leading cause of cancer-related mortality around the world and effective treatment for lung cancer remains a significant global unmet need despite advances in therapy. In general, prognosis for lung cancer patients remains poor, with a 5-year survival rate of less than 14% among males and less than 18% among females in most countries. Globally, the market for lung cancer treatment may exceed \$7 billion by 2019 according to a report published by Transparency Market research.

Non-small cell lung cancer ("NSCLC") is the most common type of lung cancer. There are three common forms of NSCLC: adenocarcinomas are often found in an outer area of the lung; squamous cell carcinomas are usually found in the center of the lung next to an air tube (bronchus); and large cell carcinomas, which can occur in any part of the lung and tend to grow and spread faster than adenocarcinoma. NSCLC accounts for 85% of all lung cancer cases in the United States and approximately 90% of lung cancer cases diagnosed in China.

Smoking is the most important risk factor in the development of lung cancer. According to the World Cancer Report (2008), 21% of cancer deaths are related to smoking, especially lung cancer. Additionally, high levels of air pollution have been implicated as significant causes of lung cancer. Incidence of lung cancer in the United States is approximately 59 per 100,000 with the majority (52:100,000) being NSCLC.

According to The Nationwide Nutrition and Health Survey (2002), China has the world's largest smoking population, with a smoking rate of 24.0% on average (50.2% for men and 2.8% for women), and a total number of 350 million smokers. The World Health Organization reports that the incidence of lung cancer in China is 34 per 100,000 population. However, some estimates are much higher exceeding 120 per 100,000 population for males aged 55-60 in urban areas.

According to a survey conducted by the Chinese Ministry of Health and the Ministry of Science and Technology, smoking, poor diet, water pollution and environmental problems have caused the nation's cancer death rate to rise 80 percent in the past 30 years and cancer is now accountable for 25 percent of all urban deaths and 21 percent of all rural deaths. Based on these trends, the World Health Organization projects that the incidence of lung cancer in China is expected to exceed one million (1,000,000) new cases per year by 2025.

The activity of VAL-083 against solid tumors, including lung cancer, has been established in both pre-clinical and human clinical trials conducted by the NCI. VAL-083 has been approved by the CFDA for the treatment of lung cancer. However, sales of VAL-083 in China have been limited by a lack of modern data, poor distribution, and preference for targeted therapies such as tyrosine kinase inhibitors ("TKIs") in the modern era.

The current standard of care for newly diagnosed NSCLC is platinum-based combination therapy or TKI therapy for patients whose cancer exhibits epidermal growth factor receptor ("EGFR") mutations. Patients exhibiting EGFR mutations have shown an initial response rate to TKIs which exceeds the response rate for conventional chemotherapy. However, TKI resistance has emerged as an important unmet medical need.

We believe VAL-083's unique bi-functional alkylating mechanism of action could make it a valuable drug of choice in NSCLC patients who are or become resistant to TKI therapy. In addition, VAL-083 readily crosses the blood brain barrier suggesting that it may be possible for VAL-083 to treat patients whose lung cancer has spread to the brain.

Based on these beliefs, we have acquired certain commercial rights to VAL-083 in China where it is approved for the treatment of lung cancer. We have begun to establish a strong scientific and clinical rationale to support the development of VAL-083 as a potential treatment for NSCLC.

We plan to work with leading oncologists to develop new clinical and non-clinical data which will demonstrate the clinical utility of VAL-083 in NSCLC patients who are resistant to TKIs. We believe this strategy will result in sales growth for VAL-083 in China and generate future revenue for the Company through sales and marketing partnerships as well as position VAL-083 for global development in lung cancer.

We have announced results of pre-clinical studies designed to evaluate the activity of VAL-083 in in vivo models of drug-resistant NSCLC in comparison to cisplatin. In an established murine xenograft model of NSCLC, the activity of VAL-083 was compared to standard platinum-based therapy with cisplatin against human NSCLC cell lines A549 (TKI-sensitive) and H1975 (TKI-resistant). In the study, VAL-083 demonstrated superior efficacy and safety in the treatment of TKI-susceptible (A549) tumors and in TKI-resistant (H1975) tumors. Specifically,

• Treatment of TKI-sensitive (A549) NSCLC with 3 mg/kg of VAL-083 resulted in tumor growth delay of 26 days compared to untreated controls. Cisplatin (5 mg/kg) resulted in tumor growth delay of just four days. In addition, mean tumor volume on day 68 was significantly reduced in animals treated with 3 mg/kg VAL-083 (p=0.001) compared to untreated controls, and

• Treatment of TKI-resistant (H1975) NSCLC with 4 mg/kg of VAL-083 resulted in a statistically significant reduction in tumor volume (p=0.01) versus untreated control after 27 days. In the same model, treatment with 5 mg/kg of cisplatin failed to achieve statistically significant reduction in tumor volume (p=0.23) versus untreated control after 27 days. Longer-term safety assessments are ongoing in this model.

In April 2016, we presented new non-clinical data at the AACR annual meeting. We reported that VAL-083:

- induces apoptosis independent of p53 status, and appears to have a distinct mode of action from platinum-based chemotherapies widely used in the treatment of NSCLC and ovarian cancer;
- demonstrated an ability to circumvent cisplatin-resistance in all ovarian cell lines tested;
- was active against NSCLC tumors harboring T790M, p53 and/or KRAS mutations, known to confer resistance to currently available therapies; and
- demonstrated super-additivity or synergy in combination with platinum-based chemotherapy.

These data demonstrated that VAL-083's mechanism is distinct from platinum-based chemotherapy, the current standard of care for NSCLC. VAL-083 retains its high level of anti-cancer activity in p53 mutated NSCLC cell lines compared to cisplatin or oxaliplatin.

The p53 gene plays a central role in the protection of the human body from cancer and is responsible for initiating the process of programmed cell death, or apoptosis, which directs a cell to commit suicide if it becomes damaged or cancerous. The p53 pathway is also integral to the activity of many chemotherapy drugs. p53 is frequently mutated in NSCLC and p53 mutations are highly correlated with resistance to chemotherapy and poor patient outcomes in NSCLC.

In November 2015 at the AACR-NCI-EORTC International Conference on Molecular Targets and Cancer Therapeutics we presented data on the benefit of VAL-083 in combination with platinum-based chemotherapy regimens in the treatment of NSCLC. The results of the study presented provide support for VAL-083 as a viable treatment option for NSCLC patients who fail to respond to standard-of-care platinum-based therapy or TKI therapy, and also support potential therapeutic benefits of a VAL-083 along with platinum combination regimens in newly diagnosed patients. We demonstrated that the combination of VAL-083 with either cisplatin or oxaliplatin demonstrated a superadditive (synergistic) effect against NSCLC cell lines, including those resistant to TKI therapy in vitro.

These results may have immediate implications in the treatment of NSCLC in China where VAL-083 is approved as a chemotherapy for the treatment of lung cancer. The data also support exploring future clinical development of VAL-083 as a lung cancer therapy in the rest of the world thereby providing DelMar with a potential opportunity to expand our clinical development focus beyond glioblastoma.

As a next step in the investigation of VAL-083 as a potential treatment for NSCLC, we have developed a protocol for a post-market clinical study to be conducted by a leading cancer clinician in the context of the current approval in China.

We plan to conduct this trial in collaboration with Guangxi Wuzhou Pharmaceutical Group Co. Ltd. (Guangxi Wuzhou Pharma). Under the terms of our collaboration agreement with Guangxi Wuzhou Pharma, we are responsible for establishing protocols for and conducting clinical trials and Guangxi Wuzhou Pharma is responsible for the costs associated with clinical trials conducted in China. Our goal is to initiate this clinical trial as soon as practicable with the aim of developing new data to support product growth in China and to establish clinical proof of concept to expand our drug development efforts with VAL-083.

Conducting this clinical trial in China under our collaboration agreement with Guangxi Wuzhou Pharma will allow us to enhance the potential value of VAL-083 without significantly increasing our own planned cash expenditures. We also believe that these new data will support the potential to establish global partnerships and collaborations with larger pharmaceutical companies who have the resources and commercial infrastructure to effectively develop and commercialize VAL-083 as a treatment for NSCLC on a world-wide basis.

VAL-083 in Pediatric Brain Cancers

In November 2015 at AACR's - Advances in Pediatric Research: From Mechanisms and Models to Treatment and Survivorship we presented data indicating that VAL-083 offers potential therapeutic alternatives in the treatment of pediatric brain tumors. In March 2016 the FDA Office of Orphan Products Development (OOPD) granted orphan drug designation for VAL-083 in the treatment of medulloblastoma.

VAL-083 in Ovarian Cancers

We have been researching the potential of VAL-083 as a treatment for ovarian cancer in collaboration with researchers at MD Anderson Cancer Center. In October 2015 at the AACR's Advances in Ovarian Cancer Research: Exploiting Vulnerabilities Conference and in September 2016, we presented additional data at the 11th Biennial Ovarian Cancer Research Symposium on this collaboration. These data demonstrate the effectiveness of VAL-083 against cisplatin-resistant ovarian cancers and raise the potential for VAL-083 as a treatment for ovarian cancers as a single-agent against platinum-resistant tumors or in combination with platinum-based chemotherapeutic regimens or in combination with PARP inhibitors. In April 2016 the FDA OOPD also granted orphan drug designation for VAL-083 in the treatment of ovarian cancer.

We plan to work with our advisors to develop a strategy to advance VAL-083 into clinical trials for the treatment of ovarian cancer, either as a single-agent or as in combination with other approved agents.

Additional Indications

In historical studies sponsored by the NCI in the United States, VAL-083 exhibited clinical activity against a range of tumor types including central nervous system tumors, solid tumors and hematologic malignancies. VAL-083 is approved in China for the treatment of CML and lung cancer. We have established new non-clinical data supporting the activity of VAL-083 in different types of cancer that are resistant to modern targeted therapies and we believe that the unique cytotoxic mechanism of VAL-083 may provide benefit to patients in a range of indications. We intend to continue to research these opportunities, and if appropriate, expand our clinical development efforts to include additional indications.

VAL-083 Target Markets

2014 world -wide revenues

Non-small cell lung cancer	\$6.8 B
Glioma	\$1.0 B
Ovarian cancer	>\$500 M
Pediatric medulloblastoma	orphan

Source: Evaluate Pharma

We are targeting cancer indications which we believe represent market opportunities in the hundreds of millions of dollars in North America and potentially in the billions of dollars worldwide. The pharmaceutical industry, in general, is a highly profitable, highly innovative industry. According to a report published by Statistic, the global pharmaceutical industry generated nearly one trillion dollars in revenue during 2013.

Glioblastoma Multiforme

Newly diagnosed patients suffering from GBM are initially treated through invasive brain surgery, although disease progression following surgical resection is nearly 100%. Temozolomide (Temodar [®]) in combination with radiation is the front-line therapy for GBM following surgery. Temodar [®] currently generates more than \$950 million annually in global revenues even though most patients fail to gain long-term therapeutic benefits. Approximately 60% of GBM patients treated with Temodar [®] experience tumor progression within one year.

Bevacizumab (Avastin[®]) has been approved for the treatment of GBM in patients failing Temodar[®]. In clinical studies, only about 20% of patients failing Temodar[®] respond to Avastin[®] therapy. In spite of these low efficacy results, treatment of GBM in North America alone is projected to add \$200 million annually to the revenues of Avastin[®] with projected growth in GBM to \$650 million by 2016.

Approximately 48% of patients who are diagnosed with GBM will fail both front-line therapy and Avastin [®]. Based on disease incidence, we believe the market for treating GBM patients the post-Avastin [®] failure exceeds \$200 million annually in North America. Subject to successfully completing clinical trials and obtaining approval by the FDA and other applicable regulatory agencies globally, we also believe that VAL-083 could potentially generate sales in excess of \$1 billion worldwide as a potential front-line therapy for GBM.

Lung Cancer

The potential of VAL-083 in the treatment of NSLSC has been established in both human clinical trials conducted by the NCI and by the drug's commercial approval in China. Lung cancer is the most common cancer in the world with 1.8 million cases in 2012, representing 13% of all cancers according to a report published by the World Cancer Research Fund International. Lung cancer has a higher mortality rate than the next top three cancers combined and it is responsible for 1.6 million deaths annually, representing 19% of all cancer deaths. NSCLC represents approximately 90% of newly diagnosed lung cancers. A report published by Transparency Market Research states that the global NSCLC drug market will increase from \$4.3 billion in 2009 to \$6.9 billion in 2019 and the market is growing with a CAGR of 4.84% during 2009 to 2019.

Ovarian Cancer

According to Evaluate Pharma, the annual market for ovarian cancer therapies is expected to reach approximately \$570 million in 2016, and is projected grow to more than \$3.5 billion in 2022. The American Cancer Society estimates that approximately 22,000 women will receive a new diagnosis of ovarian cancer and approximately 14,000 women will die from ovarian cancer in the United States each year. Ovarian cancer ranks fifth in cancer deaths among women, accounting for more deaths than any other cancer of the female reproductive system.

The potential of VAL-083 in the treatment of ovarian cancer has been established in prior NCI-sponsored clinical trials and by our recent research. Ovarian cancers are commonly treated with a platinum-based chemotherapy regimen. Initial tumor response rates are relatively high. However, up to 75% of ovarian cancer patients who respond to initial treatment will relapse within approximately 18 months after completing first-line therapy. In published studies, median survival in platinum-resistant recurrent ovarian cancer patients ranged from six to nine months. Our research suggests that the VAL-083 may offer a potential treatment option for ovarian cancer patients are resistant to platinum-based chemotherapy and as a potential combination therapy with other agents. The US FDA Office of Orphan Products Division has granted orphan drug status VAL-083 a potential treatment for ovarian cancer.

Leukemia

The potential of VAL-083 in the treatment of CML has been established in both human clinical trials conducted by the NCI and by the drug's commercial approval in China. The Tyrosine Kinase Inhibitor Gleevec [®] is currently used as front-line therapy in the treatment of CML achieved global revenue in excess of \$4.7 billion annually in 2012. We believe that VAL-083 has potential to capture a portion of the CML market through demonstration of activity in TKI-resistant CML patients. We also believe that VAL-083 may offer significant commercial opportunities through the treatment of other types of blood cancer such as AML or ALL.

VAL-083 Manufacturing

VAL-083 is currently manufactured for our research and early-stage clinical trials in accordance with CFDA and Chinese Pharmacopoeia guidelines to ensure drug quality control, drug use safety, and drug efficacy. Approval by the FDA will require VAL-083 and other products developed by us to be manufactured in accordance with United States Pharmacopeia ("USP") in accordance with Good Manufacturing Practices ("cGMP") regulations. We plan to use an established cGMP manufacturer for our Phase III clinical trial. cGMP provides for systems that assure proper design, monitoring, and control of manufacturing processes and facilities. Adherence to the cGMP regulations assures the identity, strength, quality, and purity of drug products by requiring that manufacturers of medications adequately control manufacturing operations.

We have established an exclusive purchasing relationship with a Chinese manufacturer that has enabled us to obtain drug product for human clinical trials in the United States and certain commercial rights in China. The Chinese manufacturer has established a commercial-scale manufacturing process based on the North American process originally developed for the NCI.

Ensuring a viable long-term supply of the VAL-083 drug product suitable for registration and commercialization in North America and Europe will require investment in improved manufacturing and quality controls. We will seek to build upon our expertise and our intellectual property related to the existing manufacturing processes for VAL-083 in collaboration with the current manufacturer to allow compliance with cGMP. In addition, we have identified third party contract manufacturers with the capabilities to establish the processes, procedures and quality systems necessary to meet U.S., Canadian, E.U. and other international cGMP manufacturing requirements. Such requirements include strong quality management systems, obtaining appropriate quality raw materials, establishing robust operating procedures, detecting and investigating product quality deviations, and maintaining reliable testing laboratories.

We plan to use an established third party manufacturer for our Phase III clinical trial.

Guangxi Wuzhou Pharmaceutical Company

Pursuant to a memorandum of understanding and collaboration agreement, dated October 25, 2012, we have established a strategic collaboration with Guangxi Wuzhou Pharmaceutical Company ("Guangxi Wuzhou Pharmaceuticals"), a subsidiary of publicly traded Guangxi Wuzhou Zhongheng Group Co., Ltd. (SHG: 600252) (the "Guangxi Agreement"). VAL-083 is approved for the treatment of chronic myelogenous leukemia ("CML") and lung cancer in China and Guangxi Wuzhou Pharmaceuticals is the only manufacturer licensed by the CFDA to produce the product for the China market. Through the Guangxi Agreement, we have obtained drug product for our VAL-083 clinical trials in the United States and we have also secured certain commercial rights in China.

Pursuant to the Guangxi Agreement, we granted to Guangxi Wuzhou Pharmaceuticals a royalty-free license to certain of our intellectual property, as it relates to quality control and drug production methods for VAL-083, and we agreed that Guangxi Wuzhou Pharmaceuticals will be our exclusive supplier of VAL-083 for clinical trials and commercial sales, subject to Guangxi Wuzhou Pharmaceuticals obtaining and maintaining cGMP certification by the FDA, EMA or other applicable regulatory agencies, and Guangxi Wuzhou Pharmaceuticals being able to meet volumes ordered by us. The Company and Guangxi Wuzhou Pharmaceuticals will work together to ensure the product specifications meet global standards in order to accelerate international development and regulatory approval. Guangxi Wuzhou Pharmaceuticals will be our exclusive supplier of VAL-083 for clinical development and commercial sales, subject to its meeting and maintaining required regulatory certification. In accordance with this agreement, we plan to contract an established third party manufacturer for our Phase III clinical trials. We will continue to work with Guangxi Wuzhou Pharmaceuticals to work towards FDA compliance in order to potentially have them as our future supplier for global sales of VAL-083.

This Guangxi Agreement also provides us with certain exclusive commercial rights related to drug supply. Specifically, the Guangxi Agreement establishes an exclusive supply relationship between us and Guangxi Wuzhou Pharmaceuticals for the Chinese market and all markets outside China. Guangxi Wuzhou Pharmaceuticals agreed that it may not sell VAL-083 for markets outside of China to any other purchaser other than us. In addition, Guangxi Wuzhou Pharmaceuticals granted us a pre-emptive right in China (subject to our acceptance of proposed sales volume and prices) to purchase VAL-083 produced by Guangxi Wuzhou Pharmaceuticals.

Our collaboration with Guangxi Wuzhou Pharmaceuticals positions us with the potential to generate future revenue through product sales or royalties for its approved indications in China while we seek global approval in new indications.

Our strategy in China is to work in collaboration with Guangxi Wuzhou Pharmaceuticals and globally recognized clinical investigators to develop new clinical and non-clinical data in collaboration with leading cancer researchers. We believe these data, if favorable, will allow the repositioning and sales growth of VAL-083 in the China market under its approved indications and provide us with clinical proof-of-concept to support global development of VAL-083 for the treatment of hematologic cancers and lung cancer.

We and Guangxi Wuzhou Pharmaceuticals have formed a clinical advisory board to oversee clinical studies conducted in China. Under the terms of the Guangxi Agreement, Guangxi Wuzhou Pharmaceuticals will provide funding support for clinical trials conducted in China and we are responsible for development and commercialization. We anticipate establishing sales channels in China through a third-party marketing partner in collaboration with Guangxi Wuzhou Pharmaceuticals in order to obtain sales or royalty revenue from that market.

The term of the Guangxi Agreement (except as it relates to the exclusive rights in the China market) is indefinite, subject to termination upon written agreement of all parties, or if either party breaches any material term and fails to remedy such breach within 30 days of receipt of notice of the breach, or if any action to be taken thereunder is not agreed to by both parties, provided that such matter is referred to the chief executive officer of both parties, and they are unable to resolve such matter within 90 days. No payments have been made to date under the Guangxi Agreement.

The protection of intellectual property rights in China (where VAL-083 is manufactured pursuant to the Guangxi Agreement with the only manufacturer presently licensed by the CFDA to produce the product for the China market, and where VAL-083 is approved for the treatment of CML and lung cancer) is relatively weak compared to the United States, which may negatively affect our ability to generate revenue from VAL-083

Patents and Proprietary Rights

Our success will depend in part on our ability to protect our existing product candidate and the products we acquire or license by obtaining and maintaining a strong proprietary position. To develop and maintain our position, we intend to continue relying upon patent protection, orphan drug status, Hatch-Waxman exclusivity, trade secrets, know-how, continuing technological innovations and licensing opportunities.

We have filed patent applications claiming the use of, and improvements related to VAL-083. Our patent filings also include proposed treatment regimens, improvements to the manufacturing process, formulation and composition of the active pharmaceutical ingredient, and finished dosage forms of VAL-083. We are prosecuting our patent applications in the United States and other jurisdictions which we deem important for the potential commercial success of VAL-083.

Our patents and patent applications can be summarized in thirteen series as follows:

• Series I is generally directed to synthesis of VAL-083.

Patent or Patent Application No.	Title	Expiry
United States Patent No. 8,563,758	Method Of Synthesis Of Substituted Hexitols Such As Dianhydrogalactitol	2031
United States Patent No. 8,921,585	Method Of Synthesis Of Substituted Hexitols Such As Dianhydrogalactitol	2031
United States Patent No. 9,085,544	Method Of Synthesis Of Substituted Hexitols Such As Dianhydrogalactitol	2031
United States Patent Application Serial No.		
14/550,131	Method Of Synthesis Of Substituted Hexitols Such As Dianhydrogalactitol	
PCT Patent Application Serial No.	Method Of Synthesis Of Substituted Hexitols Such As Dianhydrogalactitol	
PCT/US2011/048032	National phase applications pending in the following countries: Brazil,	
	Canada, Chile, European Union and South Korea	2031
PCT Patent Application Serial No.	Method Of Synthesis Of Substituted Hexitols Such As Dianhydrogalactitol:	
PCT/US2011/048032	Patents granted in the following countries: Australia, China, Israel, Japan,	
	Mexico, Singapore	2031

 Series II is generally directed to use of VAL-083 to treat a range of diseases and conditions, including but not limited to malignancies.

Patent or Patent Application No.	Title	Expiry
United States Patent No. 9,066,918	Compositions And Methods To Improve The Therapeutic Benefit Of Suboptimally Administered Chemical Compounds Including Substituted	
	Hexitols Such As Dianhydrogalactitol And Diacetyldianhydrogalactitol	2031
United States Patent Application Serial No. 14/753,911	Compositions And Methods To Improve The Therapeutic Benefit Of Suboptimally Administered Chemical Compounds Including Substituted Hexitols Such As Dianhydrogalactitol And Diacetyldianhydrogalactitol	
PCT Patent Application Serial No. PCT/US2011/048031	Compositions And Methods To Improve The Therapeutic Benefit Of Suboptimally Administered Chemical Compounds Including Substituted Hexitols Such As Dianhydrogalactitol And Diacetyldianhydrogalactitol National phase applications pending in the following countries: Australia, Brazil, Canada, Chile, China, European Union, Israel, Japan, Mexico, Singapore and South Korea	2031

• Series III is generally directed to analytical methods for VAL-083.

Patent or Patent Application No.	Title	Expiry
United States Patent Application Serial No. 13/933,844	Improved Analytical Methods For Analyzing And Determining Impurities In Dianhydrogalactitol	
United States Patent Application Serial No. 14/380,924	Improved Analytical Methods For Analyzing And Determining Impurities In Dianhydrogalactitol	
United States Patent No. 9,029,164	Improved Analytical Methods For Analyzing And Determining Impurities In Dianhydrogalactitol	2033
PCT Patent Application Serial No. PCT/IB2013/000793	Improved Analytical Methods For Analyzing And Determining Impurities In Dianhydrogalactitol National phase applications pending in the following countries: Brazil, Canada, China, Chile, European Union, Hong Kong, Israel, Japan, Mexico, Singapore and South Korea	2033
PCT Patent Application Serial No. PCT/IB2013/000793	Improved Analytical Methods For Analyzing And Determining Impurities In Dianhydrogalactitol granted in Australia	2033
Patent or Patent Application No. United States Patent Application Serial No. 14/083,135	Title Improved Analytical Methods For Analyzing And Determining Impurities In Dianhydrogalactitol	Expiry
PCT Patent Application Serial No. PCT/US2014/066087	Improved Analytical Methods For Analyzing And Determining Impurities In Dianhydrogalactitol National phase applications have published in countries including: Canada	2034
	Additional Applications in Series III Not Yet Published	

• Series IV is generally directed to the use of VAL-083 to treat GBM or medulloblastoma.

Patent or Patent Application No.	Title	Expiry
United States Patent Application Serial No. 14/373,552	Use Of Substituted Hexitols Including Dianhydrogalactitol And Analogs To Treat Neoplastic Disease And Cancer Stem Cells Including Glioblastoma Multiforme And Medulloblastoma	
United States Patent Application Serial No. 14/245,738	Use Of Substituted Hexitols Including Dianhydrogalactitol And Analogs To Treat Neoplastic Disease And Cancer Stem Cells Including Glioblastoma Multiforme And Medulloblastoma	
PCT Patent Application Serial No. PCT/US2013/022505	Use Of Substituted Hexitols Including Dianhydrogalactitol And Analogs To Treat Neoplastic Disease And Cancer Stem Cells Including Glioblastoma Multiforme And Medulloblastoma National phase applications have published in countries including: Australia, Canada, China, European Union, Hong Kong, Israel, Japan, Mexico and South Korea	2033
	Additional Applications in Series IV Not Yet Published	

Series V is generally directed to the veterinary use of VAL-083.

Patent or Patent Application No.	Title	Expiry
United States Patent Application Serial No.	Veterinary Use Of Dianhydrogalactitol, Diacetyldianhydrogalactitol, And	
14/400,271	Dibromodulcitol To Treat Malignancies	

• Series VI is generally directed to the use of VAL-083 to treat tyrosine-kinase-inhibitor-resistant malignancies.

Patent or Patent Application No.	Title	Expiry
United States Patent Application Serial No.	Methods For Treating Tyrosine-Kinase-Inhibitor-Resistant Malignancies In	
14/409,909	Patients With Genetic Polymorphisms Or Ahi1 Dysregulations Or Mutations	
	Employing Dianhydrogalactitol, Diacetyldianhydrogalactitol,	
	Dibromodulcitol, Or Analogs Or Derivatives Thereof	
PCT Patent Application Serial No. PCT/US2013/047320	Methods For Treating Tyrosine-Kinase-Inhibitor-Resistant Malignancies In Patients With Genetic Polymorphisms Or Ahi1 Dysregulations Or Mutations Employing Dianhydrogalactitol, Diacetyldianhydrogalactitol, Dibromodulcitol, Or Analogs Or Derivatives Thereof National phase applications have published in countries including: Australia, Canada, China, European Union, Israel, Japan, Mexico, Singapore, South Korea and Taiwan	2033
	Additional Applications in Series VI Not Yet Published	

• Series VII is generally directed to the use of VAL-083 to treat recurrent malignant glioma and progressive secondary brain tumor.

Patent or Patent Application No.	Title	Expiry
United States Patent Application Serial No. 14/682,226	Use Of Dianhydrogalactitol And Analogs And Derivatives Thereof To Treat Recurrent Malignant Glioma Or Progressive Secondary Brain Tumor	
PCT Application Serial No. PCT/US2014/040461	Use Of Dianhydrogalactitol And Analogs And Derivatives Thereof To Treat Recurrent Malignant Glioma Or Progressive Secondary Brain Tumor National phase applications have published in countries including: Australia, Canada, China, Europe, Japan, Singapore, South Korea and Taiwan	2034
	Additional Applications in Series VII Not Yet Published	

• Series VIII is generally directed to the use of VAL-083 to treat non-small-cell lung cancer.

Patent or Patent Application No.	Title	Expiry
United States Patent Application Serial No. 14/710,240	Use of Dianhydrogalactitol and Analogs or Derivatives Thereof in Combination With Platinum-Containing Antineoplastic Agents to Treat Non Small-Cell Carcinoma of the Lung and Brain	
	Sman-Cen Caremonia of the Lung and Brain	
PCT Patent Application Serial No. PCT/US2015/024462	Use of Dianhydrogalactitol and Analogs or Derivatives Thereof in Combination With Platinum-Containing Antineoplastic Agents to Treat Non Small-Cell Carcinoma of the Lung and Brain	2035
	2	

• Series IX is generally directed to the use of VAL-083 to treat non-small-cell lung cancer.

Patent or Patent Application No.	Title	Expiry
PCT Patent Application Serial No.	Use of Dianhydrogalactitol and Analogs or Derivatives Thereof, Together	2035
PCT/US2015/059814	With Radiation, to Treat Non Small-Cell Carcinoma of the Lung and	
	Glioblastoma Multiforme and Suppress Proliferation of Cancer Stem Cells	

• Series X-XIII – Provisional U.S. patent applications

Patent or Patent Application No.	Title	Expiry
	Four provisional U.S. patent applications have been filed	

One of the inventors listed in our Series IX applications is an employee of the University of California, San Francisco. If a patent issues from that provisional application with a claim that the University of California employee conceived of, in whole or in part, then the Regents of the University of California will share ownership of any such patent with us. Our research agreements with the University of California address this issue by providing the Company with an exclusive option, for a limited period of time, to negotiate a royalty-bearing exclusive license for commercialization of the invention covered by that patent.

In addition to patent protection, we may also seek orphan drug status whenever it is available. If a product which has an orphan drug designation subsequently receives the first regulatory approval for the indication for which it has such designation, the product is entitled to orphan exclusivity, meaning that the applicable regulatory authority may not approve any other applications to market the same drug for the same indication, except in very limited circumstances, for a period of seven years in the U.S. and Canada, and 10 years in the E.U. Orphan drug designation does not prevent competitors from developing or marketing different drugs for the same indication or the same drug for a different clinical indication.

In February 2012, we announced that the FDA had granted orphan drug status to VAL-083 for the treatment of glioma. In January 2013, the EMA also granted orphan drug protection to VAL-083 for the treatment of glioma. In the spring of 2016, the FDA Office of Orphan Products Development granted orphan drug designations to VAL-083 for the treatment of ovarian cancer and medulloblastoma.

Under the Hatch-Waxman Amendments, newly approved drugs and indications benefit from a statutory period of non-patent marketing exclusivity. These amendments provide five-year data exclusivity to the first applicant to gain approval of an NDA for a new chemical entity, meaning that the FDA has not previously approved any other new drug containing the same active ingredient. The Hatch-Waxman Amendments prohibit the submission of an abbreviated new drug application, also known as an ANDA or generic drug application, during the five-year exclusive period if no patent is listed. If there is a patent listed and the ANDA applicant certifies that the NDA holder's listed patent for the product is invalid or will not be infringed, the ANDA can be submitted four years after NDA approval. Protection under the Hatch-Waxman Amendments will not prevent the filing or approval of another full NDA; however, the applicant would be required to conduct its own pre-clinical studies and adequate and well-controlled clinical trials to demonstrate safety and effectiveness. The Hatch-Waxman Amendments also provide three years of data exclusivity for the approval of NDAs with new clinical trials for previously approved drugs and supplemental NDAs, for example, for new indications, dosages or strengths of an existing drug, if new clinical investigations were conducted by or on behalf of the sponsor and were essential to the approval of the application. This three-year exclusivity covers only the new changes associated with the supplemental NDA and does not prohibit the FDA from approving ANDAs for drugs containing the original active ingredient. We intend to rely on the Hatch-Waxman Amendments for five years of data exclusivity for VAL-083.

We also rely on trade secret protection for our confidential and proprietary information. We believe that the substantial costs and resources required to develop technological innovations, such as the manufacturing processes associated with VAL-083, will help us to protect the competitive advantage of our product candidate.

The protection of intellectual property rights in China (where our clinical product candidate, VAL-083, is manufactured pursuant to a collaboration agreement with the only manufacturer presently licensed by the CFDA to produce the product for the China market, and where VAL-03 is approved for the treatment of CML and lung cancer) is relatively weak compared to the United States, which may negatively affect our ability to generate revenue from VAL-083 in China.

Our policy is to require our employees, consultants, outside scientific collaborators, sponsored researchers and other advisors to execute confidentiality agreements upon the commencement of employment or consulting relationships with us. These agreements provide that all confidential information developed or made known to the individual during the course of the individual's relationship with us is to be kept confidential and not disclosed to third parties except in specific circumstances. In the case of employees, the agreements provide that all inventions conceived by the individual shall be our exclusive property.

Government Regulation and Product Approval

Regulation by governmental authorities in the U.S. and other countries is a significant factor, affecting the cost and time of our research and product development activities, and will be a significant factor in the manufacture and marketing of any approved products. All of our products require regulatory approval by governmental agencies prior to commercialization. In particular, our products are subject to rigorous pre-clinical and clinical testing and other approval requirements by the FDA and similar regulatory authorities in other countries. Various statutes and regulations also govern or influence the manufacturing, safety, reporting, labeling, transport and storage, record keeping and marketing of our products. The lengthy process of seeking these approvals, and the subsequent compliance with applicable statutes and regulations, require the expenditure of substantial resources. Any failure by us to obtain, or any delay in obtaining, the necessary regulatory approvals could harm our business.

The regulatory requirements relating to the testing, manufacturing and marketing of our products may change from time to time and this may impact our ability to conduct clinical trials and the ability of independent investigators to conduct their own research with support from us.

The clinical development, manufacturing and marketing of our products are subject to regulation by various authorities in the U.S., the E.U. and other countries, including, in the U.S., the FDA, in Canada, Health Canada, and, in the E.U., the EMA. The Federal Food, Drug, and Cosmetic Act, the Public Health Service Act in the U.S. and numerous directives, regulations, local laws and guidelines in Canada and the E.U. govern the testing, manufacture, safety, efficacy, labeling, storage, record keeping, approval, advertising and promotion of our products. Product development and approval within these regulatory frameworks takes a number of years and involves the expenditure of substantial resources.

Regulatory approval will be required in all the major markets in which we seek to develop our products. At a minimum, approval requires the generation and evaluation of data relating to the quality, safety, and efficacy of an investigational product for its proposed use. The specific types of data required and the regulations relating to this data will differ depending on the territory, the drug involved, the proposed indication and the stage of development.

In general, new chemical entities are tested in animals until adequate evidence of safety is established to support the proposed clinical study protocol designs. Clinical trials for new products are typically conducted in three sequential phases that may overlap. In Phase I, the initial introduction of the pharmaceutical into either healthy human volunteers or patients with the disease (20 to 50 subjects), the emphasis is on testing for safety (adverse effects), dosage tolerance, metabolism, distribution, excretion and clinical pharmacology. Phase II involves studies in a limited patient population (50 to 200 patients) to determine the initial efficacy of the pharmaceutical for specific targeted indications, to determine dosage tolerance and optimal dosage and to identify possible adverse side effects and safety risks. Once a compound shows preliminary evidence of some effectiveness and is found to have an acceptable safety profile in Phase II evaluations, Phase III trials are undertaken to more fully evaluate clinical outcomes in a larger patient population in adequate and well-controlled studies designed to yield statistically sufficient clinical data to demonstrate efficacy and safety.

In the U.S., specific pre-clinical data, manufacturing and chemical data, as described above, need to be submitted to the FDA as part of an IND application, which, unless the FDA objects, will become effective 30 days following receipt by the FDA. Phase I studies in human volunteers may commence only after the application becomes effective. Prior regulatory approval for human healthy volunteer studies is also required in member states of the E.U. Currently, in each member state of the E.U., following successful completion of Phase I studies, data are submitted in summarized format to the applicable regulatory authority in the member state in respect of applications for the conduct of later Phase II studies. The regulatory authorities in the E.U. typically have between one and three months in which to raise any objections to the proposed study, and they often have the right to extend this review period at their discretion. In the U.S., following completion of Phase I studies, further submissions to regulatory authorities are necessary in relation to Phase II and III studies to update the existing IND. Authorities may require additional data before allowing the studies to commence and could demand that the studies be discontinued at any time if there are significant safety issues. In addition to the regulatory review, a study involving human subjects has to be approved by an independent body. The exact composition and responsibilities of this body will differ from country to country. In the U.S., for example, each study will be conducted under the auspices of an independent institutional review board at each institution at which the study is conducted. This board considers among other things, the design of the study, ethical factors, the privacy of protected health information as defined under the Health Insurance Portability and Accountability Act, the safety of the human subjects and the possible liability risk for the institution. Equivalent rules to protect subjects' rights and welfare apply in each member state of the E.U. where one or more independent ethics committees, which typically operate similarly to an institutional review board, will review the ethics of conducting the proposed research. Other regulatory authorities around the rest of the world have slightly differing requirements involving both the execution of clinical trials and the import/export of pharmaceutical products. It is our responsibility to ensure we conduct our business in accordance with the regulations of each relevant territory.

By leveraging existing pre-clinical and clinical data, we are seeking build upon an existing pre-clinical and clinical safety and efficacy database to accelerate our research. In addition, our focus on end-stage population which has no current treatment options, commercialization may be achieved in an accelerated manner. Approval by the FDA in this category generally has been based on objective response rates and duration of responses rather than demonstration of survival benefit. As a result, trials of drugs to treat end-stage refractory cancer indications have historically involved fewer patients and generally have been faster to complete than trials of drugs for other indications. We are aware that the FDA and other similar agencies are regularly reviewing the use of objective endpoints for commercial approval and that policy changes may impact the size of trials required for approval, timelines and expenditures significantly.

In order to gain marketing approval, we must submit a dossier to the relevant authority for review, which is known in the U.S. as an NDA and in the E.U. as a marketing authorization application, or MAA. The format is usually specific and laid out by each authority, although in general it will include information on the quality of the chemistry, manufacturing and pharmaceutical aspects of the product as well as the non-clinical and clinical data. Once the submitted NDA is accepted for filing by the FDA, it undertakes the review process that takes 10 months, unless an expedited priority review is granted which takes six months to complete. Approval can take several months to several years, if multiple 10-month review cycles are needed before final approval is obtained, if at all.

The approval process can be affected by a number of factors. The NDA may be approvable requiring additional pre-clinical, manufacturing data or clinical trials which may be requested at the end of the 10 month NDA review cycle, thereby delaying marketing approval until the additional data are submitted and may involve substantial unbudgeted costs. The regulatory authorities usually will conduct an inspection of relevant manufacturing facilities, and review manufacturing procedures, operating systems and personnel qualifications. In addition to obtaining approval for each product, in many cases each drug manufacturing facility must be approved. Further inspections may occur over the life of the product. An inspection of the clinical investigation sites by a competent authority may be required as part of the regulatory approval procedure. As a condition of marketing approval, the regulatory agency may require post-marketing surveillance to monitor for adverse effects or other additional studies as deemed appropriate. After approval for the initial indication, further clinical studies are usually necessary to gain approval for any additional indications. The terms of any approval, including labeling content, may be more restrictive than expected and could affect the marketability of a product.

The FDA offers a number of regulatory mechanisms that provide expedited or accelerated approval procedures for selected drugs in the indications on which we are focusing our efforts. These include accelerated approval under Subpart H of the agency's NDA approval regulations, fast track drug development procedures and priority review. At this time, we have not determined whether any of these approval procedures will apply to our current drug candidate.

The U.S., E.U. and other jurisdictions may grant orphan drug designation to drugs intended to treat a "rare disease or condition," which, in the U.S., is generally a disease or condition that affects no more than 200,000 individuals. In the E.U., orphan drug designation can be granted if: the disease is life threatening or chronically debilitating and affects no more than 50 in 100,000 persons in the E.U.; without incentive it is unlikely that the drug would generate sufficient return to justify the necessary investment; and no satisfactory method of treatment for the condition exists or, if it does, the new drug will provide a significant benefit to those affected by the condition. If a product that has an orphan drug designation subsequently receives the first regulatory approval for the indication for which it has such designation, the product is entitled to orphan exclusivity, meaning that the applicable regulatory authority may not approve any other applications to market the same drug for the same indication, except in very limited circumstances, for a period of seven years in the U.S. and 10 years in the E.U. Orphan drug designation does not prevent competitors from developing or marketing different drugs for the same indication or the same drug for different indications. Orphan drug designation must be requested before submitting an NDA or MAA. After orphan drug designation is granted, the identity of the therapeutic agent and its potential orphan use are publicly disclosed. Orphan drug designation does not convey an advantage in, or shorten the duration of, the review and approval process. However, this designation provides an exemption from marketing and authorization (NDA) fees.

We are also subject to numerous environmental and safety laws and regulations, including those governing the use and disposal of hazardous materials. The cost of compliance with and any violation of these regulations could have a material adverse effect on our business and results of operations. Although we believe that our safety procedures for handling and disposing of these materials comply with the standards prescribed by state and federal regulations, accidental contamination or injury from these materials may occur. Compliance with laws and regulations relating to the protection of the environment has not had a material effect on our capital expenditures or our competitive position. However, we are not able to predict the extent of government regulation, and the cost and effect thereof on our competitive position, which might result from any legislative or administrative action pertaining to environmental or safety matters.

Competition

The development and commercialization of new drugs is highly competitive and we may face competition from established pharmaceutical and biotechnology companies, as well as from academic institutions, government agencies and private and public research institutions worldwide.

Various products currently are marketed for the treatment of GBM and other cancers that we may target with our product candidate and a number of companies are developing new treatments. Companies also developing products for GBM include but are not limited to Celgene Corp., Celldex Therapeutics, Northwest Biotherapeutics, Inc., Immunocellular Therapeutics Ltd., and many major pharmaceutical companies. Our success will be based in part on our ability to build and actively manage a portfolio of drugs that addresses unmet medical needs and create value in patient therapy.

Many of our competitors have significantly greater financial resources and expertise in research and development, manufacturing, preclinical testing, conducting clinical trials, obtaining regulatory approvals and marketing approved products than we do. Smaller or earlystage companies may also prove to be significant competitors, particularly through collaborative arrangements with large and established companies. Our commercial opportunity will be reduced or eliminated if our competitors develop and commercialize products that are safer, more effective, have fewer side effects or are less expensive than products that we may develop. These third parties compete with us in recruiting and retaining qualified scientific and management personnel, establishing clinical trial sites and patient registration for clinical trials, as well as in acquiring technologies and technology licenses complementary to our programs or advantageous to our business.

We expect that our ability to compete effectively will depend upon our ability to:

• successfully and rapidly complete adequate and well-controlled clinical trials that demonstrate statistically significant safety and efficacy and to obtain all requisite regulatory approvals in a cost-effective manner;

- maintain a proprietary position for our manufacturing processes and other technology;
- produce our products in accordance with United States FDA and international regulatory guidelines;
- attract and retain key personnel; and
- build an adequate sales and marketing infrastructure for any approved products.

Failure to do one or more of these activities could have an adverse effect on our business, financial condition or results of operations.

Corporate History

DelMar Pharmaceuticals, Inc. (the "Company") is a Nevada corporation formed on June 24, 2009 under the name Berry Only Inc. Prior to the Reverse Acquisition (discussed below), Berry did not have any significant assets or operations. On January 21, 2013, the Company changed its name to DelMar Pharmaceuticals, Inc.

On January 25, 2013 (the "Closing Date"), the Company entered into and closed an exchange agreement (the "Exchange Agreement"), with DelMar (BC), 0959454 B.C. Ltd., a British Columbia corporation and a wholly-owned subsidiary of the Company ("Exchangeco"), and securityholders of DelMar (BC). Pursuant to the Exchange Agreement, (i) the Company issued 1,085,104 shares of common stock (the "Parent Shares") to the shareholders of DelMar (BC) who are United States residents (the "U.S. Holders") in exchange for the transfer to Exchangeco of all 1,085,104 outstanding common shares of DelMar (BC) held by the U.S. Holders, (ii) the shareholders of DelMar (BC) who are Canadian residents (the "Canadian Holders") received, in exchange for the transfer to Exchangeco of all 2,182,396 outstanding common shares of DelMar (BC) held by the Canadian Holders, 2,182,396 exchangeable shares (the "Exchangeable Shares") of Exchangeco, and (iii) outstanding warrants to purchase 3,360,000 common shares of DelMar (BC) and outstanding options to purchase 1,020,000 common shares of DelMar (BC) were deemed to be amended such that, rather than entitling the holder to acquire common shares of DelMar (BC), such options and warrants (as amended, the "Exchange Agreement Warrants") will entitle the holders to acquire shares of common stock of the Company. The Canadian Holders will be entitled to require Exchangeco to redeem (or, at the option of the Company or Callco, to have the Company or Callco purchase) the Exchangeable Shares, and upon such redemption or purchase to receive an equal number of shares of common stock of the Company.

Effective on the Closing Date, pursuant to the Exchange Agreement, DelMar (BC) became (indirectly through Exchangeco) a wholly-owned subsidiary of the Company. The acquisition of DelMar (BC) is treated as a reverse acquisition (the "Reverse Acquisition"), and the business of DelMar (BC) became the business of the Company. At the time of the Reverse Acquisition, Berry was not engaged in any active business

On May 20, 2016, the Company effected a 1-for-4 reverse split of its common stock. All share amounts in this report give effect to the reverse split unless otherwise indicated.

Research and Development

During the year ended June 30, 2016, we recognized \$3,360,878 in research and development expenses.

Employees

We have four full-time employees and retain the services of approximately 15 persons on an independent contractor/consultant and contract-employment basis. As such, we currently operate in a "virtual" corporate structure in order to minimize fixed personnel costs. Over time, we plan to establish a base of full time employees and corporate infrastructure.

Item 1A. Risk Factors

An investment in the Company's common stock involves a high degree of risk. In determining whether to purchase the Company's common stock, an investor should carefully consider all of the material risks described below, together with the other information contained in this report before making a decision to purchase the Company's securities. An investor should only purchase the Company's securities if he or she can afford to suffer the loss of his or her entire investment.

Risks Related to Our Business

Our independently audited June 30, 2016 consolidated financial statements contain liquidity risk disclosure.

Our audited financial statements for the fiscal year ended June 30, 2016, include an explanatory paragraph regarding our liquidity risk. We do not have the prospect of achieving revenues in the near future and we will require additional funding to maintain our research and development projects and for general operations. There is a great degree of uncertainty with respect to the expenses we will incur in executing our business plan. In addition, we have not begun to commercialize or generate revenues from our product candidate.

Consequently, management is pursuing various financing alternatives to fund the Company's operations so it can continue as a going concern in the medium to longer term. During the year ended June 30, 2016, the Company completed a convertible preferred share private placement for gross proceeds of approximately \$7.2 million. In addition, subsequent to June 30, 2016 we received \$257,110 in gross proceeds from the exercise of warrants. We believe, based on our current estimates, that we will be able to fund our operations beyond the next twelve months.

There is no assurance that our cost estimates will prove to be accurate or that unforeseen events, problems or delays will not occur that would require us to seek additional debt and/or equity funding. Our ability to meet our obligations and continue the research and development of our product candidate is dependent on our ability to continue to raise adequate financing. There can be no assurance that such financing will be available to the us in the amount required at any time or for any period or, if available, that it can be obtained on terms satisfactory to us. We may tailor our drug candidate development program based on the amount of funding the Company raises.

We have a limited operating history and a history of operating losses, and expect to incur significant additional operating losses.

We are an early stage company and there is limited historical financial information upon which to base an evaluation of our performance. Our prospects must be considered in light of the uncertainties, risks, expenses, and difficulties frequently encountered by companies in their early stages of operations. We expect to incur substantial additional net expenses over the next several years as our research, development and commercial activities increase. The amount of future losses and when, if ever, we will achieve profitability are uncertain. Our ability to generate revenue and achieve profitability will depend on, among other things, successful completion of the preclinical and clinical development of our product candidate; obtaining necessary regulatory approvals from the FDA and international regulatory agencies; successful manufacturing, sales and marketing arrangements; and raising sufficient funds to finance our activities. If we are unsuccessful at some or all of these undertakings, our business, prospects and results of operations may be materially adversely affected.

Raising additional capital may cause dilution to our stockholders, restrict our operations or require us to relinquish rights to technologies or product candidates.

Until such time, if ever, as we can generate substantial product revenues, we expect to finance our cash needs through a combination of public or private equity offerings, debt financings and/or license and development agreements with collaboration partners. We do not have any committed external source of funds. To the extent that we raise additional capital through the sale of equity or convertible debt securities, then-existing stockholders' interests may be materially diluted, and the terms of such securities could include liquidation or other preferences that adversely their rights as common stockholders. Debt financing and preferred equity financing, if available, may involve agreements that include restrictive covenants that limit our ability to take specified actions, such as incurring additional debt, making capital expenditures or declaring dividends. In addition, debt financing would result in fixed payment obligations.

If we raise funds through collaborations, strategic partnerships or marketing, distribution or licensing arrangements with third parties, we may have to relinquish valuable rights to our technologies, future revenue streams, research programs or product candidates or grant licenses on terms that may not be favorable to us. If we are unable to raise additional funds through equity or debt financings when needed, we may be required to delay, limit, reduce or terminate our product development or future commercialization efforts or grant rights to develop and market product candidates that we would otherwise prefer to develop and market ourselves.

We are an early-stage company and may never achieve commercialization of our candidate products or profitability.

We are at an early stage of development and commercialization of our technologies and product candidate. We have not yet begun to market any products and, accordingly, have not begun or generate revenues from the commercialization of our product. Our product will require significant additional clinical testing and investment prior to commercialization. A commitment of substantial resources by ourselves and, potentially, our partners to conduct time-consuming research and clinical trials will be required if we are to complete the development of our product candidate. There can be no assurance that our product candidate will meet applicable regulatory standards, obtain required regulatory approvals, be capable of being produced in commercial quantities at reasonable costs or be successfully marketed. Our product candidate is not expected to be commercially available for several years, if at all.

We are currently focused on the development of a single product candidate.

Our product development efforts are currently focused on a single product, VAL-083, for which we are researching multiple indications. If VAL-083 fails to achieve clinical endpoints or exhibits unanticipated toxicity or if a superior product is developed by a competitor, our prospects for obtaining regulatory approval and commercialization may be negatively impacted. In the long term, we hope to establish a pipeline of product candidates, and we have identified additional product candidates that we may be able to acquire or license in the future. However, at this time we do not have any formal agreements granting us any rights to such additional product candidates.

Even if we are able to commercialize any product candidate that we develop, the product may become subject to unfavorable pricing regulations, third party payor reimbursement practices or healthcare reform initiatives that could harm our business.

The commercial success of our product candidate will depend substantially, both domestically and abroad, on the extent to which the costs of our product candidate will be paid by health maintenance, managed care, pharmacy benefit and similar healthcare management organizations, or reimbursed by government health administration authorities (such as Medicare and Medicaid), private health coverage insurers and other third party payors. If reimbursement is not available, or is available only to limited levels, we may not be able to successfully commercialize our product candidate. Even if coverage is provided, the approved reimbursement amount may not be high enough to allow us to establish and maintain pricing sufficient to realize a meaningful return on our investment.

There is significant uncertainty related to third party payor coverage and reimbursement of newly approved drugs. Marketing approvals, pricing and reimbursement for new drug products vary widely from country to country. Some countries require approval of the sale price of a drug before it can be marketed. In many countries, the pricing review period begins after marketing or product licensing approval is granted. In some non-U.S. markets, prescription pharmaceutical pricing remains subject to continuing governmental control even after initial approval is granted. As a result, we might obtain marketing approval for a product in a particular country, but then be subject to price regulations that delay commercial launch of the product, possibly for lengthy time periods, which may negatively impact the revenues we are able to generate from the sale of the product in that country. Adverse pricing limitations may hinder our ability to recoup our investment in one or more product candidates, even if our product candidates obtain marketing approval.

Our ability to commercialize VAL-083 or any other product candidate will depend in part on the extent to which coverage and reimbursement for these products and related treatments will be available from government health administration authorities, private health insurers and other organizations. Government authorities and third party payors, such as private health insurers and health maintenance organizations, decide which medications they will cover and establish reimbursement levels. The healthcare industry is acutely focused on cost containment, both in the United States and elsewhere. Government authorities and third party payors have attempted to control costs by limiting coverage and the amount of reimbursement for particular medications, which could affect our ability to sell our product candidate profitably. These payors may not view our products, if any, as cost-effective, and coverage and reimbursement may not be available to our customers, or may not be sufficient to allow our products, if any, to be marketed on a competitive basis. Cost-control initiatives could cause us to decrease the price we might establish for products, which could result in lower than anticipated product revenues. If the prices for our products, if any, decrease or if governmental and other third party payors do not provide adequate coverage or reimbursement, our prospects for revenue and profitability will suffer.

There may also be delays in obtaining coverage and reimbursement for newly approved drugs, and coverage may be more limited than the indications for which the drug is approved by the FDA or comparable non-U.S. regulatory authorities. Moreover, eligibility for reimbursement does not imply that any drug will be paid for in all cases or at a rate that covers our costs, including research, development, manufacture, sale and distribution. Reimbursement rates may vary, by way of example, according to the use of the drug and the clinical setting in which it is used. Reimbursement rates may also be based on reimbursement levels already set for lower cost drugs or may be incorporated into existing payments for other services.

In addition, increasingly, third party payors are requiring higher levels of evidence of the benefits and clinical outcomes of new technologies and are challenging the prices charged. We cannot be sure that coverage will be available for any product candidate that we, or they, commercialize and, if available, that the reimbursement rates will be adequate. Further, the net reimbursement for drug products may be subject to additional reductions if there are changes to laws that presently restrict imports of drugs from countries where they may be sold at lower prices than in the United States. An inability to promptly obtain coverage and adequate payment rates from both government-funded and private payors for any our product candidates for which we obtain marketing approval could have a material adverse effect on our operating results, our ability to raise capital needed to commercialize products and our overall financial condition.

We are dependent on obtaining certain patents and protecting our proprietary rights.

Our success will depend, in part, on our ability to obtain patents, maintain trade secret protection and operate without infringing on the proprietary rights of third parties or having third parties circumvent our rights. We have filed and are actively pursuing patent applications for our products. The patent positions of biotechnology, biopharmaceutical and pharmaceutical companies can be highly uncertain and involve complex legal and factual questions. Thus, there can be no assurance that any of our patent applications will result in the issuance of patents, that we will develop additional proprietary products that are patentable, that any patents issued to us or those that already have been issued will provide us with any competitive advantages or will not be challenged by any third parties, that the patents of others will not impede our ability to do business or that third parties will not be able to circumvent our patents. Furthermore, there can be no assurance that others will not independently develop similar products, duplicate any of our products not under patent protection, or, if patents are issued to us, design around the patented products we developed or will develop.

We may be required to obtain licenses from third parties to avoid infringing patents or other proprietary rights. No assurance can be given that any licenses required under any such patents or proprietary rights would be made available, if at all, on terms we find acceptable. If we do not obtain such licenses, we could encounter delays in the introduction of products or could find that the development, manufacture or sale of products requiring such licenses could be prohibited.

A number of pharmaceutical, biopharmaceutical and biotechnology companies and research and academic institutions have developed technologies, filed patent applications or received patents on various technologies that may be related to or affect our business. Some of these technologies, applications or patents may conflict with our technologies or patent applications. Such conflict could limit the scope of the patents, if any, that we may be able to obtain or result in the denial of our patent applications. In addition, if patents that cover our activities are issued to other companies, there can be no assurance that we would be able to obtain licenses to these patents at a reasonable cost or be able to develop or obtain alternative technology. If we do not obtain such licenses, we could encounter delays in the introduction of products, or could find that the development, manufacture or sale of products requiring such licenses could be prohibited. In addition, we could incur substantial costs in defending ourselves in suits brought against us on patents it might infringe or in filing suits against others to have such patents declared invalid.

Patent applications in the U.S. are maintained in secrecy and not published if either: i) the application is a provisional application or, ii) the application is filed and we request no publication, and certify that the invention disclosed "has not and will not" be the subject of a published foreign application. Otherwise, U.S. applications or foreign counterparts, if any, publish 18 months after the priority application has been filed. Since publication of discoveries in the scientific or patent literature often lag behind actual discoveries, we cannot be certain that we or any licensor were the first creator of inventions covered by pending patent applications or that we or such licensor was the first to file patent applications for such inventions. Moreover, we might have to participate in interference proceedings declared by the U.S. Patent and Trademark Office to determine priority of invention, which could result in substantial cost to us, even if the eventual outcome were favorable to us. There can be no assurance that our patents, if issued, would be held valid or enforceable by a court or that a competitor's technology or product would be found to infringe such patents.

Moreover, we may be subject to third party preissuance submissions of prior art to the USPTO, or become involved in opposition, derivation, reexamination, *inter partes* review, post-grant review or interference proceedings challenging our patent rights or the patent rights of others. An adverse determination in any such submission, proceeding or litigation could reduce the scope of, or invalidate, our patent rights, allow third parties to commercialize our technology or products and compete directly with us, without payment to us, or result in our inability to manufacture or commercialize products without infringing third party patent rights.

Even if our patent applications issue as patents, they may not issue in a form that will provide us with any meaningful protection, prevent competitors from competing with us, or otherwise provide us with any competitive advantage. Our competitors may be able to circumvent our patents by developing similar or alternative technologies or products in a non-infringing manner.

The issuance of a patent is not conclusive as to its inventorship, scope, validity or enforceability, and our patents may be challenged in courts or patent offices in the United States and abroad. Such challenges may result in loss of exclusivity or freedom to operate, or in patent claims being narrowed, invalidated or held unenforceable, in whole or in part, which could limit our ability to stop others from using or commercializing similar or identical technology and products, or limit the duration of the patent protection of our technology and products. Given the amount of time required for the development, testing and regulatory review of new product candidates, patents protecting such candidates might expire before or shortly after such candidates are commercialized. As a result, our owned and licensed patent portfolio may not provide us with sufficient rights to exclude others from commercializing products similar or identical to ours.

In addition, the protection of intellectual property rights in China (where our clinical product candidate, VAL-083, is manufactured pursuant to a collaboration agreement with the only manufacturer presently licensed by the China Food and Drug Administration to produce the product for the China market, and where VAL-083 is approved for the treatment of CML and lung cancer) is relatively weak compared to the United States, which may negatively affect our ability to generate royalty revenue from sales of VAL-083 in China.

Much of our know-how and technology may not be patentable. To protect our rights, we require employees, consultants, advisors and collaborators to enter into confidentiality agreements. There can be no assurance, however, that these agreements will provide meaningful protection for our trade secrets, know-how or other proprietary information in the event of any unauthorized use or disclosure. Further, our business may be adversely affected by competitors who independently develop competing technologies, especially if we obtain no, or only narrow, patent protection.

Recent patent reform legislation could increase the uncertainties and costs surrounding the prosecution of our patent applications and the enforcement or defense of our issued patents.

On September 16, 2011, the Leahy-Smith America Invents Act, or the Leahy-Smith Act, was signed into law. The Leahy-Smith Act includes a number of significant changes to United States patent law. The Leahy-Smith Act includes provisions that affect the way patent applications are prosecuted and affect patent litigation. The United States Patent and Trademark Office, or PTO, recently developed new regulations and procedures to govern administration of the Leahy-Smith Act. However, many of the substantive changes to patent law associated with the Leahy-Smith Act, and in particular, the first to file provisions, only became effective on March 16, 2013. Accordingly, it is not clear what, if any, impact the Leahy-Smith Act will have on the operation of our business. However, the Leahy-Smith Act and its implementation could increase the uncertainties and costs surrounding the prosecution of our patent applications and the enforcement or defense of our issued patents, all of which could have a material adverse effect on our business and financial condition.

We may be unable to protect our patents and proprietary rights.

Our future success will depend to a significant extent on our ability to:

- obtain and keep patent protection for our products and technologies on an international basis;
- enforce our patents to prevent others from using our inventions;
- maintain and prevent others from using our trade secrets; and
- operate and commercialize products without infringing on the patents or proprietary rights of others.

We can provide no assurance that our patent rights will afford any competitive advantages and these rights may be challenged or circumvented by third parties. Further, patents may not be issued on any of our pending patent applications in the U.S. or abroad. Because of the extensive time required for development, testing and regulatory review of a product candidate, it is possible that before a product candidate can be commercialized, any related patent may expire, or remain in existence for only a short period following commercialization, reducing or eliminating any advantage of the patent.

If we sue others for infringing our patents, a court may determine that such patents are invalid or unenforceable. Even if the validity of our patent rights is upheld by a court, a court may not prevent the alleged infringement of our patent rights on the grounds that such activity is not covered by our patent claims.

In addition, third parties may sue us for infringing their patents. In the event of a successful claim of infringement against us, we may be required to:

- defend litigation or administrative proceedings;
- pay substantial damages;
- stop using our technologies and methods;
- stop certain research and development efforts;
- develop non-infringing products or methods; and
- obtain one or more licenses from third parties.

If required, we can provide no assurance that we will be able to obtain such licenses on acceptable terms, or at all. If we are sued for infringement, we could encounter substantial delays in development, manufacture and commercialization of our product candidates. Any litigation, whether to enforce our patent rights or to defend against allegations that we infringe third party rights, will be costly, time consuming, and may distract management from other important tasks.

As is commonplace in the biotechnology and pharmaceutical industry, we employ individuals who were previously employed at other biotechnology or pharmaceutical companies, including our competitors or potential competitors. To the extent our employees are involved in research areas which are similar to those areas in which they were involved at their former employers, we may be subject to claims that such employees and/or we have inadvertently or otherwise used or disclosed the alleged trade secrets or other proprietary information of the former employers. Litigation may be necessary to defend against such claims, which could result in substantial costs and be a distraction to management and which may have a material adverse effect on us, even if we are successful in defending such claims.

We are subject to various government regulations.

The manufacture and sale of human therapeutic and diagnostic products in the U.S., Canada and foreign jurisdictions are governed by a variety of statutes and regulations. These laws require approval of manufacturing facilities, controlled research and testing of products and government review and approval of a submission containing manufacturing, preclinical and clinical data in order to obtain marketing approval based on establishing the safety and efficacy of the product for each use sought, including adherence to current cGMP during production and storage, and control of marketing activities, including advertising and labeling.

The product we are currently developing will require significant development, preclinical and clinical testing and investment of substantial funds prior to its commercialization. The process of obtaining required approvals can be costly and time-consuming, and there can be no assurance that future products will be successfully developed and will prove to be safe and effective in clinical trials or receive applicable regulatory approvals. Markets other than the U.S. and Canada have similar restrictions. Potential investors and shareholders should be aware of the risks, problems, delays, expenses and difficulties which we may encounter in view of the extensive regulatory environment which controls our business.

We may request priority review for our product candidate in the future. The FDA may not grant priority review for our product candidate. Moreover, even if the FDA designated such product for priority review, that designation may not lead to a faster regulatory review or approval process and, in any event, would not assure FDA approval.

We may be eligible for priority review designation for our product candidate if the FDA determines such product candidate offers major advances in treatment or provides a treatment where no adequate therapy exists. A priority review designation means that the goal for the FDA to review an application is six months, rather than the standard review period of ten months. The FDA has broad discretion with respect to whether or not to grant priority review status to a product candidate, so even if we believe a particular product candidate is eligible for such designation or status, the FDA may decide not to grant it. Thus, while the FDA has granted priority review to other oncology disease products, our product candidate, should we determine to seek priority review, may not receive similar designation. Moreover, even if our product candidate is designated for priority review, such a designation does not necessarily mean a faster regulatory review process or necessarily confer any advantage with respect to approval compared to conventional FDA procedures. Receiving priority review from the FDA does not guarantee approval within an accelerated timeline or thereafter.

We believe we may in some instances be able to secure approval from the FDA or comparable non-U.S. regulatory authorities to use accelerated development pathways. If we are unable to obtain such approval, we may be required to conduct additional preclinical studies or clinical trials beyond those that we contemplate, which could increase the expense of obtaining, and delay the receipt of, necessary marketing approvals.

We anticipate that we may seek an accelerated approval pathway for our product candidate. Under the accelerated approval provisions in the Federal Food, Drug, and Cosmetic Act, or FDCA, and the FDA's implementing regulations, the FDA may grant accelerated approval to a product designed to treat a serious or life-threatening condition that provides meaningful therapeutic benefit over available therapies upon a determination that the product has an effect on a surrogate endpoint or intermediate clinical endpoint that is reasonably likely to predict clinical benefit. The FDA considers a clinical benefit to be a positive therapeutic effect that is clinically meaningful in the context of a given disease, such as irreversible morbidity or mortality. For the purposes of accelerated approval, a surrogate endpoint is a marker, such as a laboratory measurement, radiographic image, physical sign, or other measure that is thought to predict clinical benefit, but is not itself a measure of clinical benefit. An intermediate clinical endpoint is a clinical endpoint that can be measured earlier than an effect on irreversible morbidity or mortality that is reasonably likely to predict an effect on irreversible morbidity or mortality or other clinical benefit. The accelerated approval pathway may be used in cases in which the advantage of a new drug over available therapy may not be a direct therapeutic advantage, but is a clinically important improvement from a patient and public health perspective. If granted, accelerated approval is usually contingent on the sponsor's agreement to conduct, in a diligent manner, additional post-approval confirmatory studies to verify and describe the drug's clinical benefit. If such post-approval studies fail to confirm the drug's clinical benefit, the FDA may withdraw its approval of the drug.

Prior to seeking such accelerated approval, we will seek feedback from the FDA and will otherwise evaluate our ability to seek and receive such accelerated approval. There can also be no assurance that after our evaluation of the feedback and other factors we will decide to pursue or submit a Biologics License Application, or BLA, or a New Drug Application, or NDA, for accelerated approval or any other form of expedited development, review or approval. Similarly, there can be no assurance that after subsequent FDA feedback that we will continue to pursue or apply for accelerated approval or any other form of expedited development, review or approval, even if we initially decide to do so. Furthermore, if we decide to submit an application for accelerated approval or under another expedited regulatory designation (e.g., breakthrough therapy designation), there can be no assurance that such submission or application will be accepted or that any expedited development, review or approval will be granted on a timely basis, or at all. The FDA or other non-U.S. authorities could also require us to conduct further studies prior to considering our application or granting approval of any type. A failure to obtain accelerated approval or any other form of expedited development, review or approval for any of our product candidates that we determine to seek accelerated approval for would result in a longer time period to commercialization of such product candidate, could increase the cost of development of such product candidate and could harm our competitive position in the marketplace.

We have conducted, and may in the future conduct, clinical trials for certain of our product candidate at sites outside the United States, and the FDA may not accept data from trials conducted in such locations.

We have conducted and may in the future choose to conduct one or more of our clinical trials outside the United States. Although the FDA may accept data from clinical trials conducted outside the United States, acceptance of this data is subject to certain conditions imposed by the FDA. For example, the clinical trial must be well designed and conducted and performed by qualified investigators in accordance with ethical principles. The trial population must also adequately represent the U.S. population, and the data must be applicable to the U.S. population and U.S. medical practice in ways that the FDA deems clinically meaningful. Generally, the patient population for any clinical trials conducted outside of the United States must be representative of the population for whom we intend to seek approval in the United States. In addition, while these clinical trials are subject to the applicable local laws, FDA acceptance of the data will be dependent upon its determination that the trials also complied with all applicable U.S. laws and regulations. There can be no assurance that the FDA will accept data from trials conducted outside of the United States. If the FDA does not accept the data from any of our clinical trials that we determine to conduct outside the United States, it would likely result in the need for additional trials, which would be costly and time-consuming and delay or permanently halt our development of the product candidate.

In addition, the conduct of clinical trials outside the United States could have a significant impact on us. Risks inherent in conducting international clinical trials include:

- foreign regulatory requirements that could restrict or limit our ability to conduct our clinical trials;
- administrative burdens of conducting clinical trials under multiple foreign regulatory schema;
- foreign exchange fluctuations; and
- diminished protection of intellectual property in some countries.

If clinical trials of our product candidate fail to demonstrate safety and efficacy to the satisfaction of the FDA and comparable non-U.S. regulators, we may incur additional costs or experience delays in completing, or ultimately be unable to complete, the development and commercialization of our product candidate.

We are not permitted to commercialize, market, promote or sell any product candidate in the United States without obtaining marketing approval from the FDA. Comparable non-U.S. regulatory authorities, such as the EMA, impose similar restrictions. We may never receive such approvals. We must complete extensive preclinical development and clinical trials to demonstrate the safety and efficacy of our product candidate in humans before we will be able to obtain these approvals.

Clinical testing is expensive, difficult to design and implement, can take many years to complete and is inherently uncertain as to outcome. We have not previously submitted a BLA or an NDA to the FDA or similar drug approval filings to comparable non-U.S. regulatory authorities for any product candidate.

Any inability to successfully complete preclinical and clinical development could result in additional costs to us and impair our ability to generate revenues from product sales, regulatory and commercialization milestones and royalties. In addition, if (1) we are required to conduct additional clinical trials or other testing of our product candidate beyond the trials and testing that we contemplate, (2) we are unable to successfully complete clinical trials of our product candidate or other testing, (3) the results of these trials or tests are unfavorable, uncertain or are only modestly favorable, or (4) there are unacceptable safety concerns associated with our product candidate, we, in addition to incurring additional costs, may:

- be delayed in obtaining marketing approval for our product candidates;
- not obtain marketing approval at all;
- obtain approval for indications or patient populations that are not as broad as we intended or desired;
- obtain approval with labeling that includes significant use or distribution restrictions or significant safety warnings, including boxed warnings;
- be subject to additional post-marketing testing or other requirements; or
- be required to remove the product from the market after obtaining marketing approval.

If we experience any of a number of possible unforeseen events in connection with clinical trials of our product candidate, potential marketing approval or commercialization of our product candidate could be delayed or prevented.

We may experience numerous unforeseen events during, or as a result of, clinical trials that could delay or prevent marketing approval of our product candidate, including:

- clinical trials of our product candidate may produce unfavorable or inconclusive results;
- we may decide, or regulators may require us, to conduct additional clinical trials or abandon product development programs;
- the number of patients required for clinical trials of our product candidate may be larger than we anticipate, patient enrollment in
 these clinical trials may be slower than we anticipate or participants may drop out of these clinical trials at a higher rate than we
 anticipate;
- data safety monitoring committees may recommend suspension, termination or a clinical hold for various reasons, including concerns about patient safety;
- regulators or IRBs may suspend or terminate the trial or impose a clinical hold for various reasons, including noncompliance with regulatory requirements or concerns about patient safety;
- patients with serious, life-threatening diseases included in our clinical trials may die or suffer other adverse medical events for reasons that may not be related to our product candidate;
- participating patients may be subject to unacceptable health risks;

- patients may not complete clinical trials due to safety issues, side effects, or other reasons;
- changes in regulatory requirements and guidance may occur, which require us to amend clinical trial protocols to reflect these changes;
- our third party contractors, including those manufacturing our product candidate or components or ingredients thereof or conducting clinical trials on our behalf, may fail to comply with regulatory requirements or meet their contractual obligations to us in a timely manner or at all;
- regulators or institutional review boards, or IRBs may not authorize us or our investigators to commence a clinical trial or conduct a clinical trial at a prospective trial site;
- we may experience delays in reaching or fail to reach agreement on acceptable clinical trial contracts or clinical trial protocols with prospective trial sites;
- patients who enroll in a clinical trial may misrepresent their eligibility to do so or may otherwise not comply with the clinical trial
 protocol, resulting in the need to drop the patients from the clinical trial, increase the needed enrollment size for the clinical trial or
 extend the clinical trial's duration;
- we may have to suspend or terminate clinical trials of our product candidate for various reasons, including a finding that the
 participants are being exposed to unacceptable health risks, undesirable side effects or other unexpected characteristics of a product
 candidate;
- regulators or IRBs may require that we or our investigators suspend or terminate clinical research for various reasons, including
 noncompliance with regulatory requirements or their respective standards of conduct, a finding that the participants are being
 exposed to unacceptable health risks, undesirable side effects or other unexpected characteristics of the product candidate or
 findings of undesirable effects caused by a chemically or mechanistically similar drug or drug candidate;
- the FDA or comparable non-U.S. regulatory authorities may disagree with our clinical trial design or our interpretation of data from preclinical studies and clinical trials;
- the FDA or comparable non-U.S. regulatory authorities may fail to approve or subsequently find fault with the manufacturing processes or facilities of third party manufacturers with which we enter into agreements for clinical and commercial supplies;
- the supply or quality of raw materials or manufactured product candidate or other materials necessary to conduct clinical trials of
 our product candidate may be insufficient, inadequate, delayed, or not available at an acceptable cost, or we may experience
 interruptions in supply; and
- the approval policies or regulations of the FDA or comparable non-U.S. regulatory authorities may significantly change in a manner rendering our clinical data insufficient to obtain marketing approval.

Product development costs for us will increase if we experience delays in testing or pursuing marketing approvals and we may be required to obtain additional funds to complete clinical trials and prepare for possible commercialization of our product candidate. We do not know whether any preclinical tests or clinical trials will begin as planned, will need to be restructured or will be completed on schedule, or at all. Significant preclinical or clinical trial delays also could shorten any periods during which we may have the exclusive right to commercialize our product candidate or allow our competitors to bring products to market before we do and impair our ability to successfully commercialize our product candidate and may harm our business and results of operations. In addition, many of the factors that cause, or lead to, clinical trial delays may ultimately lead to the denial of marketing approval of our product candidate.

If we experience delays or difficulties in the enrollment of patients in clinical trials, we may not achieve our clinical development on our anticipated timeline, or at all, and our receipt of necessary regulatory approvals could be delayed or prevented.

We may not be able to initiate or continue clinical trials for VAL-083 or any other product candidate if we are unable to locate and enroll a sufficient number of eligible patients to participate in clinical trials. Patient enrollment is a significant factor in the timing of clinical trials, and is affected by many factors, including:

- the size and nature of the patient population;
- the severity of the disease under investigation;
- the proximity of patients to clinical sites;
- the eligibility criteria for the trial;
- the design of the clinical trial;
- efforts to facilitate timely enrollment;
- competing clinical trials; and
- clinicians' and patients' perceptions as to the potential advantages and risks of the drug being studied in relation to other available
 therapies, including any new drugs that may be approved for the indications we are investigating.

Our inability to enroll a sufficient number of patients for our clinical trials could result in significant delays or may require us to abandon one or more clinical trials altogether. Enrollment delays in our clinical trials may result in increased development costs for our product candidate, delay or halt the development of and approval processes for our product candidate and jeopardize our ability to achieve our clinical development timeline and goals, including the dates by which we will commence, complete and receive results from clinical trials. Enrollment delays may also delay or jeopardize our ability to commence sales and generate revenues from our product candidate. Any of the foregoing could cause the value of the Company to decline and limit our ability to obtain additional financing, if needed.

Positive results in previous clinical trials of VAL-083 may not be replicated in future clinical trials, which could result in development delays or a failure to obtain marketing approval.

Positive results in previous clinical studies of VAL-083 may not be predictive of similar results in future clinical trials. Also, interim results during a clinical trial do not necessarily predict final results. A number of companies in the pharmaceutical and biotechnology industries have suffered significant setbacks in late-stage clinical trials even after achieving promising results in early-stage development. Accordingly, the results from the completed preclinical studies and clinical trials for VAL-083 may not be predictive of the results we may obtain in later stage trials. Our clinical trials may produce negative or inconclusive results, and we may decide, or regulators may require us, to conduct additional clinical trials. Moreover, clinical data are often susceptible to varying interpretations and analyses, and many companies that believed their product candidates performed satisfactorily in preclinical studies and clinical trials have nonetheless failed to obtain FDA or EMA, or other regulatory agency, approval for their products.

FDA approval of VAL-083 may be denied.

There can be no assurance that the FDA will ultimately approve our NDA. The FDA may deny approval of VAL-083 for many reasons, including:

- we may be unable to demonstrate to the satisfaction of the FDA that VAL-083 is safe and effective for its intended uses;
- the FDA may disagree with our interpretation of data from the clinical trials;

- we may be unable to demonstrate that any clinical or other benefits of VAL-083 outweigh any safety or other perceived risks; or
- we may not be able to successfully address any other issues raised by the FDA.

If VAL-083 fails to receive FDA approval, our business and prospects will be materially adversely impacted.

We expect to rely on orphan drug status to develop and commercialize our product candidate, but our orphan drug designations may not confer marketing exclusivity or other expected commercial benefits as anticipated.

Market exclusivity afforded by orphan drug designation is generally offered as an incentive to drug developers to invest in developing and commercializing products for unique diseases that impact a limited number of patients. The FDA may grant orphan drug designation to drugs intended to treat a rare disease or condition, which is generally a disease or condition that affects fewer than 200,000 individuals in the United States. Qualification to maintain orphan drug status is generally monitored by the regulatory authorities during the orphan drug exclusivity period, currently seven years from the date of approval in the United States.

We have been granted orphan drug designation in the United States for GBM and we expect to rely on orphan drug exclusivity for our product candidate. It is possible that with the approval of VAL-083 in the United States, that the incidence and prevalence numbers for GBM could change. Should the incidence and prevalence of GBM patients materially increase, it is possible that the orphan drug designation, and related market exclusivity, in the United States could be lost. Further, while we have been granted this orphan designation, the FDA can still approve different drugs for use in treating the same indication or disease, which would create a more competitive market for us and our revenues will be diminished.

Further, for our product candidate, it is possible that another company also holding orphan drug designation for the same product candidate will receive marketing approval for the same indication before we do. If that were to happen, our applications for that indication may not be approved until the competing company's period of exclusivity expires. Even if we are the first to obtain marketing authorization for an orphan drug indication, there are circumstances under which a competing product may be approved for the same indication during the seven-year period of marketing exclusivity, such as if the later product is shown to be clinically superior to the orphan product, or if the later product is deemed a different product than ours. Further, the seven-year marketing exclusivity would not prevent competitors from obtaining approval of the same product candidate as ours for indications other than those in which we have been granted orphan drug designation, or for the use of other types of products in the same indications as our orphan product.

If the market opportunities for our product candidate are smaller than we believe they are, our revenues may be adversely affected and our business may suffer. Because the target patient populations of our product candidate are small, we must be able to successfully identify patients and capture a significant market share to achieve and maintain profitability.

We focus our research and product development on treatments for orphan cancer indications. Our projections of both the number of people who have failed other therapies or have limited medical options, are based on estimates. These estimates may prove to be incorrect and new studies may change the estimated incidence or prevalence. The number of patients in the United States, Europe and elsewhere may turn out to be lower than expected or may not be otherwise amenable to treatment with our products, or new patients may become increasingly difficult to identify or gain access to, all of which would adversely affect our results of operations and our business. Additionally, because our target patient populations are small, we will be required to capture a significant market share to achieve and maintain profitability.

We may be required to suspend or discontinue clinical trials due to unexpected side effects or other safety risks that could preclude approval of our product candidate.

Our clinical trials may be suspended at any time for a number of reasons. For example, we may voluntarily suspend or terminate our clinical trials if at any time we believe that they present an unacceptable risk to the clinical trial patients. In addition, the FDA or other regulatory agencies may order the temporary or permanent discontinuation of our clinical trials at any time if they believe that the clinical trials are not being conducted in accordance with applicable regulatory requirements or that they present an unacceptable safety risk to the clinical trial patients.

Administering any product candidate to humans may produce undesirable side effects. These side effects could interrupt, delay or halt clinical trials of our product candidates and could result in the FDA or other regulatory authorities denying further development or approval of our product candidates for any or all targeted indications. Ultimately, some or all of our product candidates may prove to be unsafe for human use. Moreover, we could be subject to significant liability if any volunteer or patient suffers, or appears to suffer, adverse health effects or even death as a result of participating in our clinical trials.

We may not receive regulatory approvals for our product candidate or there may be a delay in obtaining such approvals.

Our product and our ongoing development activities are subject to regulation by regulatory authorities in the countries in which we or our collaborators and distributors wish to test, manufacture or market our products. For instance, the FDA will regulate the product in the U.S. and equivalent authorities, such as the EMA, will regulate in Europe. Regulatory approval by these authorities will be subject to the evaluation of data relating to the quality, efficacy and safety of the product for its proposed use, and there can be no assurance that the regulatory authorities will find our data sufficient to support product approval of VAL-083.

The time required to obtain regulatory approval varies between countries. In the U.S., for products without "Fast Track" status, it can take up to eighteen (18) months after submission of an application for product approval to receive the FDA's decision. Even with Fast Track status, FDA review and decision can take up to twelve (12) months. At present, we do not have Fast Track status for our clinical product candidate, VAL-083.

Different regulators may impose their own requirements and may refuse to grant, or may require additional data before granting, an approval, notwithstanding that regulatory approval may have been granted by other regulators. Regulatory approval may be delayed, limited or denied for a number of reasons, including insufficient clinical data, the product not meeting safety or efficacy requirements or any relevant manufacturing processes or facilities not meeting applicable requirements as well as case load at the regulatory agency at the time.

We may fail to comply with regulatory requirements.

Our success will be dependent upon our ability, and our collaborative partners' abilities, to maintain compliance with regulatory requirements, including cGMP, and safety reporting obligations. The failure to comply with applicable regulatory requirements can result in, among other things, fines, injunctions, civil penalties, total or partial suspension of regulatory approvals, refusal to approve pending applications, recalls or seizures of products, operating and production restrictions and criminal prosecutions.

Even if our product candidate receives marketing approval, it may fail to achieve the degree of market acceptance by physicians, patients, third party payors and others in the medical community necessary for commercial success and the market opportunity for the product candidate may be smaller than we estimate.

We have never commercialized a product. Even if VAL-083 or any other product candidate is approved by the appropriate regulatory authorities for marketing and sale, it may nonetheless fail to gain sufficient market acceptance by physicians, patients, third party payors and others in the medical community. For example, physicians are often reluctant to switch their patients from existing therapies even when new and potentially more effective or convenient treatments enter the market. Further, patients often acclimate to the therapy that they are currently taking and do not want to switch unless their physicians recommend switching products or they are required to switch therapies due to lack of reimbursement for existing therapies.

Efforts to educate the medical community and third party payors on the benefits of our product candidate may require significant resources and may not be successful. If our product candidate is approved but does not achieve an adequate level of market acceptance, we may not generate significant revenues and we may not become profitable. The degree of market acceptance of VAL-083 or any other product candidate, if approved for commercial sale, will depend on a number of factors, including:

- the efficacy and safety of the product;
- the potential advantages of the product compared to alternative treatments;
- the prevalence and severity of any side effects;
- the clinical indications for which the product is approved;
- whether the product is designated under physician treatment guidelines as a first-line therapy or as a second- or third-line therapy;
- limitations or warnings, including distribution or use restrictions, contained in the product's approved labeling;
- our ability to offer the product for sale at competitive prices;
- our ability to establish and maintain pricing sufficient to realize a meaningful return on our investment;
- the product's convenience and ease of administration compared to alternative treatments;
- the willingness of the target patient population to try, and of physicians to prescribe, the product;
- the strength of sales, marketing and distribution support;
- the approval of other new products for the same indications;
- changes in the standard of care for the targeted indications for the product;
- the timing of market introduction of our approved products as well as competitive products and other therapies;
- availability and amount of reimbursement from government payors, managed care plans and other third party payors;
- adverse publicity about the product or favorable publicity about competitive products; and
- potential product liability claims.

The potential market opportunities for our product candidate are difficult to estimate precisely. Our estimates of the potential market opportunities are predicated on many assumptions, including industry knowledge and publications, third party research reports and other surveys. While we believe that our internal assumptions are reasonable, these assumptions involve the exercise of significant judgment on the part of our management, are inherently uncertain and the reasonableness of these assumptions has not been assessed by an independent source. If any of the assumptions proves to be inaccurate, the actual markets for our product candidate could be smaller than our estimates of the potential market opportunities.

If our product candidate receives marketing approval and we, or others, later discover that the drug is less effective than previously believed or causes undesirable side effects that were not previously identified, our ability to market the drug could be compromised.

Clinical trials of our product candidate are conducted in carefully defined subsets of patients who have agreed to enter into clinical trials. Consequently, it is possible that our clinical trials may indicate an apparent positive effect of a product candidate that is greater than the actual positive effect, if any, or alternatively fail to identify undesirable side effects. If, following approval of our product candidate, we, or others, discover that the drug is less effective than previously believed or causes undesirable side effects that were not previously identified, any of the following adverse events could occur:

- regulatory authorities may withdraw their approval of the drug or seize the drug;
- we may be required to recall the drug or change the way the drug is administered;
- additional restrictions may be imposed on the marketing of, or the manufacturing processes for, the particular drug;
- we may be subject to fines, injunctions or the imposition of civil or criminal penalties;
- regulatory authorities may require the addition of labeling statements, such as a "black box" warning or a contraindication;
- we may be required to create a Medication Guide outlining the risks of the previously unidentified side effects for distribution to patients;
- we could be sued and held liable for harm caused to patients;
- the drug may become less competitive; and
- our reputation may suffer.

Any of these events could have a material and adverse effect on our operations and business and could adversely impact our stock price.

Any product candidate for which we obtain marketing approval, along with the manufacturing processes, qualification testing, post-approval clinical data, labeling and promotional activities for such product, will be subject to continual and additional requirements of the FDA and other regulatory authorities.

These requirements include submissions of safety and other post-marketing information, reports, registration and listing requirements, good manufacturing practices, or GMP requirements relating to quality control, quality assurance and corresponding maintenance of records and documents, and recordkeeping. Even if marketing approval of our product candidate is granted, the approval may be subject to limitations on the indicated uses for which the product may be marketed or to conditions of approval, or contain requirements for costly post-marketing testing and surveillance to monitor the safety or efficacy of the product. The FDA closely regulates the post-approval marketing and promotion of pharmaceutical products to ensure such products are marketed only for the approved indications and in accordance with the provisions of the approved labeling.

In addition, later discovery of previously unknown problems with our products, manufacturing processes, or failure to comply with regulatory requirements, may lead to various adverse results, including:

- restrictions on such products, manufacturers or manufacturing processes;
- restrictions on the labeling or marketing of a product;
- restrictions on product distribution or use;
- requirements to conduct post-marketing clinical trials;
- requirements to institute a risk evaluation mitigation strategy, or REMS, to monitor safety of the product post-approval;
- warning letters issued by the FDA or other regulatory authorities;

- withdrawal of the products from the market;
- refusal to approve pending applications or supplements to approved applications that we submit;
- recall of products, fines, restitution or disgorgement of profits or revenue;
- suspension, revocation or withdrawal of marketing approvals;
- refusal to permit the import or export of our products; and
- injunctions or the imposition of civil or criminal penalties.

If we are unable to establish sales, marketing and distribution capabilities or enter into acceptable sales, marketing and distribution arrangements with third parties, we may not be successful in commercializing any product candidates that we develop, if and when those product candidates are approved.

We do not have a sales, marketing or distribution infrastructure and have limited experience in the sale, marketing or distribution of pharmaceutical products. To achieve commercial success for any approved product, we must either develop a sales and marketing organization, outsource these functions to third parties, or license our product candidates to others. If approved, we may seek to license VAL-083 to a large pharmaceutical company with greater resources and experience than us. We may not be able license the VAL-083 on reasonable terms, if at all. The development of sales, marketing and distribution capabilities will require substantial resources, will be time-consuming and could delay any product launch. We expect that we will commence the development of these capabilities prior to receiving approval of our product candidate. If the commercial launch of a product candidate for which we recruit a sales force and establish marketing and distribution capabilities is delayed or does not occur for any reason, we could have prematurely or unnecessarily incurred these commercialization costs. Such a delay may be costly, and our investment could be lost if we cannot retain or reposition our sales and marketing personnel. In addition, we may not be able to hire or retain a sales force in the United States that is sufficient in size or has adequate expertise in the medical markets that we plan to target. If we are unable to establish or retain a sales force and marketing and distribution capabilities, our operating results may be adversely affected. If a potential partner has development or commercialization expertise that we believe is particularly relevant to our product candidate, then we may seek to collaborate with that potential partner even if we believe we could otherwise develop and commercialize the product independently.

We expect to seek one or more strategic partners for commercialization of our product candidate outside the United States. As a result of entering into arrangements with third parties to perform sales, marketing and distribution services, our product revenues or the profitability of these product revenues may be lower, perhaps substantially lower, than if we were to directly market and sell products in those markets. Furthermore, we may be unsuccessful in entering into the necessary arrangements with third parties or may be unable to do so on terms that are favorable to us. In addition, we may have little or no control over such third parties, and any of them may fail to devote the necessary resources and attention to sell and market our products effectively.

If we do not establish sales and marketing capabilities, either on our own or in collaboration with third parties, we will not be successful in commercializing our product candidate.

We face substantial competition from other pharmaceutical and biotechnology companies and our operating results may suffer if we fail to compete effectively.

The development and commercialization of new drug products is highly competitive. We expect that we will face significant competition from major pharmaceutical companies, specialty pharmaceutical companies and biotechnology companies worldwide with respect to VAL-083 and any other of our product candidates that we may seek to develop or commercialize in the future. Specifically, due to the large unmet medical need, global demographics and relatively attractive reimbursement dynamics, the oncology market is fiercely competitive and there are a number of large pharmaceutical and biotechnology companies that currently market and sell products or are pursuing the development of product candidates for the treatment of cancer and the immunization of infectious diseases. Our competitors may succeed in developing, acquiring or licensing technologies and drug products that are more effective, have fewer or more tolerable side effects or are less costly than any product candidates that we are currently developing or that we may develop, which could render our product candidates obsolete and noncompetitive.

All of the top ten global pharmaceutical companies and most of the mid-size pharmaceutical companies have a strong research and development and commercial presence in oncology. Smaller companies also focus on oncology, including companies such as ARIAD Pharmaceuticals, Inc., Agios Pharmaceuticals, Inc., BIND Therapeutics, Inc., Clovis Oncology, Inc., Endocyte, Inc., Epizyme, Inc., ImmunoGen, Inc., Incyte Corporation, Infinity Pharmaceuticals, Inc., MacroGenics, Inc., Merrimack Pharmaceuticals, Inc., OncoMed Pharmaceuticals, Inc., Onconova Therapeutics, Inc., Pharmacyclics, Inc., Puma Biotechnology, Inc., Seattle Genetics, Inc. and TESARO, Inc.

Several companies are marketing and developing oncology immunotherapy products. Companies with approved marketed oncology products for GBM are Merck (Temodar[®]) and Genentech (Avastin®). Companies with oncology immunotherapy product candidates in clinical development include Northwest Biotherapeutics (DCVax-L), Celldex Therapeutics (Rindopepimut (CDX-110)) and ImmunoCellular Therapeutics (ICT-107).

Our commercial opportunity could be reduced or eliminated if our competitors develop and commercialize products that are safer, more effective, have fewer or less severe side effects, are more convenient or are less expensive than any products that we may develop. Our competitors also may obtain FDA or other marketing approval for their products before we are able to obtain approval for ours, which could result in our competitors establishing a strong market position before we are able to enter the market.

Many of our existing and potential future competitors have significantly greater financial resources and expertise in research and development, manufacturing, preclinical testing, conducting clinical trials, obtaining marketing approvals and marketing approved products than we do. Mergers and acquisitions in the pharmaceutical and biotechnology industries may result in even more resources being concentrated among a smaller number of our competitors. Smaller or early stage companies may also prove to be significant competitors, particularly through collaborative arrangements with large and established companies. These competitors also compete with us in recruiting and retaining qualified scientific and management personnel and establishing clinical trial sites and patient registration for clinical trials, as well as in acquiring technologies complementary to, or necessary for, our programs.

If we are unable to or delayed in obtaining state regulatory licenses for the distribution of our product, we would not be able to sell our product candidate.

The majority of states require manufacturer and/or wholesaler licenses for the sale and distribution of drugs into that state. The application process is complicated, time consuming and requires dedicated personnel or a third party to oversee and manage. If we are delayed in obtaining these state licenses, or denied the licenses, even with FDA approval, we would not be able to sell or ship product into that state which would adversely affect our sales and revenues.

We rely on key personnel and, if we are unable to retain or motivate key personnel or hire qualified personnel, we may not be able to grow effectively.

We are dependent on certain members of our management, scientific and drug development staff and consultants, the loss of services of one or more of whom could materially adversely affect us.

We currently have four full-time employees, and retain the services of approximately 15 persons on an independent contractor/consultant and contract-employment basis. Our ability to manage growth effectively will require us to continue to implement and improve our management systems and to recruit and train new employees. Although we have done so in the past and expect to do so in the future, there can be no assurance that we will be able to successfully attract and retain skilled and experienced personnel.

Our success depends in large part upon our ability to attract and retain highly qualified personnel. We compete in our hiring efforts with other pharmaceutical and biotechnology companies, as well as universities and nonprofit research organizations, and we may have to pay higher salaries to attract and retain personnel, which would be very costly.

We may be subject to foreign exchange fluctuation.

Our functional and reporting currency is the United States dollar. We maintain bank accounts in United States and Canadian dollars. A portion of our expenditures are in foreign currencies, most notably in Canadian dollars, and therefore we are subject to foreign currency fluctuations, which may, from time to time, impact our financial position and results. We may enter into hedging arrangements under specific circumstances, typically through the use of forward or futures currency contracts, to minimize the impact of increases in the value of the Canadian dollar. In order to minimize our exposure to foreign exchange fluctuations we may hold sufficient Canadian dollars to cover our expected Canadian dollar expenditures.

Product liability lawsuits against us could divert our resources, cause us to incur substantial liabilities and limit commercialization of any products that we may develop.

We face an inherent risk of product liability claims as a result of the clinical testing of our product candidate despite obtaining appropriate informed consents from our clinical trial participants. We will face an even greater risk if we commercially sell any product that we may develop. For example, we may be sued if any product we develop allegedly causes injury or is found to be otherwise unsuitable during clinical testing, manufacturing, marketing or sale. Any such product liability claims may include allegations of defects in manufacturing, defects in design, a failure to warn of dangers inherent in the product, negligence, strict liability or a breach of warranties. Claims could also be asserted under state consumer protection acts. If we cannot successfully defend ourselves against product liability claims, we may incur substantial liabilities or be required to limit commercialization of our product candidate. Regardless of the merits or eventual outcome, liability claims may result in:

- decreased demand for our product candidate or products that we may develop;
- injury to our reputation and significant negative media attention;
- withdrawal of clinical trial participants;
- significant costs to defend resulting litigation;
- substantial monetary awards to trial participants or patients;
- loss of revenue;
- reduced resources of our management to pursue our business strategy; and
- the inability to commercialize any products that we may develop.

Although we maintain general liability insurance, this insurance may not fully cover potential liabilities that we may incur. The cost of any product liability litigation or other proceeding, even if resolved in our favor, could be substantial. We will need to increase our insurance coverage if and when we begin selling any product candidate that receives marketing approval. In addition, insurance coverage is becoming increasingly expensive. If we are unable to obtain or maintain sufficient insurance coverage at an acceptable cost or to otherwise protect against potential product liability claims, it could prevent or inhibit the development and commercial production and sale of our product candidate, which could adversely affect our business, financial condition, results of operations and prospects.

Risks Related to Our Dependence on Third Parties

We rely on third parties to conduct clinical trials for our product candidate. Any failure by a third party to meet its obligations with respect to the clinical development of our product candidate may delay or impair our ability to obtain regulatory approval for our product candidate.

We rely on academic institutions and private oncology centers to conduct and sponsor clinical trials relating to VAL-083. Our reliance on third parties to conduct clinical trials could, depending on the actions of such third parties, jeopardize the validity of the clinical data generated and adversely affect our ability to obtain marketing approval from the FDA or other applicable regulatory authorities.

Such clinical trial arrangements provide us with information rights with respect to the clinical data, including access to and the ability to use and reference the data, including for our own regulatory filings, resulting from the clinical trials. If investigators or institutions breach their obligations with respect to the clinical trials of our product candidate, or if the data proves to be inadequate, then our ability to design and conduct any future clinical trials may be adversely affected.

We rely, and expect to continue to rely, on third parties to conduct our clinical trials, and those third parties may not perform satisfactorily, including failing to meet deadlines for the completion of such trials.

We currently rely on third party clinical research organizations, or CROs, to conduct our clinical trials. We expect to continue to rely on third parties, such as CROs, clinical data management organizations, medical institutions and clinical investigators, to conduct our clinical trials. Our agreements with these third parties generally allow the third party to terminate the agreement at any time. If we are required to enter into alternative arrangements because of any such termination the introduction of our product candidates to market could be delayed.

Our reliance on these third parties for research and development activities will reduce our control over these activities but will not relieve us of our responsibilities. For example, we design our clinical trials and will remain responsible for ensuring that each of our clinical trials is conducted in accordance with the general investigational plan and protocols for the trial. Moreover, the FDA requires us to comply with standards, commonly referred to as good clinical practices, or GCPs, for conducting, recording and reporting the results of clinical trials to assure that data and reported results are credible and accurate and that the rights, integrity and confidentiality of trial participants are protected. Our reliance on third parties that we do not control does not relieve us of these responsibilities and requirements. We also are required to register ongoing clinical trials and post the results of completed clinical trials on a government-sponsored database, ClinicalTrials.gov, within specified timeframes. Failure to do so can result in fines, adverse publicity and civil and criminal sanctions.

Furthermore, these third parties may also have relationships with other entities, some of which may be our competitors. If these third parties do not successfully carry out their contractual duties, meet expected deadlines or conduct our clinical trials in accordance with regulatory requirements or our stated protocols, we will not be able to obtain, or may be delayed in obtaining, marketing approvals for our product candidates and will not be able to, or may be delayed in our efforts to, successfully commercialize our product candidates.

We also expect to rely on other third parties to store and distribute drug supplies for our clinical trials. Any performance failure on the part of our distributors could delay clinical development or marketing approval of our product candidate or commercialization of our products, producing additional losses and depriving us of potential product revenue.

We may seek to enter into collaborations with third parties for the development and commercialization of our product candidate. If we fail to enter into such collaborations, or such collaborations are not successful, we may not be able to capitalize on the market potential of our product candidate.

We may seek third-party collaborators for development and commercialization of our product candidate. Our likely collaborators for any marketing, distribution, development, licensing or broader collaboration arrangements include large and mid-size pharmaceutical companies, regional and national pharmaceutical companies, non-profit organizations, government agencies, and biotechnology companies. We are currently party to a limited number of such arrangements and have limited control over the amount and timing of resources that our collaborators dedicate to the development or commercialization of our product candidate. Our ability to generate revenues from these arrangements will depend on our collaborators' abilities to successfully perform the functions assigned to them in these arrangements.

Collaborations involving our product candidate currently pose, and will continue to pose, the following risks to us:

- collaborators have significant discretion in determining the efforts and resources that they will apply to these collaborations;
- collaborators may not pursue development and commercialization of our product candidate or may elect not to continue or renew development or commercialization programs based on preclinical or clinical trial results, changes in the collaborators' strategic focus or available funding, or external factors such as an acquisition that diverts resources or creates competing priorities;
- collaborators may delay clinical trials, provide insufficient funding for a clinical trial program, stop a clinical trial or abandon a product candidate, repeat or conduct new clinical trials or require a new formulation of a product candidate for clinical testing;
- collaborators could independently develop, or develop with third parties, products that compete directly or indirectly with our
 product candidate if the collaborators believe that competitive products are more likely to be successfully developed or can be
 commercialized under terms that are more economically attractive than ours;
- collaborators with marketing and distribution rights to one or more products may not commit sufficient resources to the marketing and distribution of such product or products;
- collaborators may not properly maintain or defend our intellectual property rights or may use our proprietary information in such a
 way as to invite litigation that could jeopardize or invalidate our intellectual property or proprietary information or expose us to
 potential litigation;
- collaborators may infringe the intellectual property rights of third parties, which may expose us to litigation and potential liability;
- disputes may arise between the collaborators and us that result in the delay or termination of the research, development or commercialization of our product candidate or that result in costly litigation or arbitration that diverts management attention and resources; and
- collaborations may be terminated and, if terminated, may result in a need for additional capital to pursue further development or commercialization of the applicable product candidates.

Collaboration agreements may not lead to development or commercialization of our product candidate in the most efficient manner or at all. If a collaborator of ours were to be involved in a business combination, the continued pursuit and emphasis on our product development or commercialization program could be delayed, diminished or terminated.

If we are not able to establish collaborations, we may have to alter our development and commercialization plans.

Our drug development programs and the potential commercialization of our product candidate will require substantial additional cash to fund expenses. We may decide to collaborate with pharmaceutical and biotechnology companies for the development and potential commercialization of our product candidate.

We face significant competition in seeking appropriate collaborators. Whether we reach a definitive agreement for a collaboration will depend, among other things, upon our assessment of the collaborator's resources and expertise, the terms and conditions of the proposed collaboration and the proposed collaborator's evaluation of a number of factors. Those factors may include the design or results of preclinical studies or clinical trials, the likelihood of approval by the FDA or similar regulatory authorities outside the United States, the potential market for the subject product candidate, the costs and complexities of manufacturing and delivering such product candidate to patients, the potential of competing products, the existence of uncertainty with respect to our ownership of technology, which can exist if there is a challenge to such ownership without regard to the merits of the challenge and industry and market conditions generally. The collaborator may also consider alternative product candidates or technologies for similar indications that may be available to collaborate on and whether such a collaboration could be more attractive than the one with us for our product candidate. We may also be restricted under future license agreements from entering into agreements on certain terms with potential collaborators. Collaborations are complex and time-consuming to negotiate and document. In addition, there have been a significant number of recent business combinations among large pharmaceutical companies that have resulted in a reduced number of potential future collaborators.

We may not be able to negotiate collaborations on a timely basis, on acceptable terms, or at all. If we are unable to do so, we may have to curtail the development of our product candidate, reduce or delay its development program, delay its potential commercialization or reduce the scope of any sales or marketing activities, or increase our expenditures and undertake development or commercialization activities at our own expense. If we elect to increase our expenditures to fund development or commercialization activities on our own, we may need to obtain additional capital, which may not be available to us on acceptable terms or at all. If we do not have sufficient funds, we may not be able to further develop our product candidate or bring it to market and generate product revenue.

We currently manufacture our clinical supplies at a single location. Any disruption at this facility could adversely affect our business and results of operations.

We rely on our manufacturing partner, Guangxi Wuzhou Pharmaceuticals (Group) Co. Ltd., for the manufacture of clinical supply of VAL-083. If our partner's facility were damaged or destroyed, or otherwise subject to disruption, it would require substantial lead-time to replace our clinical supply. In such event, we would be forced to rely entirely on other third-party contract manufacturers for an indefinite period of time. We have established a relationship with a back-up manufacturer, which has produced quantities of the active pharmaceutical ingredient contained in VAL-083. However, at this time no drug product has been manufactured by a third-party back-up manufacturer. Any disruptions or delays by Guangxi Wuzhou Pharmaceuticals or their failure to meet regulatory compliance could impair our ability to develop VAL-083, which would adversely affect our business and results of operations.

We plan to rely on a separate third party manufacturer to provide drug product supply for our Phase III clinical trial. There is no assurance that such a supplier will be able to meet our needs from a technical, timing, or cost-effective manner. Our failure to enter into appropriate agreements with such a third party manufacturer would delay the initiation of our pivotal Phase III clinical trial.

We may become subject to liabilities related to risks inherent in working with hazardous materials.

Our discovery and development processes involve the controlled use of hazardous and radioactive materials. We are subject to federal, provincial and local laws and regulations governing the use, manufacture, storage, handling and disposal of such materials and certain waste products. Although we believe that our safety procedures for handling and disposing of such materials comply with the standards prescribed by such laws and regulations, the risk of accidental contamination or injury from these materials cannot be completely eliminated. In the event of such an accident, we could be held liable for any damages that result and any such liability could exceed our resources. We are not specifically insured with respect to this liability. Although we believe that we are in compliance in all material respects with applicable environmental laws and regulations and currently do not expect to make material capital expenditures for environmental control facilities in the near-term, there can be no assurance that we will not be required to incur significant costs to comply with environmental laws and regulations in the future, or that our operations, business or assets will not be materially adversely affected by current or future environmental laws or regulations.

Risks Related to Our Common Stock

There is a limited trading market for our common stock, and shareholders may have difficulty trading and obtaining quotations for our common stock.

Our common stock is registered under the Exchange Act and is quoted Nasdaq under the symbol DMPI. Prior to July 12, 2016 our common stock traded on the OTCQX. Prior to January 25, 2013, there was no reported trading in our common stock. Since January 25, 2013, there has been limited trading in our common stock. As a result, investors may find it difficult to dispose of, or to obtain accurate quotations of the price of, our securities. A limited market may adversely affect the market price of our common stock and could also impair our ability to raise capital by selling shares of capital stock and may impair our ability to acquire other companies or assets by using common stock as consideration.

The market price of our common stock is, and is likely to continue to be, highly volatile and subject to wide fluctuations.

The market price of our common stock is highly volatile and could be subject to wide fluctuations in response to a number of factors that are beyond our control, including:

- variations in our quarterly operating results;
- announcements that our revenue or income are below analysts' expectations;
- general economic slowdowns;
- sales of large blocks of our common stock; and
- announcements by us or our competitors of significant contracts, acquisitions, strategic partnerships, joint ventures or capital commitments.

Because we became public by means of a reverse acquisition, we may not be able to attract, or maintain, the attention of brokerage firms.

Because we became public through a "reverse acquisition", securities analysts of brokerage firms may not provide or continue to provide coverage of us since there is little incentive to brokerage firms to recommend the purchase of our common stock. No assurance can be given that brokerage firms will want to conduct any follow-on offerings on behalf of the Company in the future.

Voting power of our shareholders is highly concentrated by insiders.

Our officers and directors control, either directly or indirectly, a substantial portion of our voting securities. Therefore, our management may significantly affect the outcome of all corporate actions and decisions for an indefinite period of time including election of directors, amendment of charter documents and approval of mergers and other significant corporate transactions.

We do not intend to pay dividends on our common stock for the foreseeable future.

We have paid no dividends on our common stock to date and we do not anticipate paying any dividends to holders of our common stock in the foreseeable future. While our future dividend policy will be based on the operating results and capital needs of the business, we currently anticipate that any earnings will be retained to finance our future expansion and for the implementation of our business plan. Investors should take note of the fact that a lack of a dividend can further affect the market value of our common stock, and could significantly affect the value of any investment in the Company.

Our articles of incorporation allow for our board to create new series of preferred stock without further approval by our stockholders, which could adversely affect the rights of the holders of our common stock.

Our Board of Directors has the authority to fix and determine the relative rights and preferences of preferred stock. Our Board of Directors has the authority to issue up to 5,000,000 shares of our preferred stock (of which 1 share has been designated Special Voting Preferred Stock and is issued and outstanding, 278,530 shares have been designated Series A Preferred Stock and are issued and outstanding, and 1,000,000 shares have been designated as Series B Preferred Stock, of which 902,238 shares are issued and outstanding) without further stockholder approval. As a result, our Board of Directors could authorize the issuance of additional series of preferred stock that would grant to holders the preferred right to our assets upon liquidation, the right to receive dividend payments before dividends are distributed to the holders of common stock and the right to the redemption of the shares, together with a premium, prior to the redemption of our common stock. In addition, our Board of Directors could authorize the issuance of a series of preferred stock that has greater voting power than our common stock or that is convertible into our common stock, which could decrease the relative voting power of our common stock or result in dilution to our existing stockholders. Although we have no present intention to issue any additional shares of preferred stock or to create any additional series of preferred stock, we may issue such shares in the future.

Our issuance of common stock upon exercise of warrants or options, exchange of Exchangeable Shares or conversion of Series B Preferred Stock may depress the price of our common stock.

As of September 6, 2016, the Company has 10,317,193 shares of common stock, 1,014,011 shares of common stock issuable upon exchange of the Exchangeable Shares of Exchangeco (which entitle the holder to require Exchangeco to redeem (or, at the option of the Company or Callco, to have the Company or Callco purchase) the Exchangeable Shares, and upon such redemption or purchase to receive an equal number of shares of common stock of the Company) (the Exchangeable Shares are recognized on an as-exchanged for common stock basis for financial statement purposes), outstanding warrants to purchase 4,528,058 shares of common stock, 902,238 shares of Series B Preferred Stock that are convertible into 2,255,595 shares of common stock, and outstanding options to purchase 856,250 shares of common stock issued and outstanding. All Exchangeable Shares, warrants, and options are convertible or exercisable into one share of common stock. Each share of Series B Preferred Stock is convertible into 2.5 shares of common stock. The issuance of shares of common stock upon exercise of outstanding warrants or options, exchange of Exchangeable Shares, or conversion of Series B Preferred Stock could result in substantial dilution to our stockholders, which may have a negative effect on the price of our common stock.

Additional stock offerings in the future may dilute then-existing shareholders' percentage ownership of the Company.

Given our plans and expectations that we may need additional capital and personnel, we may need to issue additional shares of common stock or securities convertible or exercisable for shares of common stock, including convertible preferred stock, convertible notes, stock options or warrants. The issuance of additional securities in the future will dilute the percentage ownership of then current stockholders.

FORWARD-LOOKING STATEMENTS

Statements in this Annual Report on Form 10-K may be "forward-looking statements" within the meaning of the Private Securities Litigation Reform Act of 1995. Forward-looking statements include, but are not limited to, statements that express our intentions, beliefs, expectations, strategies, predictions or any other statements relating to our future activities or other future events or conditions. These statements are based on current expectations, estimates and projections about our business based, in part, on assumptions made by management. These statements are not guarantees of future performance and involve risks, uncertainties and assumptions that are difficult to predict. Therefore, actual outcomes and results may, and are likely to, differ materially from what is expressed or forecasted in the forward-looking statements due to numerous factors, including those described above under "Risk Factors," and under "Management's Discussion and Analysis of Financial Condition and Results of Operations" in this report and in other documents which we file with the Securities and Exchange Commission. In addition, such statements could be affected by risks and uncertainties related to our ability to raise any financing which we may require for our operations, competition, government regulations and requirements, pricing and development difficulties, our ability to make acquisitions and successfully integrate those acquisitions with our business, as well as general industry and market conditions and growth rates, and general economic conditions. Any forward-looking statements speak only as of the date on which they are made, and we do not undertake any obligation to update any forward-looking statement to reflect events or circumstances after the date of this report, except as may be required under applicable securities laws.

Item 1B. Unresolved Staff Comments.

Not required for a smaller reporting company.

Item 2. Properties.

Our corporate headquarters are located at Suite 720-999 West Broadway, Vancouver, British Columbia, Canada. Our clinical operations are managed at 3475 Edison Way, Suite R, Menlo Park, California, 94025. Our current monthly base rent for our corporate headquarters is \$2,983 (CDN \$3,850) under a one-year lease which will expire in June 2017. In addition, Valent, which is owned by Dr. Dennis Brown, our Chief Scientific Officer, leases facilities in California and we have access to such facilities pursuant to an informal unwritten arrangement with Valent. Our leased premises, academic relationships, and access to the Valent facility are sufficient to meet the immediate needs of our business, research and operations.

Item 3. Legal Proceedings.

There are no legal proceedings to which the Company or any of its property is the subject.

Item 4. Mine Safety Disclosures.

Not applicable.

PART II

Item 5. Market for Registrant's Common Equity, Related Stockholder Matters and Issuer Purchases of Equity Securities.

Our common stock is listed on The Nasdaq Capital Market, under the symbol "DMPI" effective July 12, 2016. Previously, the Company's common stock was quoted on the OTCQX, and prior to that, on the OTCQB.

The following table sets forth the range of high and low bid prices of our common stock as reported and summarized on the OTCQX or OTCQB for the periods indicated. These prices are based on inter-dealer bid and asked prices, without markup, markdown, commissions, or adjustments and may not represent actual transactions.

Calendar Quarter	Hiş	gh Bid	L	ow Bid
2014 Third Quarter	\$	4.12	\$	2.48
2014 Fourth Quarter	\$	4.08	\$	2.92
2015 First Quarter	\$	3.96	\$	2.56
2015 Second Quarter	\$	3.60	\$	2.56
2015 Third Quarter	\$	3.48	\$	1.72
2015 Fourth Quarter	\$	6.08	\$	2.84
2016 First Quarter	\$	4.52	\$	3.00
2016 Second Quarter	\$	10.87	\$	3.52

As of August 31, 2016, there were approximately 267 holders of record of the Company's common stock.

Dividends

The Company has never declared or paid any cash dividends on its common stock. The Company currently intends to retain future earnings, if any, to finance the expansion of its business. As a result, the Company does not anticipate paying any cash dividends in the foreseeable future.

Securities Authorized for Issuance Under Equity Compensation Plans

The following table sets forth the aggregate information of our equity compensation plans in effect as of June 30, 2016:

Plan Equity compensation plans approved by security holders	Number of securities to be issued upon exercise of outstanding options and rights	Weighted- average exercise price of outstanding options and rights	Number of securities remaining available for future issuance under equity compensation plans (excluding securities reflected in first column
Equity compensation plans not approved by security holders – Amended and Restated			
2003 Employee Stock Option Plan	856,250	3.77	562,112
Totals	856.250		562,112

Sales of Unregistered Securities

During the year ended June 30, 2016, the Company issued 902,238 shares of Series B Preferred stock. The Series B preferred stock is convertible into 2,255,595 shares of common stock.

During the year ended June 30, 2016, the Company issued 27,500 shares of common stock for services and 50,000 shares of common stock upon the exchange of Exchangeco shares.

On June 30, 2016 the Company issued 30,360 shares of common stock as a dividend on its Series B Preferred Stock.

In connection with the foregoing, the Company relied upon the exemption from registration provided by Section 4(a)(2) of the Securities Act of 1933, as amended, for transactions not involving a public offering.

Issuer Purchases of Equity Securities

None.

Item 6. Selected Financial Data.

Not required for a smaller reporting company.

Item 7. Management's Discussion and Analysis of Financial Condition and Results of Operations.

This Management's Discussion and Analysis ("MD&A") contains "forward-looking statements", within the meaning of the Private Securities Litigation Reform Act of 1995, which represent our projections, estimates, expectations or beliefs concerning, among other things, financial items that relate to management's future plans or objectives or to our future economic and financial performance. In some cases, you can identify these statements by terminology such as "may", "should", "plans", "believe", "will", "anticipate", "estimate", "expect" "project", or "intend", including their opposites or similar phrases or expressions. You should be aware that these statements are projections or estimates as to future events and are subject to a number of factors that may tend to influence the accuracy of the statements. These forward-looking statements should not be regarded as a representation by the Company or any other person that the events or plans of the Company will be achieved. You should not unduly rely on these forward-looking statements, which speak only as of the date of this report. Except as may be required under applicable securities laws, we undertake no obligation to publicly revise any forward-looking statement to reflect circumstances or events after the date of this report or to reflect the occurrence of unanticipated events.

You should review the factors and risks we describe under "Risk Factors" in this report on Form 10-K for the year ended June 30, 2016 and in the Company's other filings with the Securities and Exchange Commission, available at www.sec.gov. Actual results may differ materially from any forward-looking statement.

Recent Highlights

- In the quarter ended June 30, 2016, we raised gross proceeds of approximately \$7.2 million in a private placement from the sale of convertible preferred stock.
- On July 12, 2016 our common stock began trading on the Nasdaq Capital Markets under the symbol "DMPI".
- We entered into a collaboration research agreement with Accurexa, Inc. to explore local delivery of VAL-083 as a potential combination therapy for the treatment of brain tumors.
- In the spring of 2016, the FDA Office of Orphan Products Development ("OOPD") granted orphan drug designations to VAL-083 for the treatment of ovarian cancer and medulloblastoma. We have previously been granted an orphan drug designation for VAL-083 in glioma in the USA and Europe.
- At the American Association for Cancer Research ("AACR") and the American Association of Clinical Oncology ("ASCO")
 respective annual meetings, we announced the completion of our Phase I/II clinical trial of VAL-083 in refractory GBM.
 Specifically, we reported:
 - A well-tolerated VAL-083 dosing regimen of 40 mg/m2/daily every 3 days in a 21-day cycle has been selected for advancement into a Phase III refractory GBM study;
 - Median survival of patients receiving an assumed therapeutic dose of VAL-083 (≥20mg/m2) was 8.35 months following bevacizumab (Avastin®) failure suggesting that VAL-083 may offer improved survival for GBM patients in comparison to currently available salvage therapy; and.
 - A successful completion of an 'End of Phase II' meeting with the USFDA and plans to advance VAL-083 into a pivotal Phase III clinical trial for refractory GBM as soon as practicable.
- At AACR, we presented additional data demonstrating that VAL-083 exhibits a distinct mode of action from other chemotherapies widely used in the treatment of cancer.
- We announced a collaboration with the University of Texas MD Anderson Cancer Center ("MD Anderson") to accelerate the clinical development of VAL-083 for the treatment of GBM. As part of the collaboration, MD Anderson will initiate a new Phase II clinical study with VAL-083 in patients with GBM at first recurrence/progression, prior to Avastin® exposure.

- At the AACR Advances in Pediatric Research: From Mechanisms and Models to Treatment and Survivorship Conference, we presented data indicating that VAL-083 offers potential therapeutic alternatives in difficult-to-treat pediatric brain tumors.
- At the AACR Advances in Ovarian Cancer Research: Exploiting Vulnerabilities Conference, we presented data supporting the effectiveness of VAL-083 against cisplatin-resistant ovarian cancers and raised the potential for VAL-083 as a treatment for ovarian cancers as a single-agent against platinum-resistant tumors or in combination with platinum-based chemotherapeutic regimens.
- We presented new non-clinical data supporting the differentiation of VAL-083 in the treatment of lung cancer at the AACR annual meeting and at the 16th World Congress on Lung Cancer.
- We continued to strengthen our intellectual property portfolio. DelMar now holds six issued US patents and seven issued patents outside of the US. We have thirteen patent families in various stages of prosecution, and over 100 patent filings in total.

Overview

DelMar Pharmaceuticals, Inc. (the "Company") is a clinical stage drug development company with a focus on the treatment of cancer. We are conducting clinical trials in the United States with our product candidate, VAL-083, as a potential new treatment for glioblastoma multiforme ("GBM"), the most common and aggressive form of brain cancer. We have also acquired certain exclusive commercial rights to VAL-083 in China where it is approved as a chemotherapy for the treatment of chronic myelogenous leukemia ("CML") and lung cancer. In order to accelerate our development timelines and reduce technical risk, we leverage existing clinical and commercial data from a wide range of sources. We plan to seek marketing partnerships in order to potentially generate future royalty revenue as well as to pursue independent development and commercialization of VAL-083 and potentially other product candidates that we may acquire or discover through our research activities.

Corporate History

We are a Nevada corporation formed on June 24, 2009 under the name Berry Only, Inc. Prior to a reverse acquisition undertaken on January 25, 2013 (see note 1 to the consolidated financial statements) Berry did not have any significant assets or operations. The Company is the parent company of Del Mar Pharmaceuticals (BC) Ltd. ("DelMar (BC)"), a British Columbia, Canada corporation incorporated on April 6, 2010, that is focused on the development of drugs for the treatment of cancer. The Company is also the parent company to 0959454 B.C. Ltd., a British Columbia corporation ("Exchangeco"). Callco and Exchangeco were formed to facilitate the reverse acquisition.

References to the Company, "we", "us", and "our" refer to the Company and its wholly-owned subsidiaries, DelMar (BC), Callco and Exchangeco. References to "Berry" relate to the Company prior to the reverse acquisition.

Reverse Stock Split

On May 16, 2016, the Company filed a Certificate of Change with the Secretary of State of Nevada that effected a 1-for-4 (1:4) reverse stock split of its common stock, par value \$0.001 per share. The reverse split became effective on May 20, 2016. Pursuant to the Certificate of Change, the Company's authorized common stock was decreased in the same proportion as the split resulting in a decrease from 200,000,000 authorized shares of common stock to 50,000,000 shares authorized. The par value of its common stock was unchanged at \$0.001 per share, post-split. All warrants, stock options, conversion ratios, and per share information in the consolidated financial statements, MD&A, and 10-K give retroactive effect to this 1-for-4 reverse stock split. The Company's authorized and issued preferred stock was not affected by the split.

Outstanding Securities

As of September 6, 2016, the Company has 10,317,193 shares of common stock issued and outstanding, 1,014,011 shares of common stock issuable upon exchange of the Exchangeable Shares of Exchangeco (which entitle the holder to require Exchangeco to redeem (or, at the option of the Company or Callco, to have the Company or Callco purchase) the Exchangeable Shares, and upon such redemption or purchase to receive an equal number of shares of common stock of the Company) (the Exchangeable Shares are recognized on an asexchanged for common stock basis for financial statement purposes), outstanding warrants to purchase 4,528,058 shares of common stock, 902,238 outstanding shares of Series B Preferred Stock that are convertible into 2,255,606 shares of common stock, and outstanding options to purchase 856,250 shares of common stock. All Exchangeable Shares, warrants, and options are convertible or exercisable into one share of common stock. Each shares of Series B Preferred Stock is convertible into 2.5 shares of common stock.

Related Parties

The Company acquired its VAL-083 prototype drug product, initial patents, and technology rights from Valent Technologies, LLC, ("Valent"), an entity owned by Dr. Dennis Brown, the Company's Chief Scientific Officer and Director. As a result, Valent is a related party to the Company.

The following related party transactions and balances have been entered into by the Company.

Pursuant to consulting agreements with the Company's officers the Company recognized a total of \$480,000 (2015 - \$505,000) in compensation expense during the year ended June 30, 2016.

The Company recognized \$167,083 (2015 - \$119,417) in directors' fees during the year ended June 30, 2016. In addition, upon the resignation of one of the Company's directors, the Director agreed to a lock-up agreement limiting his ability to sell shares and was paid \$45,000 pursuant to the lock-up agreement.

At June 30, 2016 there is an aggregate amount of \$43,444 (June 30, 2015 - \$90,820) owed to the Company's officers and directors for fees and expenses. The Company pays related party payables incurred for fees and expenses under normal commercial terms.

Effective September 30, 2014, the Company entered into and closed an agreement with Valent to exchange its loan with Valent for 278,530 shares of Series A Preferred Stock of the Company.

For the year ended June 30, 2016, the Company recorded \$8,356 related to the dividend payable on the Series A Preferred Stock held by Valent. For the year ended June 30, 2015, the Company recorded \$6,267 related to the dividend and \$2,091 related to interest from July 1, 2014 to September 30, 2014 when the Valent loan was exchanged for preferred stock.

Derivative Liability

The Company has issued common stock purchase warrants. Based on the terms of certain of these warrants the Company determined that the warrants were a derivative liability which is recognized at fair value at the date of the transaction and re-measured at fair value each reporting period with the changes in fair value recorded in the consolidated condensed statement of loss and comprehensive loss.

2013 Investor Warrants

During the quarter ended March 31, 2013 the Company entered into and closed a series of subscription agreements with accredited investors (the "Private Offering Investors"), pursuant to which the Company issued an aggregate of 3,281,250 units at a purchase price of \$3.20 per unit, for aggregate gross proceeds of \$10,500,000 (the "Private Offering"). Each unit consists of one share of common stock and one five-year warrant (the "2013 Investor Warrants") to purchase one share of common stock at an exercise price of \$3.20.

The exercise price of the 2013 Investor Warrants was subject to adjustment in the event that the Company issues common stock at a price lower than the exercise price, subject to certain exceptions. The 2013 Investor Warrants are redeemable by the Company at a price of \$0.001 per 2013 Investor Warrant at any time subject to the conditions that (i) the Company's common stock has traded for twenty (20) consecutive trading days with a closing price of at least \$6.40 per share with an average trading volume of 50,000 shares per day, and (ii) the underlying shares of common stock are registered.

As a result of the financing completed by the Company during the quarter ended September 30, 2015 (note 5 to the financial statements included in this report) the exercise price of the 2013 Investor Warrants was reduced from \$3.20 to \$3.144 resulting in the recognition of a loss of \$8,098.

Year ended June 30, 2016

2013 Investor Warrant exercises

During the year ended June 30, 2016, 144,500 2013 Investor Warrants were exercised for cash at an exercise price of \$3.144 per share. The Company received proceeds of \$454,308 from these exercises. The warrants that have been exercised were revalued at their exercise date and then the reclassification to equity was recorded resulting in \$285,895 of the derivative liability being reclassified to equity.

2013 Investor Warrant amendments

During the year ended June 30, 2016, the Company entered into amendments (the "2013 Investor Warrant Amendments") with the holders of certain 2013 Investor Warrants. Pursuant to the 2013 Investor Warrant Amendments, 767,560 2013 Investor Warrants were amended to extend the expiration date to June 30, 2019 and remove the provision requiring an adjustment of the exercise price in the event the Company sells common stock at a purchase price lower than the current warrant exercise price. As a result of the 2013 Investor Warrant Amendments, the Company has recognized a loss of \$31,491 and has reclassified \$1,319,480 from the derivative liability to equity. The 2013 Investor Warrants were revalued to the date of the amendment and were then reclassified to equity.

Year ended June 30, 2015

2013 Investor Warrant exercises

During the year ended June 30, 2015 the Company concluded a tender offer whereby the holders of the 2013 Investor Warrants had the opportunity to exercise their warrants at an exercise price of \$2.60. Under the tender offer, a total of 190,557 warrants were exercised for net proceeds of \$470,676 after payment by the Company of a 5% warrant agent fee of \$24,772. Also, during the year ended June 30, 2015, an additional 305,962 warrants were exercised at an exercise price of \$2.60 per warrant. The Company received proceeds of \$795,501 from these exercises.

As a result of all of the 2013 Investor Warrant exercises during the year ended June 30, 2015, the Company received net proceeds of \$1,266,177 from the exercise of 496,519 warrants. The 2013 Investor Warrants that have been exercised were revalued at their exercise date and then the reclassification to equity was recorded resulting in \$391,422 of the derivative liability being reclassified to equity.

2013 Investor Warrant exchanges

Pursuant to an opportunity to receive one share of common stock for every three 2013 Investor Warrants held by investors, during the year ended June 30, 2015 the Company issued 236,379 shares of common stock in exchange for 709,135 2013 Investor Warrants. The 2013 Investor Warrants that were exchanged were revalued at their exchange date and then a reclassification to equity was recorded. The reclassification to equity upon the exchange was \$728,835. The Company recognized an aggregate loss of \$249,062 at the time of the exchanges.

2013 Placement Agent Warrants

Also in connection with the Reverse Acquisition (note 1 to the financial statements included in this report), on March 6, 2013 the Company issued 1,312,500 warrants (the "2013 Placement Agent Warrants") that were exercisable at \$3.20 per share until March 6, 2018 but can be exercised on a cashless basis. The exercise price of the 2013 Placement Agent Warrants was subject to adjustment in the event that the Company issues common stock at a price lower than the exercise price, subject to certain exceptions. As a result of the financing completed by the Company during the quarter ended September 30, 2015 note 5 to the financial statements included in this report) the exercise price of the 2013 Placement Agent Warrants was reduced from \$3.20 to \$3.144 resulting in a loss of \$13,467.

On December 30, 2015, the Company entered into amendments (the "2013 Placement Agent Warrant Amendments") with the holders of the 2013 Placement Agent Warrants. Pursuant to the 2013 Placement Agent Warrant Amendments, 1,262,500 2013 Placement Agent Warrants were amended to extend the expiration date to June 30, 2019 and remove the provision requiring an adjustment of the exercise price in the event the Company sells common stock at a purchase price lower than the current warrant exercise price. As a result of the 2013 Placement Agent Warrant Amendments, the Company has recognized a loss of \$242,400 and has reclassified \$2,277,550 from the derivative liability to equity resulting in an increase to equity of \$2,035,150. The 2013 Placement Agent Warrants were revalued to the date of the amendment and were then reclassified to equity.

Dividend Warrants

Certain warrants issued pursuant to a warrant dividend (the "Dividend Warrants") are exercisable at \$5.00 per share until January 24, 2018. The Dividend Warrants are exercisable at such times as the underlying shares of common stock are registered for resale. Upon issuance the Dividend Warrants were redeemable by the Company at a price of \$0.001 per Dividend Warrant at any time commencing 18 months following the date of issuance subject to the conditions that (i) the Company's common stock has traded for twenty (20) consecutive trading days with a closing price of at least \$10.00 per share and (ii) the underlying shares of common stock are registered. Subject to the conditions set forth therein, the Dividend Warrants may be redeemed by the Company upon not less than ninety (60) days nor more than ninety (90) days prior written notice.

On October 31, 2014, the Company and all of its Dividend Warrant holders entered into amendments to the Dividend Warrants such that the Company's redemption rights and certain provisions of the Dividend Warrant agreements relating to potential cash settlement of the Dividend Warrants were removed. The Dividend Warrants were revalued to the date of the amendment on October 31, 2014 which resulted in a reclassification to equity of \$975,278.

2015 Agent Warrants

As part of the Company's financing completed during the quarter ended September 30, 2015 (note 5 to the financial statements included in this report), the Company issued 23,477 warrants to certain placement agents ("2015 Agent Warrants"). The 2015 Agent Warrants are exercisable at a per share price equal to \$3.00 during the five-year period commencing six months from the effective date of the Public Offering, which period shall not extend further than five years from the effective date of the Public Offering. Therefore, all 2015 Agent Warrants expire on July 15, 2020. During the year ended June 30, 2016, 31 2015 Agent Warrants were exercised on a cashless basis for 21 shares of common stock and the reclassification to equity of \$133.

Warrants issued for services

During the year ended December 31, 2013, the Company issued 75,000 warrants for services. The warrants were issued on September 12, 2013 and are exercisable on a cashless basis at an exercise price of \$7.04 for five years. During the year ended June 30, 2016, 31,250 warrants were exercise on a cashless basis for 9,383 shares of common stock and the reclassification to equity of \$76,406.

The Company's derivative liability is summarized as follows:

	June 30, 2016 \$	June 30, 2015 \$
Opening balance	2,364,381	5,111,007
Issuance of 2015 Agent Warrants	29,594	-
Change in fair value of warrants	1,963,733	(627,433)
Change in fair value due to change in warrant terms	295,456	(23,658)
Reclassification to equity upon amendment of warrants	(3,597,030)	(975,278)
Reclassification to equity upon exchange of warrants	-	(728,835)
Reclassification to equity upon exercise of warrants	(362,434)	(391,422)
Closing balance	693,700	2,364,381

Selected Annual Information

The financial information reported herein has been prepared in accordance with accounting principles generally accepted in the United States. The Company's functional currency at June 30, 2016 is the USD. The following tables represent selected financial information for the Company for the periods presented.

Selected Balance Sheet Data

	June 30, 2016 \$	June 30, 2015 \$
Cook and sook assimulants	(157 264	1 754 422
Cash and cash equivalents Working capital	6,157,264 5,692,336	1,754,433 1,722,336
Total Assets	6,355,799	2,575,421
Derivative liability	693,700	2,364,381
Total stockholders' equity (deficit)	4,858,778	(821,490)
For the years ended:		
	June 30, 2016 \$	June 30, 2015 \$
Research and development	3,360,878	2,555,754
General and administrative	2,853,140	2,168,899
Change in fair value of stock option and derivative liabilities	2,341,660	(627,433)
Change in fair value of derivative liability due to change in warrant terms	295,456	(23,658)
Loss on exchange of warrants		249,062
Foreign exchange loss	13,838	23,415
Interest expense	-	2,091
Interest income	(108)	(363)
Net loss from operations	8,864,864	4,347,767
Basic weighted average number of shares outstanding	10,948,481	9,516,879
Basic loss per share	0.81	0.46

Expenses net of share-based payments

The following table discloses research and development, and general and administrative expenses net of share-based payment expenses.

For the years ended:

	June 30, 2016 \$	June 30, 2015 \$
Research and development	3,360,878	2,555,754
Share-based payments included in research and development	(528,977)	(36,284)
Research and development net of share-based compensation	2,831,901	2,519,470
General and administrative	2,853,140	2,168,899
Share-based payments included in general and administrative	(659,957)	(331,803)
General and administrative net of share-based compensation	2,193,183	1,837,096

Comparison of the years ended June $30,\,2016$ and June $30,\,2015$

	Years E	nded		
	June 30, 2016 \$	June 30, 2015 \$	Change \$	Change %
Research and development	3,360,878	2,555,754	805,124	32
General and administrative	2,853,140	2,168,899	684,241	32
Change in fair value of stock option and derivative liabilities	2,341,660	(627,433)	2,969,093	(473)
Change in fair value of derivative liability due to change in warrant terms	295,456	(23,658)	319,114	(1,349)
Loss on exchange of warrants	-	249,062	(249,062)	(100)
Foreign exchange loss	13,838	23,415	(9,577)	(41)
Interest expense	-	2,091	(2,091)	(100)
Interest income	(108)	(363)	255	(70)
Net loss	8,864,864	4,347,767	4,517,097	

Research and Development

Research and development expenses increased to \$3,360,878 for the year ended June 30, 2016 from \$2,555,754 for the year ended June 30, 2015. The increase was largely attributable to an increase in clinical development, travel, and non-cash expenses partially offset by decreases in pre-clinical research. Non-cash expenses included in research and development for the year ended June 30, 2016 were \$528,977 compared to \$36,284 in the year ended June 30, 2015. In the current period, the Company recognized non-cash expenses related to stock option expense and warrants issued for services. In the prior period, the Company recognized stock option expense only.

Excluding the impact of non-cash expenses, research and development expenses increased to \$2,831,901 from \$2,519,470 during the year ended June 30, 2016 compared to the year ended June 30, 2015. Clinical development costs increased in the current period compared to the prior period partially due to higher monitoring and direct clinic costs as the Company completed the 14-patient expansion portion of its phase I/II study. During the three months ended September 30, 2015 we announced full enrollment of the 14-patient expansion portion of our study. In addition, during 2016 the Company enrolled patients at five clinics, compared to three in 2015, which involves increased monitoring and data costs. In the prior period, we were enrolling single cohorts of three patients at a time which resulted in lower direct clinical, monitoring, and data management costs. Clinical development costs have also increased due to data management and FDA meeting preparation costs, as well as clinical set-up expenses that were not incurred in the prior period. Data management costs were incurred related to data collection and analysis for the dose escalation and 14-patient expansion studies. Clinical set-up expenses have been incurred as the Company begins preparation for its Phase III registration-directed study.

Travel costs increased during the year ended June 30, 2016 compared to the year ended June 30, 2015 as the Company attended several conferences in the current year in support of the release of data in new indications including pediatric brain tumors and ovarian cancer. The reduction in pre-clinical costs in the current year compared to the prior year is partially due to timing and partially due to grant funding. During the year ended June 30, 2015, several studies were ongoing at the B.C. Cancer Agency, MD Anderson, and the University of British Columbia. During the year ended June 30, 2016, studies were ongoing at the University of British Columbia and MD Anderson but the balance of the pre-clinical study plan was still being finalized. Also, the Company made more claims under its grant funding with the Government of Canada in the current year than in the prior year.

General and Administrative

General and administrative expenses were \$2,853,140 for the year ended June 30, 2016 compared to \$2,168,899 for the year ended June 30, 2015. The increase was partially attributable to an increase in non-cash expenses to \$659,957 in the year ended June 30, 2016 from \$331,803 for the year ended June 30, 2015. In relation to general and administrative expenses during the year ended June 30, 2016 the Company incurred non-cash expenses related to stock options, and shares and warrants issued for services while during the year ended June 30, 2015 the Company incurred non-cash expenses relating to stock options and for shares issued for services.

Excluding the impact of non-cash expenses, general and administrative expenses increased to \$2,193,183 during the year ended June 30, 2016 from \$1,837,096 for the year ended June 30, 2015. The principal reasons for the increase were higher professional fees, travel, and facilities costs. Professional fees increased during the year ended June 30, 2016 compared to the year ended June 30, 2015 due to higher fees related to partnering and business development activities as well as investor relations, stock exchange application preparation fees, and directors' fees. During the last quarter of 2016 the Company applied to list its common stock on Nasdaq and in 2016 the Company's Board of Directors was expanded by two seats as the Company has strengthened its corporate governance. Travel costs increased during the year ended June 30, 2016 compared to the year ended June 30, 2015 due to travel related to the Company's two financings completed during the year as well as follow up with investors subsequent to the closing of the financings. Facilities costs increased in the current year compared to the prior year largely due an increase in promotion costs as the Company launched its social media channels.

Change in fair value of stock option and derivative liabilities

Based on the terms of certain warrants issued by the Company, the Company determined that the warrants were a derivative liability which is recognized at fair value at the date of the transaction and re-measured at fair value every reporting period with gains or losses on the changes in fair value recorded in the consolidated statement of loss and comprehensive loss. The balances recognized during the year ended June 30, 2016 and 2015 were primarily due to changes in the Company's common stock price between the date the warrants were last valued on June 30, 2015 and 2014 respectively and June 30, 2016 and 2015 respectively which are the valuation dates used during the years ended June 30.

The Company recognized a loss of \$1,963,733 from the change in fair value of the derivative liability for the year ended June 30, 2016. In addition, the Company also recognized a total loss of \$295,456 which resulted from the change in fair value of the 2013 Placement Agent Warrants and the 2013 Investor Warrants upon their respective amendments. As of June 30, 2016 a significant portion of the 2013 Investor Warrants have been amended which should reduce the impact of the revaluation gains and losses in future periods.

For the year ended June 30, 2015 the Company recognized a gain of \$627,433 due to the change in fair value of the derivative liability. In addition, primarily as result of amending the Dividend Warrants during the year ended June 30, 2015, the Company recognized a gain of \$23,658. Also, during the year ended June 30, 2015, the Company exchanged certain 2013 Investor Warrants for shares of common stock resulting in the recognition of a loss of \$249,062 on the exchange.

Changes in the Company's common stock price can result in significant volatility in the Company's reported net loss due to its impact on the fair value of the derivative liability. As a result of revaluation gains and losses, the Company expects that its reported net income or loss will continue to fluctuate significantly.

Certain of the Company's stock options have been issued in CA\$. Of these, a portion have been classified as a stock option liability which is revalued at each reporting date. During the year ended June 30, 2016, the Company recognized a revaluation loss \$377,927 relating to the revaluation of these stock options. On June 30 2016, the Company amended 87,500 of these stock options held by three optionees such that the exercise price of the options was adjusted to be denominated in US\$. No other terms of the stock options were amended. As a result of the amendment, \$351,750 was reclassified to equity at June 30, 2016. Subsequent to June 30, 2016, an additional 43,750 stock options were amended in the same manner resulting in the remaining stock option liability being reclassified to equity.

Out-of-period adjustment

The consolidated statement of operations and comprehensive loss for the year ended June 30, 2016 includes a \$100,868 out-of-period adjustment related to re-measuring of the stock option liability that arose during the year ended June 30, 2015. This adjustment increased the stock based compensation expense and the corresponding stock option liability by \$100,868. The impact of these adjustments to current and prior periods is not material.

Foreign Exchange Gain

The Company's functional currency at June 30, 2016 is the USD but the Company incurs a portion of its expenses in CDN. The foreign exchange gains and losses are reported in other (income) loss in the Consolidated Statement of Loss and Comprehensive Loss.

The Company recognized a foreign exchange loss of \$13,838 for the year ended June 30, 2016 compared to a loss of \$23,415 for the year ended June 30, 2015. The change was due to changes in the exchange rate between the CDN and the USD and to varying levels of CDN cash and accounts payable.

Preferred Share Dividends and Interest Expense

For the year ended June 30, 2016 the Company recorded \$8,356 related to the dividend payable to Valent on our Series A preferred stock. The dividend has been recorded as a direct increase in accumulated deficit and was paid subsequent to June 30, 2016.

For the year ended June 30, 2015, the Company recognized \$6,267 related to the dividend payable to Valent and \$2,091 related to interest from June 30, 2014 to September 30, 2014 when the loan was converted to preferred shares. The dividend has been recorded as a direct increase in accumulated deficit and the \$2,091 has been recognized as interest expense.

The Company issued 30,360 shares of common stock on June 30, 2016 as a dividend on the Series B Preferred Stock and recognized \$238,326 as a direct increase in accumulated deficit.

Liquidity and Capital Resources

Year ended June 30, 2016 compared to the year ended June 30, 2015

	June 30, 2016 \$	June 30, 2015 \$	Change \$	Change %
Cash flows from operating activities	(5,145,814)	(3,853,069)	(1,292,745)	33
Cash flows from investing activities	(16,762)	-	(16,762)	(100)
Cash flows from financing activities	9,565,407	847,791	8,717,616	1,028

Operating Activities

Net cash used in operating activities increased to \$5,145,814 for the year ended June 30, 2016 from \$3,853,069 for the year ended June 30, 2015. During the year ended June 30, 2016 and 2015 the Company reported net losses of \$8,864,864 and \$4,347,767 respectively. The loss from the revaluation of the derivative liability was \$1,963,733 for the year ended June 30, 2016 compared to a gain of \$627,433 for the year ended June 30, 2015. During the year ended June 30, 2016, the Company also recognized a loss from the revaluation of the stock option liability of \$377,927. Excluding the impact of changes in the fair value of the derivative liability, non-cash items relating to amortization, loss due to changes in warrant terms, warrants and shares issued for services, and stock option expense totaled \$1,494,678 for the year ended June 30, 2016. Non-cash items relating to the accrued interest, gain due to changes in warrant terms, loss on exchange of warrants, shares issued for services, and stock option expense totaled \$595,582 for the year ended June 30, 2015. The most significant changes in non-cash working capital for the year ended June 30, 2016 were cash used in a reduction of accounts payable and accrued liabilities of \$178,263, cash used in a reduction of related party payables of \$47,376, and cash flow from a decrease in prepaid expenses of \$100,907. In the year ended June 30, 2015 the most significant item was cash from an increase in accounts payable and accrued liabilities of \$517,359.

Investing Activities

During the year ended June 30, 2016 the Company incurred \$16,762 in cash costs for the development of its web site. There were no investing activities during the year ended June 30, 2015.

Financing Activities

During the year ended June 30, 2016 the Company received net proceeds of \$6,540,821 from the issuance of Series B preferred shares, \$579,309 from the exercise of warrants, and \$2,453,633 in net proceeds from the completion of a public offering by the Company of common stock and common stock purchase warrants. Including deferred costs recorded by the Company at June 30, 2015, the total net cash proceeds of the public offering was \$1,903,514.

The Company received net proceeds of \$1,404,177 from the exercise of warrants during the year ended June 30, 2015.

In addition, the Company recorded \$8,356 and \$6,267 related to the dividend payable to Valent during the years ended June 30, 2016 and 2015 respectively.

Operating Capital and Capital Expenditure Requirements

Liquidity Risk

(See note 1 to the Consolidated Financial Statements)

For the year ended June 30, 2016, the Company reported a loss of \$8,854,364 and an accumulated deficit of \$32,227,359 at that date. As at June 30, 2016, the Company had cash and cash equivalents on hand of \$6,157,264. The Company does not have the prospect of achieving revenues in the near future and the Company will require additional funding to maintain its research and development projects and for general operations. There is a great degree of uncertainty with respect to the expenses the Company will incur in executing its business plan. In addition, the Company has not begun to commercialize or generate revenues from its product candidate.

Consequently, management is pursuing various financing alternatives to fund the Company's operations so it can continue as a going concern in the medium to longer term. During the year ended June 30, 2016, the Company completed a convertible preferred share private placement for net proceeds of \$6,540,821. In addition, subsequent to June 30, 2016, the Company received \$257,110 from the exercise of warrants. We believe, based on our current estimates, that we will be able to fund our operations beyond the next twelve months.

There is no assurance that our cost estimates will prove to be accurate or that unforeseen events, problems or delays will not occur that would require us to seek additional debt and/or equity funding. The ability of the Company to meet its obligations and continue the research and development of its product candidate is dependent on its ability to continue to raise adequate financing. There can be no assurance that such financing will be available to the Company in the amount required at any time or for any period or, if available, that it can be obtained on terms satisfactory to the Company. The Company may tailor its drug candidate program based on the amount of funding the Company raises.

Our future funding requirements will depend on many factors, including but not limited to:

- the rate of progress and cost of our clinical trials, preclinical studies and other discovery and research and development activities;
- the costs associated with establishing manufacturing and commercialization capabilities;
- the costs of acquiring or investing in businesses, product candidates and technologies;
- the costs of filing, prosecuting, defending and enforcing any patent claims and other intellectual property rights;
- the costs and timing of seeking and obtaining FDA and other regulatory approvals;
- the effect of competing technological and market developments; and
- the economic and other terms and timing of any collaboration, licensing or other arrangements into which we may enter.

Until we can generate a sufficient amount of product revenue to finance our cash requirements, which we may never do, we expect to finance future cash needs primarily through public or private equity offerings, debt financings or strategic collaborations. Although we are not reliant on institutional credit finance and therefore not subject to debt covenant compliance requirements or potential withdrawal of credit by banks, the current economic climate has also affected the availability of funds and activity in equity markets. We do not know whether additional funding will be available on acceptable terms, or at all. If we are not able to secure additional funding when needed, we may have to delay, reduce the scope of or eliminate one or more of our clinical trials or research and development programs or make changes to our operating plan. In addition, we may have to seek a partner for one or more of our product candidate programs at an earlier stage of development, which would lower the economic value of those programs to us.

Critical Accounting Policies

The preparation of financial statements, in conformity with generally accepted accounting principles in the United States, requires companies to establish accounting policies and to make estimates that affect both the amount and timing of the recording of assets, liabilities, revenues and expenses. Some of these estimates require judgments about matters that are inherently uncertain and therefore actual results may differ from those estimates.

A detailed presentation of all of the Company's significant accounting policies and the estimates derived therefrom is included in Note 4 to the Company's consolidated financial statements for the year ended June 30, 2015 contained in our Form 10-K/A filed with the SEC on November 16, 2015. While all of the significant accounting policies are important to the Company's consolidated financial statements, the following accounting policies and the estimates derived therefrom have been identified as being critical:

- Warrants and shares for services
- Stock options
- Derivative liability

Warrants and shares issued for services

Periodically, the Company has issued equity instruments for services provided by employees and nonemployees. The equity instruments are valued at the fair value of the instrument granted.

Stock options

The Company accounts for these awards under ASC 718, "Compensation - Stock Compensation" ("ASC 718"). ASC 718 requires measurement of compensation cost for all stock-based awards at fair value on the date of grant and recognition of compensation over the requisite service period for awards expected to vest. Compensation expense for unvested options to non-employees is revalued at each period end and is being amortized over the vesting period of the options. The determination of grant-date fair value for stock option awards is estimated using the Black-Scholes model, which includes variables such as the expected volatility of the Company's share price, the anticipated exercise behavior of its grantee, interest rates, and dividend yields. These variables are projected based on the Company's historical data, experience, and other factors. Changes in any of these variables could result in material adjustments to the expense recognized for non-cash expenses. Such value is recognized as expense over the requisite service period, net of estimated forfeitures, using the straight-line attribution method. The estimation of stock awards that will ultimately vest requires judgment, and to the extent actual results or updated estimates differ from current estimates, such amounts are recorded as a cumulative adjustment in the period estimates are revised. The Company considers many factors when estimating expected forfeitures, including type of awards granted, employee class, and historical experience. Actual results and future estimates may differ substantially from current estimates.

Derivative liability

The Company accounts for certain warrants under the authoritative guidance on accounting for derivative financial instruments indexed to, and potentially settled in, a company's own stock, on the understanding that in compliance with applicable securities laws, the warrants require the issuance of securities upon exercise and do not sufficiently preclude an implied right to net cash settlement. The Company classifies warrants in its balance sheet as a derivative liability which is fair valued at each reporting period subsequent to the initial issuance. As quoted prices for the derivative liability are not available, the Company uses a simulated probability valuation model to value the warrants. Determining the appropriate fair-value model and calculating the fair value of warrants requires considerable judgment. Any change in the estimates used may cause the value to be higher or lower than that reported. The estimated volatility of the Company's common stock at the date of issuance, and at each subsequent reporting period, is based on the historical volatility of similar life sciences companies. The risk-free interest rate is based on rates published by the government for bonds with a maturity similar to the expected remaining life of the warrants at the valuation date. The expected life of the warrants is assumed to be equivalent to their remaining contractual term.

Off-Balance Sheet Arrangements

We do not have any off balance sheet arrangements.

Item 7A. Quantitative and Qualitative Disclosures About Market Risk.

Not required for a smaller reporting company.

Item 8. Financial Statements.

DelMar Pharmaceuticals, Inc.

Consolidated Financial Statements **June 30, 2016** (in US dollars unless otherwise noted)



Report of Independent Registered Public Accounting Firm

To the Shareholders of DelMar Pharmaceuticals, Inc.

We have audited the accompanying consolidated balance sheets of DelMar Pharmaceuticals, Inc. and its subsidiaries as of June 30, 2016 and June 30, 2015 and the related consolidated statements of operations and comprehensive loss, changes in stockholders' accumulated equity (deficit) and cash flows for each of the years in the two-year period ended June 30, 2016. Management is responsible for these consolidated financial statements. Our responsibility is to express an opinion on these consolidated financial statements based on our audits.

We conducted our audits in accordance with the standards of the Public Company Accounting Oversight Board (United States). Those standards require that we plan and perform the audit to obtain reasonable assurance about whether the consolidated financial statements are free of material misstatement. Our audits of the consolidated financial statements included examining, on a test basis, evidence supporting the amounts and disclosures in the consolidated financial statements, assessing the accounting principles used and significant estimates made by management, and evaluating the overall consolidated financial statement presentation. We were not engaged to perform an audit of the company's internal control over financial reporting. Our audits included consideration of internal control over financial reporting as a basis for designing audit procedures that are appropriate in the circumstances, but not for the purpose of expressing an opinion on the effectiveness of the company's internal control over financial reporting. Accordingly, we express no such opinion. Our audits also included performing such other procedures as we considered necessary in the circumstances. We believe that our audits provide a reasonable basis for our opinions.

In our opinion, the consolidated financial statements referred to above present fairly, in all material respects, the financial position of DelMar Pharmaceuticals Inc. and its subsidiaries as of June 30, 2016 and June 30, 2015 and the results of their operations and their cash flows for each of the years in the two-year period ended June 30, 2016 in conformity with accounting principles generally accepted in the United States of America.

signed "PricewaterhouseCoopers LLP"

Chartered Professional Accountants

Vancouver, British Columbia September 12, 2016

PricewaterhouseCoopers LLP

PricewaterhouseCoopers Place, 250 Howe Street, Suite 700, Vancouver, British Columbia, Canada V6C 3S7

T: +1 604 806 7000, F: +1 604 806 7806, www.pwc.com/ca

"PwC" refers to PricewaterhouseCoopers LLP, an Ontario limited liability partnership.

	Note	June 30, 2016 \$	June 30, 2015 \$
	11000	<u> </u>	Ψ
Assets			
Current assets			
Cash and cash equivalents		6,157,264	1,754,433
Taxes and other receivables		18,387	25,831
Prepaid expenses		144,131	245,038
Deferred costs			550,119
		6,319,782	2,575,421
Intangible assets - net		36,017	-
		6,355,799	2,575,421
Liabilities			
Current liabilities			
Accounts payable and accrued liabilities		584,002	762,265
Related party payables	6	43,444	90,820
		627,446	853,085
Stock option liability	2,5	175,875	179,445
Th. 1 (2) 12 1 19 (4	60 2 5 00	2264204
Derivative liability	4	693,700	2,364,381
		1,497,021	3,396,911
Stockholders' accumulated equity (deficit)			
Preferred stock			
Authorized			
5,000,000 shares, \$0.001 par value			
Issued and outstanding			
278,530 Series A shares at June 30, 2016 (June 30, 2015 – 278,530)	3,5	278,530	278,530
902,238 Series B shares at June 30, 2016 (June 30, 2015 – none)	5	6,294,255	
1 special voting share at June 30, 2016 (June 30, 2015 – 1)		-	-
Common stock			
Authorized			
50,000,000 shares, \$0.001 par value			
11,187,023 issued at June 30, 2016 (June 30, 2015 – 9,864,175)	5	11,187	9,864
Additional paid-in capital	5	28,833,105	17,392,800
Additional pald-in capital	3	26,633,103	17,392,800
Warrants	5	1,658,382	89,432
		-,	55,.52
Accumulated deficit		(32,237,859)	(18,613,294)
		, ,	
Accumulated other comprehensive income		21,178	21,178
		4,858,778	(821,490)
		6,355,799	2,575,421

Nature of operations, corporate history, and liquidity risk (note 1) Commitments and contingencies (note 8)

Subsequent events (note 11)

The accompanying notes are an integral part of these consolidated financial statements.

	Note	Year ended June 30, 2016	Year ended June 30, 2015
Expenses			
Research and development		3,360,878	2,555,754
General and administrative		2,853,140	2,168,899
		6,214,018	4,724,653
Other loss (income)			
Change in fair value of stock option and derivative liabilities	4	2,341,660	(627,433)
Change in fair value of derivative liability due to change in warrant terms	4	295,456	(23,658)
Loss on exchange of warrants	4	-	249,062
Foreign exchange loss		13,838	23,415
Interest expense	3	-	2,091
Interest income		(108)	(363)
		2,650,846	(376,886)
Net and comprehensive loss for the year		8,864,864	4,347,767
Basic and diluted loss share		0.81	0.46
Basic weighted average number of shares		10,948,481	9,516,879

The accompanying notes are an integral part of these consolidated financial statements.

	Number of shares	Common stock \$	Additional paid-in capital	Accumulated other comprehensive income	Preferred stock \$	Warrants	Accumulated deficit	Stockholders' equity (deficiency)
Balance – June 30, 2014	8,998,277	8,998	13,176,472	21,178	_	151,451	(14,259,260)	(901,161)
Exercise of Investor Warrants	-,,,,,,,,,,,,,,,,,,,,,,,,,,,,,,,,,,,,,,	-,,,,	,-,-,-,-			202,102	(=1,==>,===)	(2 2 2,2 2 2)
net of cash issue costs	496,519	497	1,265,680	_	_	_	_	1,266,177
Reclassification of derivative			,,					, ,
liability to equity upon								
exercise of Investor Warrants								
(note 4)	_	_	391,422	-	-	_	_	391,422
Shares issued upon the exchange			,					,
of warrants	236,379	236	977,661	_	_	_	_	977,897
Amendment of warrants (note 4)	-	-	975,278	-	-	-	-	975,278
Reclassification of stock option			,					,
liability	-	_	38,038	-	-	-	-	38,038
Exercise of CA \$0.50 broker								ĺ
warrants	86,250	86	187,293	_	_	(49,379)	_	138,000
Expiration of broker warrants	-	-	12,640	-	-	(12,640)	-	-
Issuance of Series A preferred			, i			, , ,		
stock (note 3)	_	_	-	-	278,530	_	_	278,530
Shares issued for services	46,750	47	181,140	-		-	-	181,187
Stock-based compensation		-	187,176	-	-	-	-	187,176
Series A preferred stock			,					,
dividend (note 3)	_	_	-	-	_	-	(6,267)	(6,267)
Loss for the year	_	_	-	_	-	_	(4,347,767)	(4,347,767)
Balance - June 30, 2015	9,864,175	9,864	17,392,800	21,178	278,530	89,432	(18,613,294)	(821,490)
Issuance of shares and warrants				ŕ	Í			
- net of issue costs	1,069,417	1,069	1,201,662	-	=	671,189	-	1,873,920
Issuance of Series B Preferred								
Shares – net of issue costs	-	-	4,513,019	-	6,294,255	246,566	(4,513,019)	6,540,821
Shares issued for services	27,500	28	146,872	-		· -	-	146,900
Warrants issued for services	-	-	-	-	-	677,445	-	677,445
Reclassification of stock option								
liability (note 5)	-	-	381,497	-	-	-	-	381,497
Warrants exercised for cash	186,167	186	891,265	-	-	(26,250)	-	865,201
Cashless exercise of warrants								
(note 4)	9,404	9	76,530					76,539
Amendment of warrants	9,404	9	70,330	-	-	-	-	70,339
(note 4)			3,597,032					3,597,032
Stock-based compensation	-	-	3,397,032	-	-	-	-	394,133
Series A preferred stock	-	-	394,133	-	-	-	-	394,133
dividend (note 3)							(8,356)	(8,356)
Series B preferred stock	-	-	-	-	-	-	(8,330)	(8,330)
dividend	30,360	31	238,295				(238,326)	
Loss for the year	30,300	31	230,293	<u>-</u>	-	-	(8,864,864)	(8,864,864)
Loss for the year							(0,004,004)	(0,004,004)
Balance - June 30, 2016	11 107 022	11 107	20 022 105	21 170	6 572 705	1 650 202	(22 227 050)	1 050 770
Daiance - June 30, 2010	11,187,023	11,187	28,833,105	21,178	6,572,785	1,658,382	(32,237,859)	4,858,778

The accompanying notes are an integral part of these consolidated financial statements.

	Year ended June 30, 2016 \$	Year ended June 30, 2015
Cash flows from operating activities		
(Loss) income for the period	(8,864,864)	(4,347,767)
Items not affecting cash		
Amortization	10,288	-
Accrued interest	-	2,091
Change in fair value of stock option and derivative liabilities	2,341,660	(627,433)
Change in fair value of derivative liability due to change in warrant terms	295,456	(23,658)
Loss on exchange of warrants	-	249,062
Shares issued for services	146,900	181,187
Warrants issued for services	647,902	-
Stock option expense	394,132	186,900
Changes in non-cash working capital		
Taxes and other receivables	7,444	(16,259)
Prepaid expenses	100,907	(10,411)
Accounts payable and accrued liabilities	(178,263)	517,359
Related party payables	(47,376)	35,860
	(5,145,814)	(3,853,069)
Cash flows from investing activities		
Intangible assets	(16,762)	-
	(16,762)	-
Cash flows from financing activities		
Net proceeds from the issuance of Series B Preferred Stock	6,540,821	-
Net proceeds from the issuance of shares and warrants	2,453,633	_
Proceeds from the exercise of warrants	579,309	1,404,177
Deferred costs	-	(550,119)
Series A preferred stock dividend	(8,356)	(6,267)
•	(1,911.3)	(3)
	9,565,407	847,791
		<u> </u>
Increase (decrease) in cash and cash equivalents	4,402,831	(3,005,278)
Cash and cash equivalents - beginning of year	1,754,433	4,759,711
Cash and cash equivalents - end of year	6,157,264	1,754,433
Supplementary information (note 9)		
supplementary maximum (note),		

(in US dollars unless otherwise noted)

1 Nature of operations, corporate history and liquidity risk

Nature of operations

DelMar Pharmaceuticals, Inc. (the "Company") is a clinical stage drug development company with a focus on the treatment of cancer. We are conducting clinical trials in the United States with our product candidate, VAL-083, as a potential new treatment for glioblastoma multiforme ("GBM"), the most common and aggressive form of brain cancer. We have also acquired certain exclusive commercial rights to VAL-083 in China where it is approved as a chemotherapy for the treatment of chronic myelogenous leukemia ("CML") and lung cancer. In order to accelerate our development timelines and reduce technical risk, we leverage existing clinical and commercial data from a wide range of sources. We plan to seek marketing partnerships in China in order to potentially generate future royalty revenue.

The address of the Company's administrative offices is Suite 720 - 999 West Broadway, Vancouver, British Columbia, V5Z 1K5 with clinical operations located at 3485 Edison Way, Suite R, Menlo Park, California, 94025.

Corporate history

The Company is a Nevada corporation formed on June 24, 2009 under the name Berry Only Inc. On January 25, 2013 (the "Closing Date"), the Company entered into and closed an exchange agreement (the "Exchange Agreement"), with Del Mar Pharmaceuticals (BC) Ltd. ("DelMar (BC)"), 0959454 B.C. Ltd. ("Callco"), and 0959456 B.C. Ltd. ("Exchangeco") and the security holders of DelMar (BC). Upon completion of the Exchange Agreement, DelMar (BC) became a wholly-owned subsidiary of the Company (the "Reverse Acquisition").

DelMar Pharmaceuticals, Inc. is the parent company of DelMar (BC), a British Columbia, Canada corporation incorporated on April 6, 2010, which is a clinical stage company with a focus on the development of drugs for the treatment of cancer. The Company is also the parent company to Callco and Exchangeco which are British Columbia, Canada corporations. Callco and Exchangeco were formed to facilitate the Reverse Acquisition.

References to the Company refer to the Company and its wholly-owned subsidiaries, DelMar (BC), Callco and Exchangeco.

Liquidity risk

For the year ended June 30, 2016, the Company reported a loss of \$8,864,864 and an accumulated deficit of \$32,237,859 at that date. As at June 30, 2016, the Company had cash and cash equivalents on hand of \$6,157,264. The Company does not have the prospect of achieving revenues in the near future and the Company will require additional funding to maintain its research and development projects and for general operations. There is a great degree of uncertainty with respect to the expenses the Company will incur in executing its business plan. In addition, the Company has not begun to commercialize or generate revenues from its product candidate.

DelMar Pharmaceuticals, Inc.

Notes to Consolidated Financial Statements

June 30, 2016

(in US dollars unless otherwise noted)

Consequently, management is pursuing various financing alternatives to fund the Company's operations so it can continue as a going concern in the medium to longer term. During the year ended June 30, 2016, the Company completed a convertible preferred share private placement for net cash proceeds of \$6,540,821. In addition, subsequent to June 30, 2016, the Company received \$257,110 in proceeds from the exercise of share purchase warrants (note 11). We believe, based on our current estimates, that we will be able to fund our operations beyond the next twelve months.

There is no assurance that our cost estimates will prove to be accurate or that unforeseen events, problems or delays will not occur that would require us to seek additional debt and/or equity funding. The ability of the Company to meet its obligations and continue the research and development of its product candidate is dependent on its ability to continue to raise adequate financing. There can be no assurance that such financing will be available to the Company in the amount required at any time or for any period or, if available, that it can be obtained on terms satisfactory to the Company. The Company may tailor its drug candidate development program based on the amount of funding the Company raises.

2 Significant accounting policies

Reverse Stock Split

On May 16, 2016, the Company filed a Certificate of Change with the Secretary of State of Nevada that effected a 1-for-4 (1:4) reverse stock split of its common stock, par value \$0.001 per share. The reverse split became effective on May 20, 2016. Pursuant to the Certificate of Change, the Company's authorized common stock was decreased in the same proportion as the split resulting in a decrease from 200,000,000 authorized shares of common stock to 50,000,000 shares authorized. The par value of its common stock was unchanged at \$0.001 per share, post-split. All warrants, stock options, conversion ratios, and per share information in these consolidated financial statements give retroactive effect to this 1-for-4 reverse stock split. The Company's authorized and issued preferred stock was not affected by the split.

Basis of presentation

The financial statements of the Company have been prepared in accordance with United States generally accepted accounting principles ("US GAAP") and are presented in United States dollars. The Company's functional currency is the United States dollar.

The principal accounting policies applied in the preparation of these consolidated financial statements are set out below and have been consistently applied to all periods presented.

Consolidation

The consolidated financial statements include the accounts of Del Mar (BC), Callco, and Exchangeco as of and for the year ended June 30, 2016. Inter-company balances and transactions have been eliminated on consolidation.

Use of estimates

The preparation of financial statements in conformity with US GAAP requires management to make estimates and assumptions about future events that affect the reported amounts of assets, liabilities, expenses, contingent assets and contingent liabilities as at the end or during the reporting period. Actual results could significantly differ from those estimates. Significant areas requiring management to make estimates include the derivative liability and the valuation of equity instruments issued for services. Further details of the nature of these assumptions and conditions may be found in the relevant notes to these consolidated financial statements.

(in US dollars unless otherwise noted)

Cash and cash equivalents

Cash and cash equivalents consist of cash on deposit and highly liquid short-term interest bearing securities with maturities at the date of purchase of three months or less. Cash and cash equivalents are held at recognized Canadian and United States financial institutions. Interest earned is recognized in the consolidated statement of operations and comprehensive loss.

Foreign currency translation

The functional currency of the Company at June 30, 2016 is the United States dollar. Transactions that are denominated in a foreign currency are remeasured into the functional currency at the current exchange rate on the date of the transaction. Any foreign-currency denominated monetary assets and liabilities are subsequently remeasured at current exchange rates, with gains or losses recognized as foreign exchange losses or gains in the consolidated statement of operations and comprehensive loss. Non-monetary assets and liabilities are translated at historical exchange rates. Expenses are translated at average exchange rates during the period. Exchange gains and losses are included in consolidated statement of operations and comprehensive loss for the period.

Current and future income taxes

The Company follows the liability method of accounting for income taxes. Under this method, current income taxes are recognized for the estimated income taxes payable for the current period. Income taxes are accounted for using the asset and liability method of accounting. Future income taxes are recognized for the future income tax consequences attributable to differences between the carrying values of assets and liabilities and their respective income tax bases and for loss carry-forwards. Future income tax assets and liabilities are measured using enacted income tax rates expected to apply to taxable income in the periods in which temporary differences are expected to be recovered or settled. The effect on future income tax assets and liabilities of a change in tax laws or rates is included in earnings in the period that includes the enactment date. When realization of future income tax assets does not meet the more-likely-than-not criterion for recognition, a valuation allowance is provided.

(in US dollars unless otherwise noted)

Financial instruments

The Company has financial instruments that are measured at fair value. To determine the fair value, we use the fair value hierarchy for inputs used in measuring fair value that maximizes the use of observable inputs and minimizes the use of unobservable inputs by requiring that the most observable inputs be used when available. Observable inputs are inputs market participants would use to value an asset or liability and are developed based on market data obtained from independent sources. Unobservable inputs are inputs based on assumptions about the factors market participants would use to value an asset or liability. The three levels of inputs that may be used to measure fair value are as follows:

- Level one inputs utilize quoted prices (unadjusted) in active markets for identical assets or liabilities;
- Level two inputs are inputs other than quoted prices included in Level 1 that are observable for the asset or liability, either
 directly or indirectly such as interest rates, foreign exchange rates, and yield curves that are observable at commonly quoted
 intervals; and
- Level three unobservable inputs developed using estimates and assumptions, which are developed by the reporting entity and reflect those assumptions that a market participant would use.

Assets and liabilities are classified based on the lowest level of input that is significant to the fair value measurements. Changes in the observability of valuation inputs may result in a reclassification of levels for certain securities within the fair value hierarchy.

The Company's financial instruments consist of cash and cash equivalents, taxes and other receivables, accounts payable and accrued liabilities, related party payables and derivative liability. The carrying values of cash and cash equivalents, taxes and other receivables, accounts payable and accrued liabilities and related party payables approximate their fair values due to the immediate or short-term maturity of these financial instruments.

Derivative liability

The Company accounts for certain warrants under the authoritative guidance on accounting for derivative financial instruments indexed to, and potentially settled in, a company's own stock, on the understanding that in compliance with applicable securities laws, the warrants require the issuance of securities upon exercise and do not sufficiently preclude an implied right to net cash settlement. The Company classifies these warrants on its balance sheet as a derivative liability which is fair valued at each reporting period subsequent to the initial issuance. The Company has used a simulated probability valuation model to value the warrants. Determining the appropriate fair-value model and calculating the fair value of warrants requires considerable judgment. Any change in the estimates (specifically probabilities) used may cause the value to be higher or lower than that reported. The estimated volatility of the Company's common stock at the date of issuance, and at each subsequent reporting period, is based on the historical volatility of similar life sciences companies. The risk-free interest rate is based on rates published by the government for bonds with a maturity similar to the expected remaining life of the warrants at the valuation date. The expected life of the warrants is assumed to be equivalent to their remaining contractual term.

a) Fair value of derivative liability

The derivative is not traded in an active market and the fair value is determined using valuation techniques. The Company uses judgment to select a variety of methods to make assumptions that are based on specific management plans and market conditions at the end of each reporting period. The Company uses a fair value estimate to determine the fair value of the derivative liability. The carrying value of the derivative liability would be higher or lower as management estimates around specific probabilities change. The estimates may be significantly different from those recorded in the consolidated financial statements because of the use of judgment and the inherent uncertainty in estimating the fair value of these instruments that are not quoted in an active market. All changes in the fair value are recorded in the consolidated statement of operations and comprehensive loss each reporting period. This is considered to be a Level 2 financial instrument.

The Company has the following liabilities under the fair value hierarchy:

	June 30, 2016		
Liability	Level 1 Leve	Level 3	
Derivative liability			
	June 30,	June 30, 2015	
Liability	Level 1 Leve	Level 3	
Derivative liability	- 2,364	-,381	

Out- of- period adjustment

The consolidated statement of operations and comprehensive loss for the year ended June 30, 2016 includes a \$100,868 out-of-period adjustment related to the re-measuring of the stock option liability that arose during the year ended June 30, 2015. This adjustment increased the stock based compensation expense and the corresponding stock option liability by \$100,868. The impact of these adjustments to current and prior periods is not material.

(in US dollars unless otherwise noted)

Intangible assets

Website development costs

Website development costs are stated at cost less accumulated amortization. The Company capitalizes website development costs associated with graphics design and development of the website application and infrastructure. Costs related to planning, content input, and website operations are expensed as incurred. The Company amortizes website development costs on a straight-line basis over three years. The website costs consist of \$16,762 in cash costs and \$29,543 in non-cash consideration in the form of the issuance of warrants. The Company recognized \$10,288 and \$0 respectively, in amortization during the years ended June 30, 2016 and 2015.

Patents

Expenditures associated with the filing, or maintenance of patents, licensing or technology agreements are expensed as incurred. Costs previously recognized as an expense are not recognized as an asset in subsequent periods. Once the technology has achieved commercialization, patent costs will be deferred and amortized over the remaining life of the related patent.

Research and development costs (including clinical trial expenses)

Research and development expenses include payroll, employee benefits, stock-based compensation expense, and other headcount-related expenses associated with product research and development. Research and development expenses also include third-party development and clinical trial expenses noted below. Such costs related to product research and development are included in research and development expense until the point that technological feasibility is reached, which for our drug candidate, is generally shortly before the drug is approved by the relevant food and drug administration. Once technological feasibility is reached, such costs are capitalized and amortized to cost of revenue over the estimated life of the product.

Clinical trial expenses are a component of research and development costs and include fees paid to contract research organizations, investigators and other service providers who conduct specific research for product development activities on behalf of the Company. The amount of clinical trial expenses recognized in a period related to service agreements is based on estimates of the work performed on an accrual basis. These estimates are based on patient enrollment, services provided and goods delivered, contractual terms and experience with similar contracts. The Company monitors these factors to the extent possible and adjusts our estimates accordingly. Prepaid expenses or accrued liabilities are adjusted if payments to service providers differ from estimates of the amount of service completed in a given period.

Research and development costs are expensed in the period incurred. At June 30, 2016 and 2015 all research and development costs have been expensed.

Shares for services

The Company has issued equity instruments for services provided by employees and non-employees. The equity instruments are valued at the fair value of the instrument granted.

Stock options

The Company accounts for these awards under Accounting Standards Codification ("ASC") 718, "Compensation - Stock Compensation" ("ASC 718"). ASC 718 requires measurement of compensation cost for all stock-based awards at fair value on the date of grant and recognition of compensation over the requisite service period for awards expected to vest. Compensation expense for unvested options to non-employees is revalued at each period end and is being amortized over the vesting period of the options. The determination of grant-date fair value for stock option awards is estimated using the Black-Scholes model, which includes variables such as the expected volatility of the Company's share price, the anticipated exercise behavior of its grantee, interest rates, and dividend yields. These variables are projected based on the Company's historical data, experience, and other factors. Changes in any of these variables could result in material adjustments to the expense recognized for share-based payments. Such value is recognized as expense over the requisite service period, net of estimated forfeitures, using the straight-line attribution method. The estimation of stock awards that will ultimately vest requires judgment, and to the extent actual results or updated estimates differ from current estimates, such amounts are recorded as a cumulative adjustment in the period estimates are revised. The Company considers many factors when estimating expected forfeitures, including type of awards granted, employee class, and historical experience. Actual results and future estimates may differ substantially from current estimates.

Comprehensive income

In accordance with ASC 220, "Comprehensive Income" ("ASC 220") all components of comprehensive income, including net loss, are reported in the financial statements in the period in which they are recognized. Comprehensive income is defined as the change in equity during a period from transactions and other events and circumstances from non-owner sources. Net loss and other comprehensive (income) loss, including foreign currency translation adjustments, are reported, net of any related tax effect, to arrive at comprehensive income. No taxes were recorded on items of other comprehensive income.

Loss per share

Income or loss per share is calculated based on the weighted average number of common shares outstanding. For the years ended June 30, 2016 and 2015 diluted loss per share does not differ from basic loss per share since the effect of the Company's warrants, stock options, and convertible preferred shares are anti-dilutive. At June 30, 2016, potential common shares of 5,468,876 (2015 - 4,266,968) related to outstanding warrants and stock options and 2,255,595 (2015 - 0) relating to outstanding convertible preferred shares were excluded from the calculation of net loss per common share because their inclusion would be anti-dilutive.

Segment information

The Company identifies its operating segments based on business activities, management responsibility and geographical location. The Company operates within a single operating segment being the research and development of cancer indications, and operates in one geographic area, being North America. All of the Company's assets are located in either Canada or the United States.

Recent accounting pronouncements

From time to time, new accounting pronouncements are issued by the Financial Accounting Standards Board ("FASB") or other standard setting bodies that are adopted by the Company as of the specified effective date. Unless otherwise discussed, we believe that the impact of recently issued standards that are not yet effective will not have a material impact on our financial position or results of operations upon adoption.

(in US dollars unless otherwise noted)

ASU 2016-09, Compensation—Stock Compensation (Topic 718): Improvements to Employee Share-Based Payment Accounting.

The amendments in this update change existing guidance related to accounting for employee share-based payments affecting the income tax consequences of awards, classification of awards as equity or liabilities, and classification on the statement of cash flows. ASU 2016-09 is effective for annual reporting periods beginning after December 15, 2016, including interim periods within those annual periods, with early adoption permitted. The Company is currently evaluating the potential impact of the adoption of this standard.

ASU 2016-02, Leases (Topic 842).

The new standard establishes a right-of-use ("ROU") model that requires a lessee to record a ROU asset and a lease liability on the consolidated balance sheet for all leases with terms longer than 12 months. Leases will be classified as either finance or operating, with classification affecting the pattern of expense recognition in the consolidated income statement. ASU 2016-02 is effective for annual periods beginning after December 15, 2018, including interim periods within those annual periods, with early adoption permitted. A modified retrospective transition approach is required for lessees for capital and operating leases existing at, or entered into after, the beginning of the earliest comparative period presented in the financial statements, with certain practical expedients available. The Company is currently evaluating the potential impact of the adoption of this standard.

ASU No. 2016-01, Financial Instruments - Overall (Subtopic 825-10): Recognition and Measurement of Financial Assets and Financial Liabilities.

The updated guidance enhances the reporting model for financial instruments, and requires entities to use the exit price notion when measuring the fair value of financial instruments for disclosure purposes, and the separate presentation of financial assets and financial liabilities by measurement category and form of financial asset (i.e., securities or loans and receivables) on the balance sheet or the accompanying notes to the financial statements. The guidance is effective for annual and interim reporting periods beginning after December 15, 2017. The Company is currently assessing this standard for its impact on future reporting periods.

ASU No. 2015-17, Balance Sheet Classification of Deferred Taxes ("ASU 2015-17")

The guidance requires entities to present deferred tax assets and deferred tax liabilities as noncurrent in a classified balance sheet. The ASU simplifies the current guidance in ASC Topic 740, Income Taxes, which requires entities to separately present deferred tax assets and liabilities as current and noncurrent in a classified balance sheet. ASU 2015-17 is effective for fiscal years beginning after December 15, 2016, and interim periods within those annual periods. Early adoption is permitted for all entities as of the beginning of an interim or annual reporting period. The Company expects that this guidance will have no effect on the Consolidated Financial Statements.

Accounting Standards Update ("ASU") 2014-15 - Disclosure of Uncertainties about an Entity's Ability to Continue as a Going Concern

(in US dollars unless otherwise noted)

The objective of the guidance is to require management to explicitly assess an entity's ability to continue as a going concern, and to provide related footnote disclosures in certain circumstances. In connection with each annual and interim period, management will assess if there is substantial doubt about an entity's ability to continue as a going concern within one year after the issuance date of an entity's financial statements. The new standard defines substantial doubt and provides examples of indicators thereof. The definition of substantial doubt incorporates a likelihood threshold of "probable" similar to the current use of that term in U.S. GAAP for loss contingencies. The new standard will be effective for all entities in the first annual period ending after December 15, 2016 (December 31, 2016 for calendar year-end entities). Earlier application is permitted. The Company is currently assessing this standard for its impact on future reporting periods.

3 Valent Technologies LLC agreements

On September 12, 2010 the Company entered into a Patent Assignment Agreement (the "Assignment Agreement") with Valent Technologies, LLC ("Valent") pursuant to which under certain circumstances Valent agreed to assign, convey and transfer to the Company all its right, title and interest in and to the patents for VAL-083 owned by Valent. As part of the Assignment Agreement, the Company issued Valent 125,000 share purchase warrants exercisable at CDN \$2.00 until February 1, 2017. The Company has since satisfied the requirements under the Assignment Agreement and now owns all rights and title to VAL-083 and is responsible for the drug's further development and commercialization. In accordance with the terms of the Assignment Agreement, Valent is entitled to receive a future royalty on revenues derived from the development and commercialization of VAL-083. In the event that the Company terminates the agreement, the Company may be entitled to receive royalties from Valent's subsequent development of VAL-083 depending on the development milestones the Company has achieved prior to the termination of the Assignment Agreement.

On September 30, 2014, the Company entered into an exchange agreement (the "Valent Exchange Agreement") with Valent. Pursuant to the Valent Exchange Agreement, Valent exchanged its then loan payable in the outstanding amount of \$278,530 (including aggregate accrued interest to September 30, 2014 of \$28,530), issued to Valent by DelMar (BC), for 278,530 shares of the Company's Series A Preferred Stock (note 5).

One of the Company's officers and directors is a principal of Valent and as result Valent is a related party to the Company (note 6).

(in US dollars unless otherwise noted)

4 Derivative liability

The Company has issued common stock purchase warrants. Based on the terms of certain of these warrants the Company determined that the warrants were a derivative liability which is recognized at fair value at the date of the transaction and re-measured at fair value each reporting period with the changes in fair value recorded in the consolidated statement of operations and comprehensive loss.

2013 Investor Warrants

During the quarter ended March 31, 2013, the Company entered into and closed a series of subscription agreements with accredited investors (the "Investors"), pursuant to which the Company issued an aggregate of 3,281,250 units at a purchase price of \$3.20 per unit, for aggregate gross proceeds of \$10,500,000 (the "Private Offering"). Each unit consists of one share of common stock and one five-year warrant (the "2013 Investor Warrants") to purchase one share of common stock at an exercise price of \$3.20. The exercise price of the 2013 Investor Warrants was subject to adjustment in the event that the Company issues common stock at a price lower than the exercise price, subject to certain exceptions. The 2013 Investor Warrants are redeemable by the Company at a price of \$0.001 per 2013 Investor Warrant at any time subject to the conditions that (i) the Company's common stock has traded for twenty (20) consecutive trading days with a closing price of at least \$6.40 per share with an average trading volume of 50,000 shares per day, and (ii) the underlying shares of common stock are registered for resale.

As a result of the financing completed by the Company during the quarter ended September 30, 2015 (note 5) the exercise price of the 2013 Investor Warrants was reduced from \$3.20 to \$3.144 resulting in the recognition of a loss of \$8,098.

Year ended June 30, 2016

2013 Investor Warrant exercises

During the year ended June 30, 2016, 144,500 2013 Investor Warrants were exercised for cash at an exercise price of \$3.144 per share. The Company received proceeds of \$454,308 from these exercises. The warrants that have been exercised were revalued at their exercise date and then the reclassification to equity was recorded resulting in \$285,895 of the derivative liability being reclassified to equity.

2013 Investor Warrant amendments

During the year ended June 30, 2016, the Company entered into amendments (the "2013 Investor Warrant Amendments") with the holders of certain 2013 Investor Warrants. Pursuant to the 2013 Investor Warrant Amendments, 767,560 2013 Investor Warrants were amended to extend the expiration date to March 31, 2019 and remove the provision requiring an adjustment of the exercise price in the event the Company sells common stock at a purchase price lower than the current warrant exercise price. As a result of the 2013 Investor Warrant Amendments, the Company has recognized a loss of \$31,491 and has reclassified \$1,319,480 from the derivative liability to equity. The 2013 Investor Warrants were revalued to the date of the amendment and were then reclassified to equity.

DelMar Pharmaceuticals, Inc.

Notes to Consolidated Financial Statements

June 30, 2016

(in US dollars unless otherwise noted)

Year ended June 30, 2015

2013 Investor Warrant exercises

During the year ended June 30, 2015 the Company concluded a tender offer whereby the holders of the 2013 Investor Warrants had the opportunity to exercise their warrants at an exercise price of \$2.60. Under the tender offer, a total of 190,557 warrants were exercised for net proceeds of \$470,676 after payment by the Company of a 5% warrant agent fee of \$24,772. Also, during the year ended June 30, 2015, an additional 305,962 warrants were exercised at an exercise price of \$2.60 per warrant. The Company received proceeds of \$795,501 from these exercises.

As a result of all of the 2013 Investor Warrant exercises during the year ended June 30, 2015, the Company received net proceeds of \$1,266,177 from the exercise of 496,519 warrants. The 2013 Investor Warrants that have been exercised were revalued at their exercise date and then the reclassification to equity was recorded resulting in \$391,422 of the derivative liability being reclassified to equity.

2013 Investor Warrant exchanges

Pursuant to an opportunity to receive one share of common stock for every three 2013 Investor Warrants held by investors, during the year ended June 30, 2015 the Company issued 236,379 shares of common stock in exchange for 709,135 2013 Investor Warrants. The 2013 Investor Warrants that were exchanged were revalued at their exchange date and then a reclassification to equity was recorded. The reclassification to equity upon the exchange was \$728,835. The Company recognized an aggregate loss of \$249,062 at the time of the exchanges.

2013 Placement Agent Warrants

Also in connection with the Reverse Acquisition (note 1), on March 6, 2013 the Company issued 1,312,500 warrants (the "2013 Placement Agent Warrants") that are exercisable at \$3.20 per share until March 6, 2018 but can be exercised on a cashless basis. The exercise price of the 2013 Placement Agent Warrants was subject to adjustment in the event that the Company issues common stock at a price lower than the exercise price, subject to certain exceptions. As a result of the financing completed by the Company during the quarter ended September 30, 2015 (note 5) the exercise price of the 2013 Placement Agent Warrants was reduced from \$3.20 to \$3.144 resulting in a loss of \$13,467.

On December 30, 2015, the Company entered into amendments (the "2013 Placement Agent Warrant Amendments") with the holders of the 2013 Placement Agent Warrants. Pursuant to the 2013 Placement Agent Warrant Amendments, 1,262,500 2013 Placement Agent Warrants were amended to extend the expiration date to June 30, 2019 and remove the provision requiring an adjustment of the exercise price in the event the Company sells common stock at a purchase price lower than the current warrant exercise price. As a result of the 2013 Placement Agent Warrant Amendments, the Company has recognized a loss of \$242,400 and has reclassified \$2,277,550 from the derivative liability to equity resulting in an increase to equity of \$2,035,150. The 2013 Placement Agent Warrants were revalued to the date of the amendment and were then reclassified to equity.

(in US dollars unless otherwise noted)

Dividend Warrants

Certain warrants issued pursuant to a warrant dividend (the "Dividend Warrants") are exercisable at \$5.00 per share until January 24, 2018. The Dividend Warrants are exercisable at such times as the underlying shares of common stock are registered for resale. Upon issuance the Dividend Warrants were redeemable by the Company at a price of \$0.001 per Dividend Warrant at any time commencing 18 months following the date of issuance subject to the conditions that (i) the Company's common stock has traded for twenty (20) consecutive trading days with a closing price of at least \$10.00 per share and (ii) the underlying shares of common stock are registered for resale. Subject to the conditions set forth therein, the Dividend Warrants may be redeemed by the Company upon not less than sixty (60) days nor more than ninety (90) days prior written notice.

On October 31, 2014, the Company and all of its Dividend Warrant holders entered into amendments to the Dividend Warrants such that the Company's redemption rights and certain provisions of the Dividend Warrant agreements relating to potential cash settlement of the Dividend Warrants were revalued to the date of the amendment on October 31, 2014 which resulted in a reclassification to equity of \$975,278.

2015 Agent Warrants

As part of the Company's financing completed during the quarter ended September 30, 2015 (note 5), the Company issued 23,477 warrants to certain placement agents ("2015 Agent Warrants"). The 2015 Agent Warrants are exercisable at a per share price equal to \$3.00 during the five-year period commencing six months from the effective date of the Public Offering, which period shall not extend further than five years from the effective date of the Public Offering. Therefore, all 2015 Agent Warrants expire on July 15, 2020. During the year ended June 30, 2016, 31 2015 Agent Warrants were exercised on a cashless basis for 21 shares of common stock resulting in a reclassification to equity of \$133.

Warrants issued for services

During the year ended December 31, 2013, the Company issued 75,000 warrants for services. The warrants were issued on September 12, 2013 and are exercisable on a cashless basis at an exercise price of \$7.04 for five years. During the year ended June 30, 2016, 31,250 warrants were exercised on a cashless basis for 9,383 shares of common stock resulting in a reclassification to equity of \$76,406.

The Company's derivative liability is summarized as follows:

	June 30, 2016 \$	June 30, 2015 \$
Opening balance	2,364,381	5,111,007
Change in fair value of warrants	1,963,733	(627,433)
Change in fair value due to change in warrant terms	295,456	(23,658)
Reclassification to equity upon amendment of warrants	(3,597,030)	(975,278)
Issuance of 2016 Agent Warrants	29,594	-
Reclassification to equity upon exchange of warrants	-	(728,835)
Reclassification to equity upon exercise of warrants	(362,434)	(391,422)
Closing balance	693,700	2,364,381

5 Stockholders' equity (deficiency)

Preferred stock

Authorized

5,000,000 preferred shares, \$0.001 par value

Issued and outstanding

Special voting shares – at June 30, 2016 and 2015 – 1 Series A shares – at June 30, 2016 – 278,530 (June 30, 2015 – 278,530) Series B shares – at June 30, 2016 – 902,238 (June 30, 2015 – none)

Series B Preferred Shares

During the year ended June 30, 2016 the Company entered into Securities Purchase Agreements, pursuant to which it issued an aggregate of 902,238 shares of Series B Preferred Stock (the "Series B Preferred Shares") at a purchase price of at \$8.00 per share for total gross proceeds of approximately \$7.2 million. Each share of Series B Preferred Stock is convertible into 2.5 shares of common stock equating to a conversion price of \$3.20 (the "Conversion Price") and will automatically convert to common stock at the earlier of 24 hours following regulatory approval of VAL-083 with a minimum closing bid price of \$8 or five years from the final closing date. The holders of the Series B Preferred Stocks are entitled to an annual cumulative, in arrears dividend at the rate of 9% payable quarterly. The 9% dividend shall accrue quarterly commencing on the date of issue and be payable quarterly on June 30, September 30, December 31, and March 31 of each year commencing on June 30, 2016. Dividends shall be payable solely by delivery of shares of common stock, in an amount for each holder equal to the aggregate dividend payable to such holder with respect to the shares of Series B Preferred Stock held by such holder divided by the Conversion Price. The Series B Preferred Shares do not contain any repricing features.

In addition, the Company and the holders entered into a royalty agreement, pursuant to which the Company will pay the holders of the Series B preferred shares, in aggregate, a low, single-digit royalty based on their pro rata ownership of the Series B preferred shares on products sold directly by the Company or sold pursuant to a licensing or partnering arrangement (the "Royalty Agreement").

(in US dollars unless otherwise noted)

Upon conversion of a holder's shares to common stock, such holder shall no longer receive ongoing royalty payments under the Royalty Agreement but will be entitled to receive any residual royalty payments that have vested. Rights to the royalties shall vest during the first three years following the applicable closing date, in equal thirds to holders of the Series B Preferred Stock on each of the three vesting dates, upon which vesting dates such royalty amounts shall become "Vested Royalties".

The Company engaged certain placement agents for the sale of a portion of the Series B Preferred Stock. Under the Company's engagement agreements with these placement agents, the Company agreed to pay up to an 8% cash commission and issue warrants to purchase shares of common stock (the "2016 Agent Warrants") up to the number of shares of our common stock equal to 8% of the aggregate number of shares underlying the Series B Preferred Stock sold in the offering by such placement agents. Pursuant to the placement agent agreements the Company paid a total cash commission of \$339,032 and issued 103,963 2016 Agent Warrants. The 2016 Agent Warrants are exercisable at a per share price equal to \$4.00 and expire on May 12, 2021

In addition to the cash commission the Company also incurred additional cash issue and closing costs of \$338,051 resulting in net cash proceeds of approximately \$6.5 million.

At the time of the issuance of the Series B Preferred Shares, they contained a preferential conversion feature which resulted from the Company's share price exceeding the effective conversion price of the Series B preferred shares at the time of their issuance. The Company has recognized an aggregate \$4,513,019 in relation to the beneficial conversion as an increase in additional paid-in capital and a corresponding direct increase in accumulated deficit.

The Company issued 30,360 shares of common stock on June 30, 2016 as a dividend on the Series B Preferred Shares and recognized \$238,326 as a direct increase in accumulated deficit.

Series A Preferred Shares

Effective September 30, 2014 pursuant to the Company's Valent Exchange Agreement (note 3), the Company filed the Series A Certificate of Designation with the Secretary of State of Nevada. Pursuant to the Series A Certificate of Designation, the Company designated 278,530 shares of preferred stock as Series A Preferred Stock. The shares of Series A Preferred Stock have a stated value of \$1.00 per share (the "Series A Stated Value") and are not convertible into common stock. The holder of the Series A Preferred Stock will be entitled to dividends at the rate of 3% of the Series A Stated Value per year, payable quarterly in arrears. Upon any liquidation of the Company, the holder of the Series A Preferred Stock will be entitled to be paid, out of any assets of the Company available for distribution to stockholders, the Series A Stated Value of the shares of Series A Preferred Stock held by such holder, plus any accrued but unpaid dividends thereon, prior to any payments being made with respect to the common stock.

Special voting shares

In connection with the Exchange Agreement (note 1), on the Closing Date, the Company, Callco, Exchangeco and Computershare Trust Company of Canada (the "Trustee") entered into a voting and exchange trust agreement (the "Trust Agreement"). Pursuant to the Trust Agreement, Company issued one share of Special Voting Preferred Stock (the "Special Voting Share") to the Trustee, and the parties created a trust for the Trustee to hold the Special Voting Share for the benefit of the holders of the shares of Exchangeco acquired as part of the Reverse Acquisition (the "Exchangeable Shares") (other than the Company and any affiliated companies) (the "Beneficiaries"). Pursuant to the Trust Agreement, the Beneficiaries will have voting rights in the Company equivalent to what they would have had they received shares of common stock in the same amount as the Exchangeable Shares held by the Beneficiaries.

(in US dollars unless otherwise noted)

In connection with the Exchange Agreement and the Trust Agreement, on January 17, 2013, the Company filed a certificate of designation of Special Voting Preferred Stock (the "Special Voting Certificate of Designation") with the Secretary of State of Nevada. Pursuant to the Special Voting Certificate of Designation, one share of the Company's blank check preferred stock was designated as Special Voting Preferred Stock. The Special Voting Preferred Stock votes as a single class with the common stock and is entitled to a number of votes equal to the number of Exchangeable Shares of Exchangeco outstanding as of the applicable record date (i) that are not owned by the Company or any affiliated companies and (ii) as to which the holder has received voting instructions from the holders of such Exchangeable Shares in accordance with the Trust Agreement.

The Special Voting Preferred Stock is not entitled to receive any dividends or to receive any assets of the Company upon any liquidation, and is not convertible into common stock of the Company.

The voting rights of the Special Voting Preferred Stock will terminate pursuant to and in accordance with the Trust Agreement. The Special Voting Preferred Stock will be automatically cancelled at such time as the share of Special Voting Preferred Stock has no votes attached to it.

Common stock

Authorized

50,000,000 common shares, \$0.001 par value

Issued and outstanding at June 30, 2016 - 11,187,023 (2015 - 9,864,175). The issued and outstanding common shares at June 30, 2016 include 1,014,011 (2015 - 1,064,010) shares of common stock on an as-exchanged basis with respect to the Exchangeable Shares (note 1).

a) Public offering financing

On July 15, 2015 the Company's Registration Statement on Form S-1 relating to a public offering by the Company of common stock and common stock purchase warrants (the "Public Offering") was declared effective by the Securities and Exchange Commission. Pursuant to the Public Offering, the Company issued 1,069,417 shares of common stock at \$2.40 per share and 1,069,417 warrants (the "2015 Investor Warrants") to purchase shares of common stock at \$0.004 per warrant for total gross proceeds of \$2,566,660. The 2015 Investor Warrants are exercisable at \$3.00 per share for a period of five years until they expire on July 31, 2020.

The Company engaged certain placement agents for the sale of a portion of the shares and 2015 Investor Warrants. Under the Company's engagement agreements with these placement agents, the Company agreed to pay up to a 7% cash commission and issue warrants to purchase shares of common stock (the "2015 Agent Warrants") up to the number of shares of our common stock equal to 5% of the aggregate number of shares sold in the Offering by such placement agents. Pursuant to the placement agent agreements the Company paid a total cash commission of \$80,575 and issued 23,477 2015 Agent Warrants (note 4). The 2015 Agent Warrants are exercisable at a per share price equal to \$3.00 during the five-year period commencing six months from the effective date of the Public Offering, which period shall not extend further than five years from the effective date of the 2015 Public Offering. Therefore, all 2015 Agent Warrants expire on July 15, 2020.

In addition to the cash commission of \$80,575 the Company also incurred additional cash issue and closing costs of \$582,511 (including costs deferred at June 30, 2015 of \$550,119) resulting in net cash proceeds of \$1,903,514. The 2015 Agent Warrants have been recognized as non-cash issue costs of \$29,594.

b) Shared issued for services

During the year ended June 30, 2016 the Company issued 27,500 (June 30, 2015 – 46,750) shares of common stock for services resulting in the recognition of \$146,900 (June 30, 2015 - \$181,187) in expense. All of the shares issued for services for the years ended June 30, 2016 and 2015 have been recognized as general and administrative expense.

Stock options

The Company's Board of Directors has approved a stock option plan (the "Plan"). Under the Plan the number of common shares that will be reserved for issuance to officers, directors, employees and consultants under the Plan will not exceed 7.5% of the share capital of the Company on a fully diluted basis. The requisite service period of the options ranges from six months to three years and also has a range of six months to three years contractual term.

In the event of the sale of 66 2/3% of the equity securities of the Company where equity securities include shares, warrants, stock options, and any convertible securities of the Company, any options not yet granted under the Plan shall be deemed granted to the principal founders of the Company on a pro-rata basis in accordance with their ownership of the Company on a fully-diluted basis immediately prior to the closing of such a sale.

The following table sets forth the options outstanding under the Plan as of June 30, 2016:

	Number of stock options outstanding	Weighted average exercise price
Balance – June 30, 2014	796,804	3.84
Granted	150,000	3.52
Cancelled	(30,000)	4.20
Forfeited	(18,054)	2.12
Balance – June 30, 2015	898,750	3.76
Granted	177,500	3.96
Cancelled	(12,500)	4.20
Forfeited	(207,500)	4.02
Balance - June 30, 2016	856,250	3.77

The following table summarizes stock options currently outstanding and exercisable at June 30, 2016:

Exercise price \$	Number Outstanding at June 30, 2016	Weighted average remaining contractual life (years)	Number exercisable at June 30, 2016
1.55	68,750	5.64	68,750
2.00	87,500	5.64	87,500
2.96	45,000	8.60	45,000
3.20	30,000	8.75	30,000
3.32	30,000	9.59	4,139
3.60	25,000	9.72	2,361
3.76	45,000	9.50	7,458
4.00	12,500	6.60	12,500
4.20	412,500	7.13	406,354
4.48	30,000	9.52	4,806
4.76	25,000	9.84	1,366
6.16	15,000	6.75	15,000
9.20	30,000	6.92	30,000
	856,250		715,234

Included in the number of stock options outstanding are 25,000 stock options granted at an exercise price of CA\$ \$2.00. The exercise prices for these stock options shown in the above table have been converted to \$1.55 US\$ using the period ending closing exchange rate. Certain stock options have been granted to non-employees and will be revalued at each reporting date until they have fully vested.

The stock options have been valued using a Black-Scholes pricing model using the following assumptions:

	June 30, 2016	June 30, 2015
Dividend rate	0%	0%
Volatility	84% to 118%	67% to 85%
Risk-free rate	1.00%	1.00 to 1.25%
Term – years	0.5 to 3.0	0.5 to 2.5

The Company has recognized the following amounts as stock-based compensation expense for the periods noted:

	Years ende	Years ended June 30,	
	2016 \$	2015 \$	
Research and development	263,509	36,284	
General and administrative	130,623	150,616	
	394,132	186,900	

Of the total stock option expense of \$394,132 (2015 - \$186,900) for the year ended June 30, 2016, all of it has been recognized as additional paid in capital. For the year ended June 30, 2015 \$225,214 has been recognized as additional paid in capital and \$38,314 as a reduction to stock option liability. The aggregate intrinsic value of stock options outstanding at June 30, 2016 was \$3,486,910 (2015 - \$203,528) and the aggregate intrinsic value of stock options exercisable at June 30, 2016 was \$2,941,031 (2015 - \$203,528). As of June 30, 2016 there was \$507,438 in unrecognized compensation expense that will be recognized over the next three years. No stock options granted under the Plan have been exercised to June 30 2016. Upon the exercise of stock options new shares will be issued.

A summary of status of the Company's unvested stock options as of June 30, 2016 under all plans is presented below:

	Number of options	Weighted average exercise price \$	Weighted average grant date fair value \$
Unvested at June 30, 2014	183,920	3.92	2.16
Granted	150,000	3.52	1.28
Vested	(105,277)	3.76	1.92
Forfeited	(18,053)	2.12	1.44
Cancelled	(30,000)	4.20	2.28
Unvested at June 30, 2015	180,590	3.80	1.64
Granted	177,500	3.96	2.24
Vested	(147,293)	3.71	2.09
Forfeited	(65,093)	3.67	0.91
Cancelled	(4,688)	4.20	2.28
Unvested at June 30, 2016	141,016	3.17	1.73

The aggregate intrinsic value of unvested stock options at June 30, 2015 was \$547,279 (2015 - \$0). The unvested stock options have a remaining weighted average contractual term of 9.51 years.

Stock option liability

Certain of the Company's stock options have been issued in CA\$. Of these, a portion have been classified as a stock option liability which is revalued at each reporting date. During the year ended June 30, 2016, the Company recognized a revaluation loss \$377,927 relating to the revaluation of these stock options. On June 30 2016, the Company amended 87,500 of these stock options held by three optionees such that the exercise price of the options was adjusted to be denominated in US\$. No other terms of the stock options were amended. As a result of the amendment, \$351,750 was reclassified to equity at June 30, 2016. Subsequent to June 30, 2016, an additional 43,750 stock options were amended in the same manner resulting in the remaining stock option liability being reclassified to equity (note 11).

Warrants

	Number of warrants	Amount \$
Balance – June 30, 2014	234,250	151,451
Expiry of warrants (i)	(23,000)	(12,640)
Exercise of warrants (ii)	(86,250)	(49,379)
Balance – June 30, 2015	125,000	89,432
Issuance of 2015 Investor Warrants (iii)	1,069,417	671,189
Exercise of 2015 Investor Warrants (iii)	(41,667)	(26,250)
2016 Agent Warrants (iv)	103,963	246,566
Warrants issued for services (v)	265,000	677,445
Balance - June 30, 2016	1,5217,713	1,658,382

- i) Broker warrants were issued as finder's fees in relation to the issuance of certain securities. The warrants had an exercise price of CA\$2.00 per warrant.
- ii) The Company has issued 86,250 warrants for investor relations services. The warrants were issued on February 1, 2012 and vested in 12 equal installments over a 12-month period commencing on March 1, 2012. The warrants have an exercise price of CA\$2.00 per warrant. The 86,250 warrants were exercised during the year ended June 30, 2015 for cash proceeds of \$138,000 (CA\$ 172,500).
- iii) Pursuant to the Public Offering, the Company issued 1,067,417 2015 Investor Warrants at an exercise price of \$3.00. The warrants expire on July 31, 2020. Of these warrants, 41,667 have been exercised during the year ended June 30, 2016.
- iv) As part of its Series B Preferred Share financing the Company issued 103,963 2016 Agent Warrants that are exercisable at a price of \$4.00 until May 12, 2021.
- v) The Company has issued 265,000 warrants for services at an exercise price of \$3.00. The warrants expire at various dates as noted below.

Certain of the Company's warrants have been recognized as a derivative liability (note 4).

The following table summarizes all of the Company's outstanding warrants as of June 30, 2016:

Description	Number
Issued for patents (i)	125,000
2013 Investor Warrants (ii)	948,716
Dividend Warrants (iii)	812,502
2013 Placement Agent (iv)	1,262,500
Issued for services (v)	308,750
2015 Investor Warrants	1,027,750
2015 Agent Warrants (note 4)	23,446
2016 Agent Warrants	103,963
Closing balance - June 30, 2016	4,612,627

- i) The Company issued 125,000 warrants to Valent (note 3). The warrants have an exercise price of CA\$2.00 per warrant and expire February 1, 2017.
- ii) The Investor Warrants were issued as part of the Company's \$3.20 unit offering. They were issued in tranches on January 25, 2013, January 31, 2013, February 8, 2013, February 21, 2013, February 28, 2013, March 1, 2013, and March 6, 2013 respectively. Of the total outstanding, 181,156 expire five years from their respective issue dates and 767,560 have been amended such that they expire on March 31, 2019. The exercise price for all 2013 Investor warrants is \$3.144 (note 4).
- iii) The Dividend Warrants are exercisable at \$5.00 per share until January 24, 2018 (note 4).
- iv) The 2013 Placement Agent Warrants are exercisable at \$3.144 per share until June 30, 2019 but may be exercised on a cashless basis (note 4).
- v) Of the total, 265,000 are exercisable at \$3.00 and 43,750 are exercisable on a cashless basis at a price of \$7.04 per share. The warrants expire as to 125,000 on December 1, 2020, 15,000 on July 31, 2020, 125,000 on February 1, 2021, and 43,750 on September 12, 2018.

6 Related party transactions

The following related party transactions and balances have been entered into by the Company.

Pursuant to consulting agreements with the Company's officers the Company recognized a total of \$480,000 (2015 - \$505,000) in compensation expense during the year ended June 30, 2016.

The Company recognized \$167,083 (2015 - \$119,417) in directors' fees during the year ended June 30, 2016. In addition, upon the resignation of one of the Company's directors, the Director agreed to a lock-up agreement limiting his ability to sell shares and was paid \$45,000 pursuant to the lock-up agreement.

At June 30, 2016 there is an aggregate amount of \$43,444 (June 30, 2015 - \$90,820) owed to the Company's officers and directors for fees and expenses. The Company pays related party payables incurred for fees and expenses under normal commercial terms.

Effective September 30, 2014, the Company entered into and closed an agreement with Valent to exchange its loan with Valent for 278,530 shares of Series A preferred stock of the Company (note 3).

For the year ended June 30, 2016, the Company recorded \$8,356 related to the dividend payable on the Series A Preferred Stock held by Valent. For the year ended June 30, 2015, the Company recorded \$6,267 related to the dividend and \$2,091 related to interest from July 1, 2014 to September 30, 2014 when the Valent loan was exchanged for preferred stock.

7 Current and future income taxes

The Company has the following non-capital losses available to reduce taxable income of future years:

Expiry date	<u> </u>
2029	59,300
2030	940,780
2031	1,018,931
2033	3,667,899
2034	5,031,391
2035	4,348,303
2036	2,112,983

In addition, the Company has non-refundable investment tax credits of \$127,100 that can be carried forward 20 years and can be deducted from future taxes payable.

Significant components of the Company's future tax assets are shown below:

	June 30, 2016 \$	June 30, 2015 \$
Non-capital losses carried forward	4,997,819	4,342,685
Financing costs	7,448	10,565
Scientific research and development	233,773	183,913
	5,239,040	4,537,163
Valuation allowance	(5,239,040)	(4,537,163)
Net future tax assets		

The income tax benefit of these tax attributes has not been recorded in these consolidated financial statements because of the uncertainty of their recovery.

The Company's effective income tax rate differs from the statutory income tax rate of 34% (2015 - 34%).

DelMar Pharmaceuticals, Inc.

Notes to Consolidated Financial Statements

June 30, 2016

(in US dollars unless otherwise noted)

The differences arise from the following items:

	June 30, 2016	June 30, 2015
		\$
Tax recovery at statutory income tax rates	(2,885,559)	(1,630,650)
Permanent differences	1,119,908	(49,820)
Effect of rate differentials between jurisdictions	257,900	327,485
Other	34,116	(4,783)
Change in valuation allowance	1,473,635	1,357,768
	_	_

8 Commitments and contingencies

Office lease

The Company currently rents its offices pursuant to a one-year lease that commenced on May 27, 2016 at a rate of \$2,983 (CA\$3,850) per month. During the year ended June 30, 2016, the Company recorded \$36,610 as rent expense (2015 - \$29,429).

9 Supplementary statement of cash flows information

	Year ended June 30, 2016	Year ended June 30, 2015
Issuance of preferred shares for the settlement of the loan payable with Valent (note 3)		278,530
Reclassification of derivative liability to equity upon the exercise of warrants (note 4)	362,434	391,422
Reclassification of derivative liability to equity upon the exchange of 2013 Investor Warrants (note 4)	-	728,835
Reclassification of derivative liability to equity upon the amendment of warrants (note 4)	3,597,030	975,278
Reclassification of stock option liability to equity upon settlement (note 5)	381,497	38,038
Non-cash website development costs	29,543	-

10 Financial risk management

Market risk

Market risk is the risk that changes in market prices, such as foreign exchange rates, interest rates and equity prices will affect the Company's income or valuation of its financial instruments.

The Company is exposed to financial risk related to fluctuation of foreign exchange rates. Foreign currency risk is limited to the portion of the Company's business transactions denominated in currencies other than the United Sates dollar, primarily general and administrative expenses incurred in Canadian dollars. The Company believes that the results of operations, financial position and cash flows would be affected by a sudden change in foreign exchange rates, but would not impair or enhance its ability to pay its Canadian dollar accounts payable. The Company manages foreign exchange risk by converting its US\$ to CA\$ as needed. The Company maintains the majority of its cash in US\$. As at June 30, 2016, Canadian dollar denominated accounts payable and accrued liabilities exposure in US\$ totaled \$73,193.

a) Foreign exchange risk

Foreign exchange risk is the risk that the fair value or future cash flows of a financial instrument will fluctuate because of changes in foreign exchange rates. If foreign exchange rates were to fluctuate within $\pm 10\%$ of the closing rate at year-end, the maximum exposure is \$7,319.

Balances in foreign currencies at June 30, 2016 and 2015 are as follows:

	June 30, 2016 balances CA\$	June 30, 2015 balances CA\$
Trade payables	94,443	201,169
Cash	61,918	88,205

b) Interest rate risk

The Company is subject to interest rate risk on its cash and cash equivalents and believes that the results of operations, financial position and cash flows would not be significantly affected by a sudden change in market interest rates relative to the investment interest rates due to the short-term nature of the investments. As at June 30, 2016, cash and cash equivalents held in Canadian dollar accounts or short-term investments were \$47,937. The Company's cash balance currently earns interest at standard bank rates. If interest rates were to fluctuate within +/-10% of the closing rate at year end the impact of the Company's interest bearing accounts will be not be significant.

The only financial instruments that expose the Company to interest rate risk are its cash and cash equivalents.

Liquidity risk

Liquidity risk is the risk that the Company will encounter difficulty in raising funds to meet cash flow requirements associated with financial instruments. The Company continues to manage its liquidity risk based on the outflows experienced for the period ended June 30, 2016 and is undertaking efforts to conserve cash resources wherever possible. The maximum exposure of the Company's liquidity risk is \$627,446 at June 30, 2016 (note 1).

Credit risk

Credit risk arises from cash and cash equivalents, deposits with banks and financial institutions, as well as outstanding receivables. The Company limits its exposure to credit risk, with respect to cash and cash equivalents, by placing them with high quality credit financial institutions. The Company's cash equivalents consist primarily of operating funds with commercial banks. Of the amounts with financial institutions on deposit, the following table summarizes the amounts at risk should the financial institutions with which the deposits are held cease trading:

The maximum exposure of the Company's credit risk is \$18,387 at June 30, 2016.

Cash and		Non-
cash equivalents \$	Insured amount \$	insured amount \$
6,157,264	89,851	6,067,413

Concentration of credit risk

Financial instruments that subject the Company to credit risk consist primarily of cash and cash equivalents.

The Company places its cash and cash equivalents in accredited financial institutions and therefore the

Company's management believes these funds are subject to minimal credit risk. The Company has no significant off-balance sheet concentrations of credit risk such as foreign currency exchange contracts, option contracts or other hedging arrangements.

11 Subsequent events

Exercise of warrants

Subsequent to June 30, 2016, 84,181 common stock purchase warrants have been exercised for proceeds of \$257,110. A portion of the warrants exercised have been accounted for as a derivative liability. As a result of the exercise of these warrants, the related derivative liability has been reclassified to equity resulting in a net increase to equity of approximately \$105,000.

Warrant amendments

Subsequent to June 30, 2016, 15,938 2013 Investor Warrants (note 4) were amended resulting in an increase to net equity of approximately \$44,000.

Stock option amendments

Subsequent to June 30, 2016, the Company amended 43,750 stock options held by five optionees such that the exercise price of the stock options was changed from CA\$2.00 to USD \$2.00. The result was a net reclassification to equity of \$175,875.

Item 9. Changes in and Disagreements with Accountants on Accounting and Financial Disclosure.

None.

Item 9A. Controls and Procedures.

Disclosure Controls and Procedures

As of the end of the period covered by this annual report, we conducted an evaluation, under the supervision and with the participation of our Chief Executive Officer and Chief Financial Officer, of our disclosure controls and procedures (as defined in Rule 13a-15(e) and Rule 15d-15(e) of the Exchange Act).

Based upon this evaluation, our Chief Executive Officer and Chief Financial Officer concluded that the Company's disclosure controls and procedures are not effective to ensure that information required to be disclosed by the Company in the reports that we file or submit under the Exchange Act is recorded, processed, summarized and reported within the time periods specified in the SEC's rules and forms and also are not effective in ensuring that information required to be disclosed by the Company in the reports that it files or submits under the Exchange Act is accumulated and communicated to the Company's management, including the Company's Chief Executive Officer and Chief Financial Officer, to allow timely decisions regarding required disclosure.

Management's Report on Internal Control over Financial Reporting

Management is responsible for establishing and maintaining adequate internal control over financial reporting of the Company, as such term is defined in Exchange Act Rule 13a-15(f). Because of its inherent limitations, internal control over financial reporting may not prevent or detect misstatements. Also, projections of any evaluation of effectiveness to future periods are subject to the risk that controls may become inadequate because of changes in conditions, or that the degree of compliance with the policies and procedures may deteriorate.

A material weakness is a deficiency, or a combination of deficiencies, in internal control over financial reporting, such that there is a reasonable possibility that a material misstatement of the Company's annual or interim financial statements will not be prevented or detected on a timely basis.

Management, with the participation of our Chief Executive Officer and Chief Financial Officer, have evaluated the effectiveness of our internal control over financial reporting as of June 30, 2016 based on criteria established in Internal Control-Integrated Framework (2013) issued by the Committee of Sponsoring Organizations of the Treadway Commission (COSO). Based on this evaluation, management concluded that, as of June 30, 2016, our internal control over financial reporting is not effective in providing reasonable assurance regarding the reliability of financial reporting and the preparation of financial statements for external purposes in accordance with U.S. generally accepted accounting principles.

Management concluded that we did not maintain effective internal control during the year ended June 30, 2015 because a material weakness related to the accounting, presentation, and disclosure of non-routine financial instrument transactions existed as of that date. This material weakness resulted in the misstatement of our derivative liability, additional paid-in capital, warrants and accumulated deficit and the restatement of the Company's consolidated financial statements for the fiscal years 2014 and 2015 and each of the quarters ended September 30, 2013 and 2014, December 31, 2013 and 2014 and March 31, 2014 and 2015. Additionally, this material weakness could result in a misstatement of aforementioned accounts and disclosures that would result in a material misstatement of the consolidated financial statements that would not be prevented or detected.

In Management's Report on Internal Control Over Financial Reporting included in our original Annual Report on Form 10-K for the year ended June 30, 2015, our management, including our Chief Executive Officer and Chief Financial Officer concluded that we maintained effective internal control over financial reporting as of June 30, 2015. Management subsequently concluded that the material weakness described above existed as of June 30, 2015. As a result, we concluded that we did not maintain effective internal control over financial reporting as of June 30, 2015, based on the criteria in Internal Control- Integrated Framework (2013) issued by the COSO. Accordingly, management restated its report on internal control over financial reporting and filed an amended Annual Report on Form 10-K/A for the year ending June 30, 2015, to include this restated report.

Remediation Plan for the Material Weakness

Management has been actively engaged in developing remediation plans to address the above material weakness. The remediation efforts in process or expected to be implemented include the following:

- Engaging an industry expert to assist with the identification and assessment of non-routine, financial instrument related transactions;
- Re-designing controls to identify, research, evaluate and review the appropriate accounting related to non-routine complex transactions and technical accounting matters. These include matters in the areas of share purchase warrants, derivative liability and other equity transactions.

We believe that the controls that we will be implementing will improve the effectiveness of our internal control over financial reporting. As we continue to evaluate and work to improve our internal control over financial reporting, we may determine to take additional measures to address the material weakness or determine to supplement or modify certain of the remediation measures described above.

Management determined that the remediation of the material weakness was completed in the quarter ended December 31, 2015. Notwithstanding this determination, in connection with the preparation of the financial statements for the year ended June 30, 2016, management determined that a non-material error had been made for prior periods due to a material weakness in internal control. As a result, management determined that the Company's internal control over financial reporting was ineffective as of June 30, 2016.

Notwithstanding the material weakness discussed above, management, based upon the substantial work performed during the restatement process and additional procedures undertaken by management, has concluded that the Company's consolidated financial statements for the periods covered by and included in this Annual Report on Form 10-K for the years ended June 30, 2016 and June 30, 2015 are fairly stated in all material respects in accordance with generally accepted accounting principles in the United States of America for each of the periods presented herein.

This annual report does not include an attestation report of the Company's independent registered public accounting firm regarding internal control over financial reporting. Management's report was not subject to attestation by the Company's independent registered public accounting firm pursuant to rules of the SEC that permit the Company to provide only management's report in this annual report.

Changes in internal controls

There have been no changes in our internal control over financial reporting that occurred during the quarter ended June 30, 2016 that have materially affected, or are reasonably likely to materially affect, our internal control over financial reporting.

Itam	OR	Other	Informa	tion

None.

PART III

Item 10. Directors, Executive Officers and Corporate Governance.

Below are the names and certain information regarding the Company's executive officers and directors.

Name	Age	Position
Jeffrey Bacha	48	President, Chief Executive Officer and Director
D : D		
Dennis Brown	66	Chief Scientific Officer and Director
Scott Praill	50	Chief Financial Officer
Scott Flain	30	Cilier Fillancial Officer
John K. Bell	68	Director
Lynda Cranston	68	Director
Erich Mohr	61	Director
Robert J. Toth, Jr.	53	Director

Jeffrey Bacha, BSc, MBA has been Chief Executive Officer and President of the Company since January 25, 2013, and director of the Company since February 11, 2013. Mr. Bacha is one of our founders and has been President, Chief Executive Officer and director of DelMar (BC) since inception. Mr. Bacha is a seasoned executive leader with nearly twenty years of life sciences experience in the areas of operations, strategy and finance. His background includes successful public and private company building from both a start-up and turn around perspective; establishing and leading thriving management and technical teams; and raising capital in both the public and private markets. From July 2006 to August 2009, Mr. Bacha was Executive Vice President Corporate Affairs and Chief Operating Officer at Clera, Inc. From March 2005 to July 2006 Mr. Bacha was Consultant and held various positions at Clera Inc., Urigen Holdings Inc. and XBiotech, Inc. From 1999 through 2004, Mr. Bacha served as President & CEO of Inimex Pharmaceuticals, a venture-capital funded drug discovery and development company and is a former Senior Manager and Director of KPMG Health Ventures. Mr. Bacha holds an MBA from the Goizueta Business School at Emory University and a degree in BioPhysics from the University of California, San Diego. Mr. Bacha's experience as one of our founders and Chief Executive Officer qualifies him to serve on our Board of Directors.

Dr. Dennis Brown, PhD, has been Chief Scientific Officer of the Company since January 25, 2013 and director of the Company since February 11, 2013. Dr. Brown is one of our founders and has served as Chief Scientific Officer and director of DelMar (BC) since inception. Dr. Brown has more than thirty years of drug discovery and development experience. He has served as Chairman of Mountain View Pharmaceutical's board of directors since 2000 and is the President of Valent. In 1999 he founded ChemGenex Therapeutics, which merged with a publicly traded Australian company in 2004 to become ChemGenex Pharmaceuticals (ASX: CXS/NASDAQ: CXSP), of which he served as President and a Director until 2009. He was previously a co-founder of Matrix Pharmaceutical, Inc., where he served as Vice President (VP) of Scientific Affairs from 1985-1995 and as VP, Discovery Research, from 1995-1999. He also previously served as an Assistant Professor of Radiology at Harvard University Medical School and as a Research Associate in Radiology at Stanford University Medical School. He received his B.A. in Biology and Chemistry (1971), M.S. in Cell Biology (1975) and Ph.D. in Radiation and Cancer Biology (1979), all from New York University. Dr. Brown is an inventor of about 34 issued U.S. patents and applications, many with foreign counterparts. Dr. Brown's scientific knowledge and experience qualifies him to serve on our Board of Directors.

Scott Praill, CPA, BSc. has been Chief Financial Officer of the Company since January 29, 2013 and previously served as a consultant to DelMar (BC). Since 2004, Mr. Praill has been an independent consultant providing accounting and administrative services to companies in the resource industry. Mr. Praill served as CFO of Strata Oil & Gas, Inc. from June 2007 to September 2008. From November 1999 to October 2003 Mr. Praill was Director of Finance at Inflazyme Pharmaceuticals Inc. Mr. Praill completed his articling at Price Waterhouse (now PricewaterhouseCoopers LLP) and obtained his Chartered Professional Accountant designation in 1996. Mr. Praill obtained his Certified Public Accountant (Illinois) designation in 2001. Mr. Praill received a Financial Management Diploma (Honors), from British Columbia Institute of Technology in 1993, and a Bachelor of Science from Simon Fraser University in 1989.

John K. Bell, FCPA, FCA, ICD.D has served as a director of the Company since February 11, 2013. John K. Bell is Chairman of Onbelay Capital Inc., a Canadian based private equity company with principal investments in Telematics and auto parts manufacturing (for past 5 years). Prior to that, from 1996 to 2005, Mr. Bell was CEO and owner of Polymer Technologies Inc., an automotive parts manufacturer. Prior to that, from 1977 to 1995, Mr. Bell was founder and owner of Shred-Tech Limited a global manufacturer and supplier of industrial shredders and mobile document shredders. Mr. Bell served as interim CEO and director of ATS Automation Tooling Systems (TSX-ATA) in 2007. Mr. Bell is a director of Strongco Corporation (TSX-SQP), Canopy Growth Corp. (TSX-V-CGC), and the Royal Canadian Mint (TSX-MNT). Mr. Bell is the past National secretary and board member of The Crohns and Colitis Foundation of Canada. Mr. Bell is also the past Chairman of Waterloo Regional Police, Cambridge Memorial Hospital, Canada's Technology Triangle accelerator network and The Region of Waterloo prosperity counsel. Mr. Bell is a graduate of Western University Ivey School of Business, a Fellow of the institute of Chartered Accountants of Ontario, a graduate of the Institute of Directors Program of Canada and the owner's president program at Harvard and International marketing program at Oxford. Mr. Bell's financial and executive business experience qualifies him to serve on our Board of Directors.

Lynda Cranston BScN, MScN, ICD.D has served as a director of the Company since February 5, 2015 and serves as the Chair of our Governance and Compensation Committee. Mrs. Cranston recently retired from the healthcare industry where she had been a CEO for over 20 years. Her last appointment prior to her retirement was as the first CEO of the Provincial Health Services Authority (2002 to 2013). Prior to this appointment Mrs. Cranston had been the first CEO of the Canadian Blood Services in Ottawa, ON (1998-2001). Before moving to Ottawa, Mrs. Cranston, as the CEO of BC Women's Hospital and Healthcare Centre had merged the organization with the BC Children's Hospital and the Sunny Hill Health Centre for Children to become the Children's and Women's Healthcare Centre of BC. Following the merger Mrs. Cranston became the first CEO. Mrs. Cranston also sits on the national board of the Gastrointestinal Society as its chair. In 2013, Mrs. Cranston was identified as a member of Diversity 50 by the Canadian Board Diversity Council as being one of Canada's most board ready candidates. Mrs. Cranston was awarded the Board Chair Award of Excellence by the HealthCare Leaders' Association of British Columbia in 2008. In 2007, she was inducted into Canada's Most Powerful Women Top 100 Hall of Fame after having been identified in '04,'05 & '06 as one of Canada's Most Powerful Women Top 100. Mrs. Cranston is a recipient of the YWCA Women of Distinction Award, the 125th Anniversary of the Confederation of Canada Commemorative Medal for community contributions, and the Queen's Golden Jubilee Medal for contribution to Canada and community. Ms. Cranston's healthcare industry and executive knowledge and experience qualify her to serve on our Board of Directors.

Dr. Erich Mohr, Ph.D., R. Psych., has served as a director of the Company since March 31, 2015. Dr. Mohr has nearly two decades of biotechnology experience in executive leadership roles as co-founder, chief scientific officer, chief executive officer and board member. Dr. Mohr has overseen and participated in dozens of clinical development programs and regulatory advisory panels. He is currently Chairman, Chief Executive Officer and Founder of MedGenesis Therapeutix Inc., a privately-held biopharmaceutical company committed to developing and commercializing innovative therapeutics to provide life-enhancing treatments to patients with serious neurologic diseases. Formerly, he was Chairman and Chief Executive Officer of CroMedica Global Inc., which merged with PRA International in 2002 to form one of the major contract research organizations in the world. In addition to his industry experience, Dr. Mohr has over 30 years of experience in experimental therapeutics of CNS disorders including eight years at the University of Ottawa, ultimately as a Professor of Medicine (Neurology) and Psychology. Dr. Mohr is the author of over 150 publications, books, book chapters and abstracts. Currently, he is the Chair of the Board of Governors of the University of Victoria, British Columbia, having previously served as a member and as Vice Chair. He earned his Masters of Science and Ph.D. in Neuropsychology at the University of Victoria, British Columbia, and his Bachelors of Arts in Psychology and dual Bachelors of Science in Chemistry and Biology from the University of the Pacific in Stockton, California. Dr. Mohr's scientific and business executive knowledge and experience qualify him to serve on our Board of Directors.

Robert J. Toth, Jr., MBA has served as a director of the Company since August 20, 2013. Since 2005, Mr. Toth has primarily been managing his personal investment portfolio. From 2004-2005, Mr. Toth served as a consulting analyst to Narragansett Asset Management, a New York-based healthcare-focused hedge fund, where he advised the firm on biotechnology investments. From 2001-2003, he was the Senior Portfolio Manager for San Francisco-based EGM Capital's Medical Technology hedge fund, where he was responsible for managing and maintaining a dedicated medical technology portfolio. Mr. Toth began his Wall Street career in 1996 as an Equity Research Associate for Vector Securities International, a healthcare-focused brokerage firm. From 1997–1999 he served as Senior Biotechnology Analyst. He joined Prudential Securities as Senior Vice President and Biotechnology Analyst where he served from 1999-2001 following Prudential's acquisition of Vector. His responsibilities included the analysis of commercial, clinical and scientific fundamentals of oncology- and genomics-based biotechnology companies on behalf of institutional investors. Mr. Toth was named to the Wall Street Journal's Allstar List for stock picking in 1999. Mr. Toth received an MBA from the University of Washington and Bachelor of Science degrees in Biological Sciences and Biochemistry from California Polytechnic State University, San Luis Obispo. Mr. Toth's financial and biotechnology industry knowledge and experience quality him to serve on our Board of Directors.

The Company's executive officers are not full-time employees, but are engaged by us on an independent contractor or contract-employment basis. Mr. Bacha and Mr. Praill each devote 100% of their business time to us, and Dr. Brown devotes approximately 80% of his business time to us. See "Executive Compensation".

Officers and Directors are elected annually by the Board of Directors and serve at the discretion of the Board of Directors. The Directors are elected to serve one year terms.

Involvement in Certain Legal Proceedings

To our knowledge, our directors and executive officers have not been involved in any of the following events during the past ten years:

- 1. any bankruptcy petition filed by or against such person or any business of which such person was a general partner or executive officer either at the time of the bankruptcy or within two years prior to that time;
- 2. any conviction in a criminal proceeding or being subject to a pending criminal proceeding (excluding traffic violations and other minor offenses);
- 3. being subject to any order, judgment, or decree, not subsequently reversed, suspended or vacated, of any court of competent jurisdiction, permanently or temporarily enjoining him from or otherwise limiting his involvement in any type of business, securities or banking activities or to be associated with any person practicing in banking or securities activities;
- 4. being found by a court of competent jurisdiction in a civil action, the SEC or the Commodity Futures Trading Commission to have violated a Federal or state securities or commodities law, and the judgment has not been reversed, suspended, or vacated;
- 5. being subject of, or a party to, any Federal or state judicial or administrative order, judgment decree, or finding, not subsequently reversed, suspended or vacated, relating to an alleged violation of any Federal or state securities or commodities law or regulation, any law or regulation respecting financial institutions or insurance companies, or any law or regulation prohibiting mail or wire fraud or fraud in connection with any business entity; or
- 6. being subject of or party to any sanction or order, not subsequently reversed, suspended, or vacated, of any self-regulatory organization, any registered entity or any equivalent exchange, association, entity or organization that has disciplinary authority over its members or persons associated with a member.

Board Committees

The Board of Directors has formed an Audit Committee, which currently consists of John K. Bell, Chair, Robert Toth, and Erich Mohr, all of whom are independent (as that term is defined under the Nasdaq Marketplace Rules) and financially literate (as such qualification is interpreted by the Board of Directors in its business judgment). We are relying upon the exemption in section 6.1 of Canadian National Instrument 52-110 – Audit Committees from Parts 3 and 5 thereof.

The Board of Directors has also formed a Corporate Governance and Compensation Committee which consists of Lynda Cranston, Chair, John K. Bell, Erich Mohr, and Robert Toth. The Corporate Governance and Compensation Committee assists the Board of Directors in fulfilling its oversight responsibilities relating to (i) corporate governance practices and policies and (ii) compensation matters, including compensation of the directors and senior management of the Company and the administration of compensation plans of the Company.

Nomination of Directors

The Board of Directors assesses potential candidates to fill perceived needs on the Board of Directors for required skills, expertise, independence and other factors.

Orientation and Continuing Education

New members of the Board of Directors are provided with sufficient information to ensure that they are familiarized with the Company and the policies and mandates of the Board of Directors. Members of the Board of Directors are encouraged to communicate with management, legal counsel and, where applicable, auditors and technical consultants of the Company to keep themselves current with industry developments and applicable legal, accounting and regulatory changes.

Board Leadership Structure and Role in Risk Oversight

Mr. Bacha serves as Chairman and Chief Executive Officer. Due to the small size and early stage of the Company, we believe it is currently most effective to have the Chairman and Chief Executive Officer positions combined. Mr. John Bell serves as the Independent Lead Director.

Our Board of Directors is primarily responsible for overseeing our risk management processes. The Board of Directors receives and reviews periodic reports from management, auditors, legal counsel, and others, as considered appropriate regarding the Company's assessment of risks. The Board of Directors focuses on the most significant risks facing the Company and the Company's general risk management strategy, and also ensures that risks undertaken by the Company are consistent with the board's appetite for risk. While the Board of Directors oversees the Company's risk management, management is responsible for day-to-day risk management processes. We believe this division of responsibilities is the most effective approach for addressing the risks facing the Company and that our board leadership structure supports this approach.

Code of Ethics

We have adopted a Code of Business Conduct and Ethics that applies to our principal executive officer, principal financial officer, principal accounting officer or controller, and persons performing similar functions. The Board of Directors is committed to a high standard of corporate governance practices and, through its oversight role, encourages and promotes a culture of ethical business conduct. Our code of ethics is available on our website at delmarpharma.com.

Assessments

The Board of Directors assesses, on an ongoing basis, its overall performance and that of its committees in order to determine whether they are performing effectively. The Board of Directors also assesses, on an ongoing basis, the effectiveness and contribution of each director of the Company, having regard to the competencies and skills each director is expected to bring to the Board of Directors.

Section 16(a) Beneficial Ownership Reporting Compliance

Section 16(a) of the Exchange Act requires our directors and executive officers and persons who own more than 10% of the issued and outstanding shares of our common stock to file reports of initial ownership of common stock and other equity securities and subsequent changes in that ownership with the SEC. Officers, directors and greater than ten percent stockholders are required by SEC regulation to furnish us with copies of all Section 16(a) forms they file. To our knowledge, during the fiscal year ended June 30, 2016, all Section 16(a) filing requirements applicable to our officers, directors and greater than 10% beneficial owners were complied with.

Item 11. Executive Compensation.

The Board of Directors has formed a Corporate Governance and Compensation Committee which is undertaking a review of management compensation. The Corporate Governance and Compensation Committee will be responsible for approving management compensation on a go forward basis. The Company seeks to provide competitive compensation arrangements that attract and retain key talent necessary to achieve the business objectives of the Company.

The following table sets forth all compensation paid in respect of the Company's principal executive officers and those individuals who received compensation in excess of \$100,000 per year for the years ended June 30, 2016 and 2015.

		Salary	Option Awards	Total
Name and Principal Position	Period	(US\$)	(US\$)	(US\$)
Jeffrey Bacha CEO	Year Ended			
	June 30, 2016	180,000	-	180,000
	Year Ended			
	June 30, 2015	180,000	-	180,000
	·	,		Í
Dennis Brown Chief Scientific Officer	Year Ended			
	June 30, 2016	150,000	_	150,000
	Year Ended	,		,
	June 30, 2015	150,000	-	150,000
	•	•		,
Scott Praill, Chief Financial Officer	Year Ended			
	June 30, 2016	150,000	_	150,000
	Year Ended	,,,,,,		,
	June 30, 2015	175,000	_	175,000
	t and 50, 2015	1,5,000		1,5,000

The previous consulting agreements between DelMar (BC) and each of Mr. Bacha and Dr. Brown expired on December 31, 2012. Until July 1, 2014 we continued to compensate Mr. Bacha and Dr. Brown at the rates set forth in their respective consulting agreements (CDN \$12,000 per month and \$10,000 per month respectively) except that commencing January 1, 2014 we began paying compensation in USD rather than CDN. Commencing July 1, 2014, the Company began to compensate Mr. Bacha USD \$15,000 on a monthly basis and Dr. Brown at USD \$12,500 on a monthly basis. The Company recently entered into consulting agreements with Mr. Bacha and Dr. Brown that are retroactive to January 1, 2015. The terms of the new agreements are substantially the same as the previously expired agreements except that they reflect the current compensation noted above.

Mr. Bacha and Dr. Brown have continued to provide services to us as Chief Executive Officer and Chief Scientific Officer, respectively. Mr. Bacha devotes 100% of his business time to us and Dr. Brown devotes approximately 80% of his business time to us. The consulting agreements between DelMar (BC) and Mr. Bacha and Dr. Brown, respectively, do not specify the amount of time Mr. Bacha and Dr. Brown are required to devote to us, but did require that Mr. Bacha and Dr. Brown each provide us with the full benefit of their respective knowledge, expertise and ingenuity, and prohibit Mr. Bacha and Dr. Brown from engaging in any business, enterprise or activity contrary to or that would detract from our business.

We were party to a consulting agreement, dated February 1, 2013, with Scott Praill, our Chief Financial Officer. Pursuant to the consulting agreement, we agreed to pay Mr. Praill a fee of CDN\$10,000 per month and a one-time fee of CDN \$30,000 for services rendered to that date. The consulting agreement did not specify the amount of time Mr. Praill is required to devote to us, but did require that Mr. Praill provide us with the full benefit of his knowledge, expertise and ingenuity, and prohibited Mr. Praill from engaging in any business, enterprise or activity contrary to or that would detract from our business. The consulting agreement expired on December 31, 2013. Mr. Praill devotes 100% of his business time to us. Since the expiration of the consulting agreement, we have continued to compensate Mr. Praill under the terms of the original agreement except that commencing January 1, 2014 we began paying compensation in USD rather than CDN. Commencing July 1, 2014, the Company began to compensate Mr. Praill USD \$12,500 on a monthly basis. Mr. Praill continues to serve as our Chief Financial Officer. The Company recently entered into a consulting agreement with Mr. Praill that is retroactive to January 1, 2015. The terms of the new agreement are substantially the same as the previously expired agreement except that it reflects the current compensation noted above.

As a result of the Company establishing a Corporate Governance and Compensation Committee, the Company anticipates entering into employment agreements with Mr. Bacha, Mr. Praill, and Dr. Brown in the near future. The contemplated employment agreements will replace the existing consulting agreements.

Outstanding Equity Awards at Fiscal Year-End

The following table sets forth outstanding equity awards to our named executive officers as of June 30, 2016.

			Option awards		
			Equity incentive plan awards:		
N.	Number of securities underlying unexercised options (#)	Number of securities underlying unexercised options (#)	number of securities underlying unexercised unearned options	Option exercise price	Option expiration
Name	Exercisable	unexercisable	(#)	(US\$)	date
Jeffrey Bacha	37,500	-	-	2.00(1)	Feb 1, 2022
	87,500	-	-	4.20	Aug 15, 2023
Dennis Brown	37,500	-	-	2.00(1)	Feb 1, 2022
	87,500	-	-	4.20	Aug 15, 2023
	,				G ,
Scott Praill	12,500	-	-	2.00(1)	Feb 1, 2022
	87,500	3,646	-	4.20	Aug 15, 2023
	87,500 12,500	-	<u>.</u>	4.20 2.00 (1)	Aug 15, 2023 Feb 1, 2022

⁽¹⁾ Original exercise price was CDN \$2.00. Price was amended to USD \$2.00 on June 30, 2016. All other terms of the option grants remain unchanged.

Director Compensation

Director compensation is intended to provide an appropriate level of remuneration considering the responsibilities, time requirements and accountability of the Directors.

The following table sets forth director compensation for the fiscal year ended June 30, 2016 (excluding compensation to the Company's executive officers set forth in the summary compensation table above) paid by the Company.

Name	Fees Earned Or Paid in Cash (\$)	Stock Awards (\$)	Option Awards (\$)	Non-Equity Incentive Plan Compensation (\$)	Nonqualified Deferred Compensation Earnings (\$)	All Other Compensation (\$)	Total (\$)
		(Ψ)	(Ψ)	(#)	<u>(\$)</u>	(\$)	
William Garner (1)	61,083	-	-	-	-	-	61,083
John K. Bell	42,000	-	-	-	-	-	42,000
Robert J, Toth, Jr.	37,000	-	-	-	-	-	37,000
Lynda Cranston	39,000	-	-	-	-	-	39,000
Erich Mohr	33,000	-	-	-	-	-	33,000

(1) The Board accepted the resignation of William Garner on February 10, 2016. Upon his resignation, Mr. Garner agreed to a lock-up agreement limiting his ability to sell shares and was paid \$45,000 pursuant to the lock-up agreement.

Risk Management

The Company does not believe risks arising from its compensation policies and practices for its employees are reasonably likely to have a material adverse effect on the Company.

Item 12. Security Ownership of Certain Beneficial Owners and Management and Related Stockholder Matters.

The following table sets forth certain information, as of September 9, 2016, with respect to the beneficial ownership of the outstanding common stock by (i) any holder of more than five (5%) percent; (ii) each of the Company's executive officers and directors; and (iii) the Company's directors and executive officers as a group. Except as otherwise indicated, each of the stockholders listed below has sole voting and investment power over the shares beneficially owned.

Name of Beneficial Owner (1)	Common Stock Beneficially Owned	Percentage of Common Stock (2)
Directors and Officers:		
Jeffrey Bacha	1,057,065(3)	9.3%
Dennis Brown	1,038,251(4)	9.8%
John K. Bell	114,442(6)	1.1%
Scott Praill	162,019(7)	1.5%
Robert J. Toth, Jr.	44,175(8)	*
Lynda Cranston	33,173(9)	*
Erich Mohr	53,797(10)	*
All officers and directors as a group (7 persons)	2,502,922	20.9%
Beneficial owners of more than 5%:		
Valent Technologies LLC	537,500(11)	5.1%
Howard K. Fuguet (12)	625,000	6.1%
William Garner	616,302(5)	6.0%

^{*} Less than 1%

(1) Except as otherwise indicated, the address of each beneficial owner is c/o DelMar Pharmaceuticals, Inc., Suite 720 - 999 West Broadway, Vancouver, British Columbia, Canada V5Z 1K5.

- (2) Applicable percentage ownership is based on 10,317,193 shares of common stock outstanding as of September 9, 2016, together with securities exercisable or convertible into shares of common stock within 60 days of September 9, 2016 for each stockholder. Beneficial ownership is determined in accordance with the rules of the SEC and generally includes voting or investment power with respect to securities. Shares of common stock that are currently exercisable or exercisable within 60 days of September 3, 2015 are deemed to be beneficially owned by the person holding such securities for the purpose of computing the percentage of ownership of such person, but are not treated as outstanding for the purpose of computing the percentage ownership of any other person.
- (3) Includes 874,636 shares issuable upon exchange of Exchangeable Shares (including 165,000 shares held in trust), 125,000 shares issuable upon exercise of options, 15,000 shares issuable upon exercise of warrants, and 7,813 shares issuable upon the conversion of Series B Preferred Stock.
- (4) Includes 412,500 shares held by Valent, 125,000 shares issuable upon exercise of warrants held by Valent, 125,000 shares issuable upon exercise of options, 21,250 shares issuable upon exercise of warrants held by Dr. Brown, and 7,500 shares issuable upon the conversion of Series B Preferred Stock.
- (5) Consists of 603,846 outstanding shares, 4,167 shares issuable upon exercise of warrants, and 3,125 shares issuable upon the conversion of Series B Preferred Stock. Does not include 12,500 shares issuable upon exchange of Exchangeable Shares, which are held in trust for Dr. Garner by Jeffrey Bacha.
- (6) Includes 25,000 shares issuable upon exchange of Exchangeable Shares held by Onbelay Capital, Inc., 34,442 shares owned by Onbelay Capital, Inc., 12,500 shares issuable upon exercise of warrants held by Onbelay Capital, Inc., 30,000 shares issuable upon exercise of options, and 12,500 shares issuable upon the conversion of Series B Preferred Stock held by Onbelay Capital, Inc.
- (7) Includes 100,000 shares issuable upon exercise of options, 25,000 shares issuable upon exchange of Exchangeable Shares, 12,500 shares issuable upon exercise of warrants and 9,375 shares issuable upon the conversion of Series B Preferred Stock.
- (8) Includes 30,000 shares issuable upon exercise of options and 3,250 shares issuable upon the conversion of Series B Preferred Stock
- (9) Includes 30,000 shares issuable upon exercise of vested options and 3,125 shares issuable upon the conversion of Series B Preferred Stock.
- (10) Includes 30,000 shares issuable upon exercise of vested options and 23,438 shares issuable upon the conversion of Series B Preferred Stock.
- (11) Includes 125,000 shares issuable upon exercise of warrants. Valent is owned by Dennis Brown, the Company's Chief Scientific Officer.
- (12) The address of the shareholder is Ropes & Gray LLP, 800 Boylston Street, Boston MA, 02199-3600.

Item 13. Certain Relationships and Related Transactions, and Director Independence.

Certain Relationships and Related Transactions

On September 12, 2010, DelMar (BC) entered into a Patent Assignment Agreement (the "Assignment") with Valent Technologies LLC pursuant to which Valent assigned to DelMar (BC) its rights to patent applications and the prototype drug product related to VAL-083. In accordance with the Assignment the consideration paid by DelMar (BC) was \$250,000 to acquire the prototype drug product. In accordance with the terms of the Assignment, Valent is entitled to receive a future royalty (in the single digits) on certain revenues derived from the development and commercialization of VAL-083. In the event that DelMar (BC) terminates the agreement, DelMar (BC) may be entitled to receive royalties from Valent's subsequent development of VAL-083 depending on the development milestones DelMar (BC) has achieved prior to the termination of the Assignment. The Assignment has a term (on a country-by-country basis), of the later of ten years or until patent rights covered by the Assignment no longer exist, subject to earlier termination in the event DelMar (BC) breaches its payment obligations and fails to remedy such breach within 60 days, or if either party materially beaches any of its obligations and does not cure such breach within 30 days after receipt of notice thereof.

On January 25, 2013, the Company issued to Valent 287,500 shares of common stock, in exchange for Valent agreeing to reduce certain royalties payable to it under the Assignment.

Pursuant to a loan agreement dated February 3, 2011, between DelMar (BC) and Valent, Valent loaned DelMar \$250,000 for the purchase of the prototype drug product under the Assignment. The loan is unsecured, bears interest at 3% per year, and is payable on demand. Effective September 30, 2014, the Company entered into and closed an agreement with Valent to exchange its loan, including accrued interest to September 30, 2014, with Valent for 278,530 shares of preferred stock of the Company. The preferred stock has an annual 3% dividend.

In addition, under the terms of the Assignment, DelMar (BC) issued to Valent warrants to acquire 125,000 common shares at an exercise price of CDN \$2.00 per upon the completion of the financing transaction that closed in February 2012.

On April 30, 2012, DelMar (BC) issued 125,000 common shares in partial settlement of accounts payable in the amount of CDN \$250,000 (U.S. \$253,050) owed to Valent.

Valent, which is owned by Dr. Dennis Brown, our Chief Scientific Officer, leases facilities in California and we have access to such facilities pursuant to an informal unwritten arrangement with Valent.

Included in accounts payable at June 30, 2016 is a net aggregate amount of \$43,444 owed to the Company's officers and directors for fees and expenses. The Company pays related party payables incurred for fees and expenses under normal commercial terms.

Director Independence

John K. Bell, Robert J. Toth, Jr., Lynda Cranston and Erich Mohr are independent as that term is defined under the Nasdaq Marketplace Rules.

Item 14. Principal Accounting Fees and Services.

The following is a summary of fees for professional services rendered by PricewaterhouseCoopers LLP ("PWC"), our registered independent public accounting firm for the years ended June 30, 2016 and 2015:

	Year Ended June 30, 2016 Year Ended June 30, 2015		June 30,
Audit Fees	\$ 115,000	\$	115,000
Audit Related Fees	\$ 16,000	\$	90,000
Tax Fees	\$ -	\$	-
All other fees	\$ -	\$	-
Total Fees	\$ 131,000	\$	205,000

Audit fees. Audit fees represent fees for professional services performed by PWC for the audit of our annual financial statements and the review of our quarterly financial statements, as well as services that are normally provided in connection with statutory and regulatory filings or engagements.

Audit-related fees. Audit-related fees represent fees for assurance and related services performed by PWC that are reasonably related to the performance of the audit or review of our financial statements.

Tax Fees. PWC did not perform any tax compliance services for us during the years ended June 30, 2016 or 2015.

All other fees. PWC did not receive any other fees from us for the years ended June 30, 2016 or 2015.

PART IV

Item 15. Exhibits.

1.1	Form of Placement Agent Agreement (11)
2.1	Exchange Agreement, dated January 25, 2013, among the Company, Exchangeco, Callco, DelMar (BC) and securityholders of DelMar (BC) (1)
3.1	Articles of Incorporation of the Company (2)
3.2	Articles of Merger of the Company (3)
3.3	Certificate of Designation of Special Voting Preferred Stock of the Company (3)
3.4	Bylaws of the Company (2)
3.5	Amendment to Bylaws of the Company (4)
3.6	Certificate of Designation of Series A Preferred Stock (7)
3.7	Certificate of Amendment to Articles of Incorporation (17)
3.8	Certificate of Change (16)
3.9	Certificate of Designation of Series B Preferred Stock (15)
10.1	Form of Warrant (12)
10.2	Intercompany Funding Agreement, dated January 25, 2013, between the Company and Exchangeco (1)
10.3	Support Agreement, dated January 25, 2013, among the Company, Exchangeco and Callco (1)
10.4	Voting and Exchange Trust Agreement, dated January 25, 2013, among the Company, Callco, Exchangeco, and the Trustee (1)
10.5	Form of Subscription Agreement (1)
10.6	Form of Registration Rights Agreement (1)
10.7	Form of Investor Warrant (1)
10.8	Form of Dividend Warrant (1)
10.9†	Memorandum of Understanding and Collaboration Agreement between Guangxi Wuzhou Pharmaceutical (Group) Co. Ltd. and DelMar (BC) (1)
10.10†	Patent Assignment Agreement, dated September 12, 2010, between DelMar (BC) and Valent (5)
10.11	Amendment, dated January 21, 2013, to Patent Assignment Agreement, dated September 12, 2010, between DelMar (BC) and Valent (5)
10.12	Loan Agreement, dated February 3, 2011, between DelMar (BC) and Valent (5)
10.13	Form of Election to Exercise Warrants (6)
10.14	Form of Investor Warrant Amendment (8)
10.15	Form of Dividend Warrant Amendment (8)
10.16	Form of Exchange Agreement (9)
10.17	Consulting Agreement, effective January 1, 2015 between DelMar (BC) and Jeffrey Bacha (18)
10.18	Consulting Agreement, effective January 1, 2015 between DelMar (BC) and Dennis Brown (18)
10.19	Consulting Agreement, effective January 1, 2015 between DelMar (BC) and Scott Praill (18)
10.20	Form of Subscription Agreement (United States) (12)
10.21	Form of Subscription Agreement (Canada) (12)
10.22	Form of Placement Agent Warrant Amendment (14)
10.23	Form of Securities Purchase Agreement (15)
10.24	Form of Royalty Agreement (15)
10.25	Form of Placement Agent Warrant (15)
14.1	Code of Ethics *
16	Letter from John Kinross-Kennedy (1)
21	Subsidiaries (10)
31.1	Certification of principal executive officer pursuant to Section 302 of the Sarbanes-Oxley Act of 2002 *
31.2	Certification of principal financial officer pursuant to Section 302 of the Sarbanes-Oxley Act of 2002 *
32.1	Certification of principal executive officer pursuant to Section 906 of the Sarbanes-Oxley Act of 2002 *
32.2	Certification of principal financial officer pursuant to Section 906 of the Sarbanes-Oxley Act of 2002 *
99.1	Audit Committee Charter (13)
EX-101.INS	XBRL Instance Document *
EX-101.SCH	XBRL Taxonomy Extension Schema Document *
EX-101.CAL	XBRL Taxonomy Extension Calculation Linkbase *
EX-101.DEF	XBRL Taxonomy Extension Definition Linkbase *
EX-101.LAB	XBRL Taxonomy Extension Labels Linkbase *
EX-101.PRE	XBRL Taxonomy Extension Presentation Linkbase *

^{*} Filed herewith

- (1) Filed as exhibit to 8-K filed on January 31, 2013 and incorporated herein by reference.
- (2) Filed as an exhibit to S-1 filed August 17, 2010 and incorporated herein by reference.
- (3) Filed as an exhibit to 8-K filed January 23, 2013 and incorporated herein by reference.
- (4) Filed as an exhibit to 8-K filed February 14, 2013 and incorporated herein by reference.
- (5) Filed as exhibit to 8-K/A filed on March 14, 2013 and incorporated herein by reference.
- (6) Filed as an exhibit to 8-K filed June 9, 2014 and incorporated herein by reference.
- (7) Filed as an exhibit to 8-K filed October 3, 2014 and incorporated herein by reference.
- (8) Filed as an exhibit to 8-K filed November 6, 2014 and incorporated herein by reference.
- (9) Filed as an exhibit to 8-K filed January 7, 2015 and incorporated herein.
- (10) Filed as an exhibit to S-1 (Registration No. 333-189337) filed June 14, 2013 and incorporated herein by reference.
- (11) Filed as an exhibit to S-1/A (Registration No. 333-203357) filed July 15, 2015 and incorporated herein by reference.
- (12) Filed as an exhibit to S-1/A (Registration No. 333-203357) filed July 9, 2015 and incorporated herein by reference.
- (13) Filed as an exhibit 10-K filed on September 3, 2015 and incorporated herein by reference.
- (14) Filed as an exhibit to 8-K filed December 31, 2015 and incorporated herein by reference.
- (15) Filed as an exhibit to 8-K filed May 5, 2016 and incorporated herein by reference.
- (16) Filed as an exhibit to 8-K filed May 20, 2016 and incorporated herein by reference.
- (17) Filed as an exhibit to 8-K filed January 7, 2013 and incorporated herein by reference.
- (18) Filed as exhibit to S-1 (Registration No. 333-203357) filed April 10, 2015 and incorporated herein by reference).

SIGNATURES

Pursuant to the requirements of Section 13 or 15(d) of the Securities Exchange Act of 1934, the registrant has duly caused this report to be signed on its behalf by the undersigned, thereunto duly authorized.

DELMAR PHARMACEUTICALS, INC.

Dated: September 12, 2016 By: /s/ Jeffrey Bacha

Name: Jeffrey Bacha

Title: Chief Executive Officer (principal executive officer)

Dated: September 12, 2016 By: /s/ Scott Praill

Name: Scott Praill

Title: Chief Financial Officer

(principal financial and accounting officer)

Pursuant to the requirements of the Securities Exchange Act of 1934, this report has been signed below by the following persons on behalf of the registrant and in the capacities and on the dates indicated.

SIGNATURE	TITLE	DATE
/s/ Jeffrey Bacha Jeffrey Bacha	Chief Executive Officer, Director (principal executive officer)	September 12, 2016
/s/ Scott Praill Scott Praill	Chief Financial Officer (principal financial and accounting officer)	September 12, 2016
/s/ Dennis Brown Dennis Brown	Director	September 12, 2016
/s/ John K. Bell John K. Bell	Director	September 12, 2016
/s/ Robert J. Toth, Jr. Robert J. Toth	Director	September 12, 2016
/s/ Lynda Cranston Lynda Cranston	Director	September 12, 2016
/s/ Erich Mohr Erich Mohr	Director	September 12, 2016
	79	

DELMAR PHARMACEUTICALS, INC.

CODE OF ETHICS AND BUSINESS CONDUCT

A goal of DelMar Pharmaceuticals, Inc. (the "Company") is to promote professional and ethical conduct with respect to its business practices worldwide. This code provides ethical standards to which all of our executive officers, including our principal executive, financial and accounting officers, our directors, our financial managers and all employees are expected to adhere and promote regarding individual and peer responsibilities, and responsibilities to other employees, the Company, the public and other stakeholders.

Any waiver of the Code may only be implemented by the Board of Directors and a notice of such must be sent to the shareholders and security regulators.

1. TREAT IN AN ETHICAL MANNER THOSE TO WHOM WE HAVE AN OBLIGATION

We are committed to honesty, just management, fairness, the provision of a safe and healthy environment free from the fear of retribution, and respecting the dignity due everyone.

For the communities in which we live and work we are committed to observe sound environmental business practices and to act as concerned and responsible neighbors, reflecting all aspects of good citizenship.

For our shareholders we are committed to pursuing sound growth and earnings objectives and to exercising prudence in the use of our assets and resources.

For our suppliers and partners we are committed to fair competition and the sense of responsibility required of a good customer and teammate.

2. PROMOTE A POSITIVE WORK ENVIRONMENT

All employees want and deserve a workplace where they feel respected, satisfied, and appreciated. We respect cultural diversity and will not tolerate harassment, bullying or discrimination of any kind -- especially involving race, color, religion, gender, age, national origin, disability, and veteran or marital status.

Providing an environment that supports honesty, integrity, respect, trust, responsibility, and citizenship permits us the opportunity to achieve excellence in our workplace. While everyone who works for the Company must contribute to the creation and maintenance of such an environment, our executives and management personnel assume special responsibility for fostering a work environment that is free from the fear of retribution and will bring out the best in all of us. Supervisors must be careful in words and conduct to avoid placing, or seeming to place, pressure on subordinates that could cause them to deviate from acceptable ethical behavior.

All employees must report if they know about or have reasonable grounds to suspect any unethical, dishonest or corrupt conduct.

3. PROTECT YOURSELF, YOUR FELLOW EMPLOYEES, AND THE WORLD WE LIVE IN

We are committed to providing a drug-free, safe and healthy work environment, and to observing environmentally sound business practices. We will strive, at a minimum, to do no harm and where possible, to make the communities in which we work a better place to live. Each of us is responsible for compliance with environmental, health and safety laws and regulations.

4. KEEP ACCURATE AND COMPLETE RECORDS

We must maintain accurate and complete Company records. Transactions between the Company and outside individuals and organizations must be promptly and accurately entered in our books in accordance with generally accepted accounting practices and principles. No one should rationalize or even consider misrepresenting facts or falsifying records. It will not be tolerated and will result in disciplinary action.

5. OBEY THE LAW

We will conduct our business in accordance with all applicable laws and regulations. Compliance with the law does not comprise our entire ethical responsibility. Rather, it is a minimum, absolutely essential condition for performance of our duties. In conducting business, we shall:

5a. STRICTLY ADHERE TO ALL COMPETITION LAWS

Officer, directors and employees must strictly adhere to all antitrust and related competition and antimonopoly laws. Such laws exist in the United States, Canada and other countries where the Company may conduct business. These laws prohibit practices in restraint of trade such as price fixing and boycotting suppliers or customers. They also bar pricing intended to run a competitor out of business; disparaging, misrepresenting, or harassing a competitor; stealing trade secrets; bribery; and kickbacks.

5b. STRICTLY COMPLY WITH ALL SECURITIES LAWS

We must always be alert to and comply with the securities laws and regulations of the United States, Canada, and other countries where the Company may conduct its business.

5c. DO NOT ENGAGE IN SPECULATIVE OR INSIDER TRADING

United States law and Company policy prohibits officers, directors and employees, directly or indirectly through their families or others, from purchasing or selling company stock while in the possession of material, non-public information concerning the Company. This same prohibition applies to trading in the stock of other publicly held companies on the basis of material, non-public information. To avoid even the appearance of impropriety, Company policy also prohibits officers, directors and employees from trading options on the open market in Company stock under any circumstances.

Material, non-public information is any information that could reasonably be expected to affect the price of a stock. If an officer, director or employee is considering buying or selling a stock because of inside information they possess, they should assume that such information is material. It is also important for the officer, director or employee to keep in mind that if any trade they make becomes the subject of an investigation by the government, the trade will be viewed after-the-fact with the benefit of hindsight. Consequently, officers, directors and employees should always carefully consider how their trades would look from this perspective.

Two simple rules can offer some protection in this area: (1) Do not use non-public information for personal gain. (2) Do not pass along such information to someone else who has no need to know.

This guidance also applies to the securities of other companies for which you receive information in the course of your employment.

5d. BE TIMELY AND ACCURATE IN ALL PUBLIC REPORTS

We must be fair and accurate in all reports filed with the United States Securities and Exchange Commission. Our officers, directors and management are responsible for ensuring that all reports are filed in a timely manner and that they fairly present the financial condition and operating results of the Company.

Securities laws are vigorously enforced. Violations may result in severe penalties including significant fines against the Company. There may also be sanctions against individual employees including substantial fines and prison sentences.

The Chief Executive Officer and Chief Financial Officer will certify to the accuracy of reports filed with the SEC in accordance with the Sarbanes-Oxley Act of 2002. Officers and Directors who knowingly or willingly make false certifications may be subject to criminal penalties or sanctions including fines and imprisonment.

6. AVOID CONFLICTS OF INTEREST

Our officers, directors and employees have an obligation to give their complete loyalty to the best interests of the Company. They should avoid any action that may involve, or may appear to involve, a conflict of interest with the company. Officers, directors and employees should not have any financial or other business relationships with suppliers, customers or competitors that might impair, or even appear to impair, the independence of any judgment they may need to make on behalf of the Company.

EXAMPLES OF "CONFLICT OF INTEREST" THAT COULD ARISE:

- Employment by a competitor, or potential competitor, regardless of the nature of the employment, while employed by us.
- Acceptance of gifts, payment, or services from those seeking to do business with us.
- Placement of business with a firm owned or controlled by an officer, director or employee or his/her family.
- Ownership of, or substantial interest in, a company that is a competitor, client or supplier.
- Acting as a consultant to one of our customers, clients or suppliers.
- Seeking the services or advice of an accountant or attorney who has provided services to us.

Officers, directors and employees are under a continuing obligation to disclose any situation that presents the possibility of a conflict or disparity of interest between the officer, director or employee and the Company. Disclosure of any potential conflict is the key to remaining in full compliance with this policy.

7. COMPETE ETHICALLY AND FAIRLY FOR BUSINESS OPPORTUNITIES

We must comply with the laws and regulations that pertain to the acquisition of goods and services. We will compete fairly and ethically for all business opportunities. In circumstances where there is reason to believe that the release or receipt of non-public information is unauthorized, do not attempt to obtain and do not accept such information from any source.

If you are involved in Company transactions, you must be certain that all statements, communications, and representations are accurate and truthful.

8. AVOID ILLEGAL AND QUESTIONABLE GIFTS OR FAVORS

The sale and marketing of our products and services should always be free from even the perception that favorable treatment was sought, received, or given in exchange for the furnishing or receipt of business courtesies. Our officers, directors and employees will neither give nor accept business courtesies that constitute, or could be reasonably perceived as constituting, unfair business inducements or that would violate law, regulation or policies of the Company, or could cause embarrassment to or reflect negatively on the Company's reputation.

9. MAINTAIN THE INTEGRITY OF CONSULTANTS, AGENTS, AND REPRESENTATIVES

Business integrity is a key standard for the selection and retention of those who represent us. Agents, representatives and consultants must certify their willingness to comply with the Company's policies and procedures and must never be retained to circumvent our values and principles. Paying bribes or kickbacks, engaging in industrial espionage, obtaining the proprietary data of a third party without authority, or gaining inside information or influence are just a few examples of what could give us an unfair competitive advantage and could result in violations of law.

10. PROTECT PROPRIETARY INFORMATION

Proprietary Company information may not be disclosed to anyone without proper authorization. Keep proprietary documents protected and secure. In the course of normal business activities, suppliers, customers and competitors may sometimes divulge to you information that is proprietary to their business. Respect these confidences.

11. OBTAIN AND USE COMPANY ASSETS WISELY

Personal use of Company property must always be in accordance with corporate policy. Proper use of Company property, information resources, material, facilities and equipment is your responsibility. Use and maintain these assets with the utmost care and respect, guarding against waste and abuse, and never borrow or remove Company property without management's permission.

12. FOLLOW THE LAW AND USE COMMON SENSE IN POLITICAL CONTRIBUTIONS AND ACTIVITIES

We encourage our employees to become involved in civic affairs and to participate in the political process. Employees must understand, however, that their involvement and participation must be on an individual basis, on their own time and at their own expense. United States law prohibits corporations from donating corporate funds, goods, or services, directly or indirectly, to candidates for governmental offices either in the United States or Canada -- this includes employees' work time. Local and state/provincial laws also govern political contributions and activities as they apply to their respective jurisdictions.

13. ENFORCEMENT OF THE COMPANY'S CODE OF ETHICS

The Company's Audit Committee shall be empowered to enforce the Company's Code of Ethics. The Audit Committee will report to the Board of Directors at least once each year regarding the general effectiveness of the Company's Code of Ethics, the Company's controls and reporting procedures and the Company's business conduct.

The Company shall consistently enforce its Code of Ethics through appropriate means of discipline. Violations of the Code shall be promptly reported to the Audit Committee. Pursuant to procedures adopted by it, the Audit Committee shall determine whether violations of the Code have occurred and, if so, shall determine the disciplinary measures to be taken against any employee or agent of the Company who has so violated the Code.

Any information you may have concerning any violation of this Code of Ethics should be brought to the attention of the Audit Committee. If you provide information to the Audit Committee, it will be treated in confidence. Communications to the Audit Committee should be sent to the attention of one of the Audit Committee Representatives. The Audit Committee Representatives shall be the chairman of the audit committee and one other member of the audit committee who is designated for that purpose by the audit committee. The names and contact information for initial Audit Committee Representatives is set forth on Exhibit A. A copy of this Code of Ethics will be maintained on our website at www.delmarpharma.com. The Code of Ethics on our website will include the names of and contact information for the Audit Committee Representatives.

The disciplinary measures, which may be invoked at the discretion of the Audit Committee, include, but are not limited to, counseling, oral or written reprimands, warnings, probation or suspension without pay, demotions, reductions in salary, termination of employment and restitution.

Persons subject to disciplinary measures shall include, in addition to the violator, others involved in the wrongdoing such as (i) persons who fail to use reasonable care to detect a violation, (ii) persons who if requested to divulge information withhold material information regarding a violation, and (iii) supervisors who approve or condone the violations or attempt to retaliate against employees or agents for reporting violations or violators.

Approved by the Board of Directors

January 21, 2016

CERTIFICATION OF CHIEF EXECUTIVE OFFICER PURSUANT TO SECTION 302 OF THE SARBANES-OXLEY ACT OF 2002

- I, Jeffrey Bacha, certify that:
- 1. I have reviewed this Annual Report on Form 10-K of DelMar Pharmaceuticals, Inc.;
- 2. Based on my knowledge, this report does not contain any untrue statement of a material fact or omit to state a material fact necessary to make the statements made, in light of the circumstances under which such statements were made, not misleading with respect to the period covered by this report;
- 3. Based on my knowledge, the financial statements, and other financial information included in this report, fairly present in all material respects the financial condition, results of operations and cash flows of the registrant as of, and for, the periods presented in this report;
- 4. The registrant's other certifying officer(s) and I are responsible for establishing and maintaining disclosure controls and procedures (as defined in Exchange Act Rules 13a-15(e) and 15d-15(e)) and internal control over financial reporting (as defined in Exchange Act Rules 13a-15(f) and 15d-15(f)) for the registrant and have:
 - a) designed such disclosure controls and procedures, or caused such disclosure controls and procedures to be designed under our supervision, to ensure that material information relating to the registrant, including its consolidated subsidiaries, is made known to us by others within those entities, particularly during the period in which this report is being prepared;
 - b) designed such internal control over financial reporting, or caused such internal control over financial reporting to be designed under our supervision, to provide reasonable assurance regarding the reliability of financial reporting and the preparation of financial statements for external purposes in accordance with generally accepted accounting principles;
 - c) evaluated the effectiveness of the registrant's disclosure controls and procedures and presented in this report our conclusions about the effectiveness of the disclosure controls and procedures, as of the end of the period covered by this report based on such evaluation; and
 - d) disclosed in this report any change in the registrant's internal control over financial reporting that occurred during the registrant's most recent fiscal quarter (the registrant's fourth fiscal quarter in the case of an annual report) that has materially affected, or is reasonably likely to materially affect, the registrant's internal control over financial reporting; and
- 5. The registrant's other certifying officer(s) and I have disclosed, based on our most recent evaluation of internal control over financial reporting, to the registrant's auditors and the audit committee of the registrant's board of directors (or persons performing the equivalent functions):
 - a) all significant deficiencies and material weaknesses in the design or operation of internal control over financial reporting which are reasonably likely to adversely affect the registrant's ability to record, process, summarize and report financial information; and
 - b) any fraud, whether or not material, that involves management or other employees who have a significant role in the registrant's internal control over financial reporting.

Dated: September 12, 2016 By: /s/ Jeffrey Bacha

Jeffrey Bacha

Chief Executive Officer

CERTIFICATION OF CHIEF FINANCIAL OFFICER PURSUANT TO SECTION 302 OF THE SARBANES-OXLEY ACT OF 2002

- I, Scott Praill, certify that:
- 1. I have reviewed this Annual Report on Form 10-K of DelMar Pharmaceuticals, Inc.;
- 2. Based on my knowledge, this report does not contain any untrue statement of a material fact or omit to state a material fact necessary to make the statements made, in light of the circumstances under which such statements were made, not misleading with respect to the period covered by this report;
- 3. Based on my knowledge, the financial statements, and other financial information included in this report, fairly present in all material respects the financial condition, results of operations and cash flows of the registrant as of, and for, the periods presented in this report;
- 4. The registrant's other certifying officer(s) and I are responsible for establishing and maintaining disclosure controls and procedures (as defined in Exchange Act Rules 13a-15(e) and 15d-15(e)) and internal control over financial reporting (as defined in Exchange Act Rules 13a-15(f) and 15d-15(f)) for the registrant and have:
 - a) designed such disclosure controls and procedures, or caused such disclosure controls and procedures to be designed under our supervision, to ensure that material information relating to the registrant, including its consolidated subsidiaries, is made known to us by others within those entities, particularly during the period in which this report is being prepared;
 - b) designed such internal control over financial reporting, or caused such internal control over financial reporting to be designed under our supervision, to provide reasonable assurance regarding the reliability of financial reporting and the preparation of financial statements for external purposes in accordance with generally accepted accounting principles;
 - c) evaluated the effectiveness of the registrant's disclosure controls and procedures and presented in this report our conclusions about the effectiveness of the disclosure controls and procedures, as of the end of the period covered by this report based on such evaluation; and
 - d) disclosed in this report any change in the registrant's internal control over financial reporting that occurred during the registrant's most recent fiscal quarter (the registrant's fourth fiscal quarter in the case of an annual report) that has materially affected, or is reasonably likely to materially affect, the registrant's internal control over financial reporting; and
- 5. The registrant's other certifying officer(s) and I have disclosed, based on our most recent evaluation of internal control over financial reporting, to the registrant's auditors and the audit committee of the registrant's board of directors (or persons performing the equivalent functions):
 - a) all significant deficiencies and material weaknesses in the design or operation of internal control over financial reporting which are reasonably likely to adversely affect the registrant's ability to record, process, summarize and report financial information; and
 - b) any fraud, whether or not material, that involves management or other employees who have a significant role in the registrant's internal control over financial reporting.

Dated: September 12, 2016 By: /s/ Scott Praill

Scott Praill

Chief Financial Officer

CERTIFICATION OF CHIEF EXECUTIVE OFFICER PURSUANT TO 18 U.S.C. SECTION 1350 AS ADOPTED PURSUANT TO SECTION 906 OF THE SARBANES-OXLEY ACT OF 2002

In connection with the Annual Report of DelMar Pharmaceuticals, Inc. (the "Company") on Form 10-K for the fiscal year ended June 30, 2016 as filed with the Securities and Exchange Commission on the date hereof (the "Report"), I, Jeffrey Bacha, Chief Executive Officer of the Company, certify, pursuant to 18 U.S.C. section 1350, as adopted pursuant to Section 906 of the Sarbanes-Oxley Act of 2002, that:

- (1) The Report fully complies with the requirements of section 13(a) or 15(d) of the Securities Exchange Act of 1934; and
- (2) The information contained in the Report fairly presents, in all material respects, the financial condition and results of operations of the Company.

Date: September 12, 2016 By: /s/ Jeffrey Bacha

Jeffrey Bacha Chief Executive Officer

CERTIFICATION OF CHIEF FINANCIAL OFFICER PURSUANT TO 18 U.S.C. SECTION 1350 AS ADOPTED PURSUANT TO SECTION 906 OF THE SARBANES-OXLEY ACT OF 2002

In connection with the Annual Report of DelMar Pharmaceuticals, Inc. (the "Company") on Form 10-K for the fiscal ended June 30, 2016 as filed with the Securities and Exchange Commission on the date hereof (the "Report"), I, Scott Praill, Chief Financial Officer of the Company, certify, pursuant to 18 U.S.C. section 1350, as adopted pursuant to Section 906 of the Sarbanes-Oxley Act of 2002, that:

- (1) The Report fully complies with the requirements of section 13(a) or 15(d) of the Securities Exchange Act of 1934; and
- (2) The information contained in the Report fairly presents, in all material respects, the financial condition and results of operations of the Company.

Date: September 12, 2016 By: /s/ Scott Praill

Scott Praill

Chief Financial Officer